FoodEmpire

ANNUAL REPORT **2023**

Global Edition V



FoodEmpire News

- Record revenue of US\$425.7 million for FY2023
- Record operating profit of US\$70.9 million for FY2023
- Proposed record dividend of 10.0 Singapore cents per ordinary share for FY2023
- Awarded "Forbes Asia's Best Under A Billion" company



Food Empire

FEH:SP Singapore (SGD)

STI 3,201.54	NIKKEI* 33,169.05	
DOW JONES 37,683.01 +216.90 +0.58%	DAX 16,716.47	10/100100

Asia markets mixed ahead of the long holiday weekend.

TABLE OF CONTENTS

AT A GLANCE



Page 1 **About Food Empire**




Page 3

New Products



Page 4

Global Presence



Page 6
Financial Highlights



Page 7

Operations and

Financial Review



Page 9 **Awards**



Page 10

Board of Directors



Page 12 **Executive Chairman's Message**



Page 14

Group CEO's Message



Page 16

Market Activities



Page 18

Social Activities



Page 20

Sustainability Report

Summary

FINANCIAL STATEMENT REPORT

Page 21

Corporate Governance Report Page 45

Financial Contents

Page 138

Shareholders' Information

Page 140

Notice of AGM
Proxy Form
Corporate Information

UNDERSTAND HOW FOOD EMPIRE IS RESHAPING BUSINESS



Download a copy of the **Annual Report 2023** now! or visit: foodempire.listedcompany.com/ar.html

MISSION STATEMENT

We aim to be a leading global food and beverage company providing quality products and services. We will achieve this goal as we have the people, the passion and the enterprising spirit to make a difference.

ABOUT FOOD EMPIRE





SGX Mainboard-listed Food Empire Holdings Limited ("Food Empire") is a multinational food and beverage manufacturing and distribution group headquartered in Singapore. With a portfolio spanning instant beverages, snack food, and a growing presence in food ingredients, Food Empire's products are sold in over 60 countries across North Asia, Eastern Europe, South-East Asia, South Asia, Central Asia, Middle East, and North America. Supported by 8 manufacturing facilities in 5 countries and 23 offices worldwide, Food Empire is poised for even greater success.

Food Empire offers an enticing range of branded beverages and snacks, including classic and flavoured coffee mixes and cappuccinos, chocolate drinks, fruit-flavoured tea, bubble tea, instant cereal blends, and crispy potato snacks. Its food ingredients business features the finest freezedried and spray-dried instant coffee, as well as nondairy creamer.

Food Empire owns a family of proprietary brands including MacCoffee, CaféPHÓ, Petrovskaya Sloboda, Klassno, Hillway, and Kracks. MacCoffee the Group's flagship brand - has been consistently ranked as the leading 3-in-1 instant coffee brand in the Group's core markets. The Group employs innovative brand-building activities, localised to match the flavour of the local markets in which its products are sold.

Since its public listing in 2000, Food Empire has won numerous accolades and awards, including being recognised as one of the "Most Valuable Singapore Brands" by IE Singapore (now known as Enterprise Singapore), while MacCoffee has been ranked as one of "The Strongest Singapore Brands". Forbes Magazine has thrice named Food Empire as one of the "Best Under A Billion" companies in Asia and the company has also been awarded as one of Asia's "Top Brands" by Influential Brands.

Food Empire is dedicated to sustainability, as evidenced by the receipt of the Sustainability Award at the Securities Investors Association (Singapore) 20th Investors' Choice Award – and it also emerged as the winner of The Enterprise Award at the Singapore Business Awards 2020/2021.

For more information, please refer to: www.foodempire.com

Exclusive

For Iced Coffee Lovers

NOTHING COMPARES TO THE

TASTE OF VIETNAM

CAFÉPHỐ NHÀ LÀM


Perfected by the finest roasted coffee beans and high-quality ingredients, CaféPhố Nhà Làm gives you more than a delicious, rich, homemade taste of milk coffee – the feelings of love and warmth of family that you might have missed in the hustle and bustle of modern life.



NEW PRODUCTS (555)

2023





Klassno White Creamy Coffee

Elevate your morning with the extraordinary flavour of Klassno White – a harmonious blend of rich creaminess and aromatic coffee that promises to elevate your coffee ritual to unparalleled heights. Experience the pinnacle of indulgence with Klassno White today.



▲ Klassno Coffee Mix 2-in-1 Coffee & Creamer (Sugar Free)

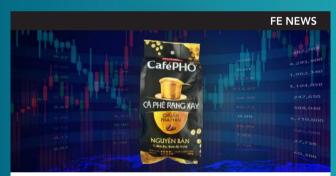
Crafted for the health-conscious individuals, this product combines the robust flavour of coffee with a rich and creamy non-sugar creamer. Ideal for those who want to savour the delightful taste of coffee without compromising their commitment to a sugar-free lifestyle.





▲ Klassno Brown Sugar Coffee

Introducing our latest sensation – a delightful treat that combines the bold taste of instant coffee with the distinct flavour of brown sugar, creating a luscious and satisfying drink. Each sip is a journey, a moment of pure bliss that invigorates your spirit and rejuvenates your soul.



▲ CaféPHỐ Roasted & Ground Coffee (Classic)

Introducing a freshly filtered version, crafted through crystallisation using exceptional roasted coffee beans and high-quality ingredients. It offers more than just a cup of original filtered coffee; presents a mild taste, characteristic aroma, best enjoyed in both iced black coffee or iced milk, with an addition of milk and sugar according to your preference.

◀ CaféPHỐ Gold

The unique formula of CaféPHŐ Gold incorporates roasted and ground coffee to enhance its rich flavour profile. Enriched with roasted and ground coffee, this premium instant coffee offers a smoother and more delicious experience, resulting in a richer overall flavour.

GLOBAL PRESENCE









FINANCIAL HIGHLIGHTS (\$)



	2023	2022*	2021	2020
(US\$'000)				
Revenue	425,715	398,362	320,074	272,971
EBITDA	86,852	83,373	38,321	41,344
Profit before taxation	72,499	70,706*	26,314	32,235
Profit after taxation	56,464	60,068*	19,340	26,454
Profit before taxation (normalised)	72,499	55,706	26,314	32,235
Profit after taxation (normalised)	56,464	45,068	19,340	26,454
* Includes a one-off gain from th million in 2022	e disposal d	of non-core	asset of USS	515.0

FINANCIAL INDICATORS

Debt to Equity Ratio	14.0%	16.2%	23.5%	26.8%
Working Capital Ratio	3.4	3.4	2.4	2.9
Quick Ratio	2.4	2.4	1.4	2.0
EBITDA Margin	20.4%	20.9%	12.0%	15.1%
Diluted EPS (USD cents)	10.59	11.26	3.60	4.98
NAV per share (USD cents)	56.20	51.84	42.39	40.63

REVENUE BY GEOGRAPHICAL REGIONS (US\$'000)

Russia	143,260	148,384	114,915	99,555
Ukraine, Kazakhstan and CIS markets	110,737	91,480	71,161	67,833
South-East Asia	101,634	92,718	96,779	81,013
South Asia	49,128	39,600	17,393	7,224
Others	20,956	26,180	19,826	17,346
	425,715	398,362	320,074	272,971

REVENUE BY PRODUCT GROUP (US\$'000)

Beverages	324,366	299,315	259,861	231,509
Non-Beverages	30,055	35,923	26,632	20,094
Ingredients	71,294	63,124	33,581	21,368
	425,715	398,362	320,074	272,971









OPERATIONS AND FINANCIAL REVIEW

The Group reported record revenue of US\$425.7 million in FY2023 as compared to US\$398.4 million in FY2022. This was mainly due to higher volumes and/or higher average selling price in all of the Group's core markets.

In the Group's Russia segment, revenue decreased by 3.5% from US\$148.4 million in FY2022 to US\$143.3 million in FY2023. This reduction was mainly due to the depreciation of the Russian Ruble against the US dollar. The average exchange rate was 85.4 Ruble per US dollar in FY2023 as compared to 65.8 Ruble per US dollar in FY2022. The revenue recorded in local currency terms increased by 25.2% mainly due to the combination of higher volume and higher pricing.

The Group's Ukraine, Kazakhstan and CIS segments saw an increase in revenue of 21.1% to US\$110.7 million for FY2023, compared with US\$91.5 million in FY2022. The increase was also driven by higher volume and higher pricing in the Group's CIS and Kazakhstan markets.

For the Group's South-East Asia segment, revenue increased by 9.6% from US\$92.7 million in FY2022 to US\$101.6 million in FY2023 mainly due to higher sales volumes in the Group's Vietnam market. Notably, the Group has completed its non-dairy creamer expansion in Malaysia and is expected to begin commercial production in 2024.

The revenue of the Group's South Asia segment increased by 24.1% to US\$49.1 million in FY2023 from US\$39.6 million in FY2022. The Group's freeze-dried coffee plant in India mainly contributed to this

increase. Both the freeze-dried and spraydried coffee plants continue to operate at full production capacity.

Revenue in the Group's Other segment decreased by 20.0% from US\$26.2 million in FY2022 to US\$21.0 million in FY2023 mainly due to the divestment of its European noncore frozen food business in FY2022.

The selling and marketing expenses in FY2023 increased by 10.2%, from US\$28.7 million in FY2022 to US\$31.6 million. The increase was mainly driven by higher advertising and promotional expenses. The general and administrative expenses increased to US\$38.9 million in FY2023, compared to US\$37.5 million. The increase was mainly due to higher manpower cost.

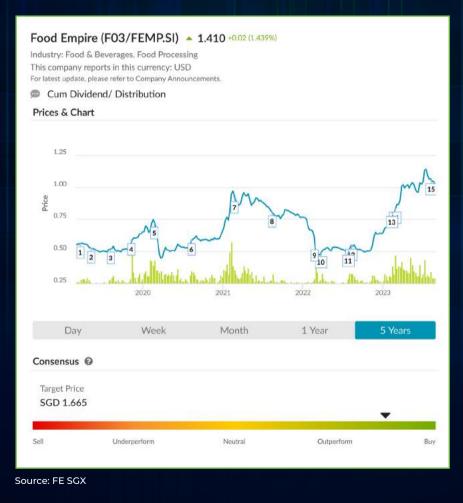
Excluding the one-off gain of US\$15.0 million recorded in FY2022 from the disposal of a non-core asset, the Group's normalised net profit after tax increased from US\$45.1 million in FY2022 to US\$56.5 million in FY2023. The increase was mainly driven by higher revenue and better operating margin.



As at 31 December 2023, the Group's trade receivable increased by US\$6.7 million to US\$38.2 million. This was mainly due to the higher sales recorded by the Group.

The Group generated a cash flow of US\$50.6 million from operating activities in FY2023, bringing its cash and cash equivalents to US\$131.3 million as at 31 December 2023.

The Group's net asset as at 31 December 2023 was US\$294.5 million compared to US\$275.6 million as at 31 December 2022. The net asset value per ordinary share (excluding non-controlling interests) as at 31 December 2023 was 56.20 US cents, as compared to 51.84 US cents as at 31 December 2022.



Add more topics to your feed:



Analyst Coverage +





Emerging Markets +





On 2 October 2023, Food Empire emerged triumphant with a remarkable haul of accolades, including Gold, Silver, Bronze, and Honours awards in the "Beverage & Food Manufacturer" category. With the theme 'Expanding Our Position - Gateway to Future Growth & Diversification', Food Empire garnered significant recognition on the global stage at the 2023 International Annual Report Competition (ARC) Awards.









Food Empire Awarded "Best Under A Billion" by Forbes Asia

For the third time, Food Empire was honoured to receive the 'Asia's Best Under A Billion' award from Forbes Asia during the forum and awards dinner in November 2023. Food Empire's Group CEO, Mr Sudeep Nair, received the award which celebrates and honours the success of companies featured on Forbes Asia's Best Under A Billion list. The award spotlights top-performing small and midsized listed companies in the Asia-Pacific region with annual sales under US\$1 billion.



MacCoffee Awarded "Leader Among 3-in-1 Coffee in Uzbekistan in 2022"

In May 2023, MacCoffee was awarded the special nomination "Leader Among 3-in-1 Coffee in Uzbekistan", at the prestigious Brand of the Year 2022 Award, during the V International Business Forum "MAKON Marketing Forum 2023". This award recognises the brand's excellence, market leadership, and outstanding contribution to the 3-in-1 coffee industry, and it signifies that the brand's 3-in-1 coffee product has been widely recognised and appreciated by consumers and industry experts, positioning it as a leader in the market. This award serves as a reminder of our commitment to delivering the highest quality 3-in-1 coffee to satisfy your taste buds and provide you with moments of pure indulgence.





BOARD OF DIRECTORS





















Mr Tan has been providing leadership to the Board of Directors since April 2000. Mr Tan is the founder of the Group and has been instrumental in guiding the Group's business, including taking the company public in 2000. As Executive Chairman, Mr Tan is responsible for the achievement of the Group's long-term goals. His role includes providing strategic leadership and exploring business opportunities for the Group. A passionate believer in the power of brands, Mr Tan is actively involved in the marketing and branding activities across the Group.

Mr Tan has been active in the local grassroots community since 1990. He received the Service to Education Award in 2014 and 2020 from the Ministry of Education and was awarded the Public Service Medal in 2014 for his significant contributions to the society and the field of business. He holds a Bachelor of Accountancy from the National University of Singapore. In 2018, he received the NUS Business School Eminent Business Alumni Award (Senior Alumni Category) for excelling in Singapore and beyond, as well as making contributions to serve the community. Mr Tan also served as Chairman of the School Advisory Committee of Woodgrove Secondary School from 2010 to 2020 and was awarded by Influential Brands in 2019 as Asia's Top Founder Chairman of the Year.

Mr Sudeep Nair Group Chief Executive Officer and Executive Director

Mr Nair has been serving the Board as an Executive Director since July 2005. Mr Nair has been with the Group since 1993.

Prior to his appointment to the Board, he was primarily responsible for the launch and establishment of the Group's brands and businesses in Eastern Europe and CIS countries from 1994 to 2005.

In October 2012, Mr Nair was appointed as the Group CEO in addition to his continuing role as Executive Director. Since 2012, he is also responsible for the Group's diversification and growth strategy including overall oversight of its day-to-day operations. His role includes geographical expansion of business, as well as identifying new businesses and M&A opportunities for the Group. Mr Nair has over 30 years of experience in building and managing the Group's business.

8 Mdm Tan Guek Ming Non-Executive Director

Mdm Tan was appointed to the Board as a Non-Executive Director in April 2000. Mdm Tan brings both financial and business expertise to the Board, having held both executive and non-executive directorships in listed companies with interests in property, hospitality and the food and beverage sectors. She holds a Bachelor of Accountancy Degree (Second Class Honours) from the National University of Singapore and has numerous years of leadership experience in the fields of accounting and auditing.





Mr Koh joined the Board as a Non-Executive Director in March 2007. Mr Koh has a distinguished career in business and is the Managing Director of Universal Integrated Corporation Consumer Products Pte Ltd and United Detergent Industries Sdn Bhd. He also sits on the Board of Directors of various companies within the Salim Group. He holds a Bachelor of Arts (Economics) Honours from the University of Manchester.

6 Mr Ong Kian Min Non-Executive Director

Mr Ong first joined the Board in April 2000 and served as an Independent Non-Executive Director until December 2021. He is currently serving as a Non-Executive Director and a member of the Nominating Committee. As a lawyer and corporate adviser, Mr Ong brings invaluable legal and business experience to the Board. He was called to the Bar of England and Wales in 1988 and to the Singapore Bar the following year. In his more than 30 years of legal practice, he focused on corporate and commercial law such as mergers and acquisitions, joint ventures, restructuring and corporate finance. In addition to his legal practice, he is also the Managing Director of Kanesaka Sushi Private Limited, which invests in and operates Japanese fine-dining restaurants in Singapore.

In 1979, Mr Ong was awarded the President's Scholarship and Police Force Scholarship. He holds a Bachelor of Laws (Hons) external degree from the University of London and a Bachelor of Science (Hons) degree from the Imperial College of Science and Technology in England. Mr Ong was a Member of Parliament of Singapore from January 1997 to April 2011.

Mr Tan Cher Liang PBM Independent Director

Mr Tan was appointed to the Board as a Non-Executive Independent Director on 24 April 2020. He is the Chairman of the Nominating Committee and a member of the Audit Committee and Remuneration Committee. He has more than 40 years of experience in corporate advisory and general management.

Currently, he also serves on the boards of various public and private companies in Singapore including being an Independent Non-Executive Chairman of Jumbo Group Limited and Vibrant Group Limited, and an Independent Director of Kingsmen Creatives Ltd, Hiap Seng Industries Limited, IPC Corporation Ltd and Wilton Resources Corporation Limited. He is a Trustee of Kwan Im Thong Hood Cho Temple and a Director of D S Lee Foundation and EtonHouse Community Fund.

Mr Tan is a qualified financial professional from the Association of Chartered Certified Accountants of the United Kingdom. He was conferred the Public Service Medal (PBM) in 1996.

8 Mr Adrian Chan PengeeIndependent Director

Mr Adrian Chan was appointed to the Board as an Independent Director on 1 January 2022. He is Chairman of the Remuneration Committee and a member of the Audit Committee and the Nominating Committee.

Mr Chan is Head of Corporate at the law firm, Lee & Lee, and has been in legal practice for more than 34 years. He is Vice-Chairman of the Singapore Institute of Directors and serves on the Legal Service Commission of Singapore. He is an independent director on the boards of several listed companies on the SGX and the SGX has appointed him to its Catalyst Advisory Panel to review Catalyst Sponsor and Registered Professional applications.

He is the Honorary Secretary of the Association of Small and Medium Enterprises and has been appointed to Singapore Management University's Enterprise Board and the Institutional Review Board of the Singapore Polytechnic. He has served on the Board of the Accounting and Corporate Regulatory Authority of Singapore and is currently a member of its Corporate Law Advisory Panel.

6 Mr Saw Meng Tee Lead Independent Director

Mr Saw is currently the Lead Independent Director of the Board since January 2022, where he also serves as Chairman of the Audit Committee since April 2020, and a member of both the Nominating Committee and Remuneration Committee. He was first appointed to the Board in April 2019. Mr Saw brings both Corporate Finance and Accounting experience to the Board, having worked formerly in industries with that domain and having started a firm of Chartered Accountants in 1999, EisnerAmper PAC, the Singapore member of EisnerAmper Global. He is currently the Managing Partner of EisnerAmper Singapore as well as a Director with EisnerAmper Global.

Mr Saw has been on the Board of Directors for other SGX mainboard listed companies and holds a Bachelor of Accountancy from Nanyang Technological University. His other professional memberships include: Fellow Chartered Accountant Singapore, Chartered Accountant (ICAEW) and Fellow of the Insolvency Practitioners Association of Singapore.

EXECUTIVE CHAIRMAN'S MESSAGE

Together, we will continue to overcome challenges, embrace opportunities, and forge a path towards an even brighter future.



Dear Valued Shareholders,

The last couple of years have been full of unprecedented challenges that businesses across the world have had to adapt to. 2023 was no different, and I am proud to say that Food Empire Holdings Limited ("Food Empire" or together with its subsidiaries, the "Group"), only emerged stronger. From nascent geopolitical conflicts and supply chain constraints to inflationary pressures, topped with an imminent recession, this past year saw it all. While inflation seems to be easing in some parts of the world, geopolitical events and extreme weather conditions continue to affect food supply chains and drive logistical costs even higher.

In the face of ongoing global challenges in the last decade, we at Food Empire have stayed true to our long-term ambitions as we continue to pursue a bright future with emerging opportunities. In spite of rising coffee prices, Food Empire was able to achieve higher sales volume in most of its operating markets, given its strong brands and loyal customers.

The Group has not only come through another challenging year but also performed remarkably well in delivering a record year of revenue and operating profit. On behalf of the Board, it is my pleasure to present our annual report for the financial year ended 31 December 2023 ("FY2023").

Financial Overview

In FY2023, I am proud to highlight that Food Empire achieved record revenue of US\$425.7 million, representing a growth of 6.9%. Our core segments experienced positive growth on the back of higher volumes and/or higher average selling prices. In particular, revenue from the Group's South Asia segment saw the highest growth percentage at 24.1% to US\$49.1 million driven by the Group's freeze-dried coffee plant in India.

While the Group's Russia segment saw a decrease in revenue by 3.5% to US\$143.3 million in FY2023 due to a 29.8% depreciation of the Russian Ruble against the US dollar, revenue in local currency terms increased by 25.2% on the back of higher volumes and pricing. Revenue for the Group's Ukraine, Kazakhstan and CIS segments increased by 21.1% to US\$110.7 million in FY2023 mainly due to a combination of higher volume and higher pricing in the Group's CIS and Kazakhstan markets. In the Group's South-East Asia segment, the revenue increased by 9.6% to US\$101.6 million in FY2023, mainly driven by higher sales volume in the Group's Vietnam market. Lastly, revenue in the Group's Other segment decreased by 20.0% to US\$21.0 million in FY2023 mainly due to the divestment of its European non-core frozen food business in FY2022.

Excluding the one-off gain from the disposal of non-core asset of US\$15.0 million recorded in FY2022, the Group's normalised net profit after tax increased from US\$45.1 million in FY2022 to US\$56.5 million in FY2023. This increase was mainly driven by higher revenue and better operating margin.

Enhancing Shareholder Value

We strongly believe in rewarding our shareholders for their unwavering support. On the back of a remarkable year, the Board is recommending a first and final dividend of 5.0 Singapore cents per ordinary share and a special dividend of 5.0 Singapore cents per ordinary share, subject to

approval at the upcoming Annual General Meeting on 19 April 2024. If approved, the proposed first and final dividend and the special dividend will be paid on 17 May 2024. The total dividend of 10.0 Singapore cents per ordinary share is more than double the dividend paid out in FY2022.

As at 31 December 2023, the Company had, pursuant to the Share Buyback Mandate approved by the Shareholders at the 2023 EGM, purchased an aggregate of 7,109,100 shares through a series of open market purchases. The buybacks were motivated by our conviction that the Group has put in place a comprehensive roadmap for sustainable, quality growth, but the share price of the Company remained undervalued, which creates the opportunity to enhance shareholder value by investing in ourselves.

Building Strength Through Diversification

On the operational front, the Group's expansion strategy is unfolding as planned, with a continued focus on its South-East Asia and South Asia segments. India's spray-dried and freezedried coffee plants are operating at full capacity to address the robust demand. The expanded capacity of the non-dairy creamer factory in Malaysia is awaiting certain Government approvals and is set to begin commercial production soon. The Group is also pushing ahead with its snacks plant expansion in Malaysia, providing future growth opportunities.

The Group continues to expand its beverage product offerings through constant innovation in markets like Vietnam to tap into dynamic consumer trends. A decade of dedicated diversification efforts has started to reap benefits. While maintaining our brand leadership in our core markets, we have been able to power the growth and revenue contribution from our other Asian markets. I am confident that this growth trend through diversification will hold up in the coming years.

Nurturing Our Brand Equity

At the core of Food Empire's operations lies a steadfast dedication to nurturing and enhancing brand equity. This means creating products that resonate with consumers and imbuing those products with values, quality and reliability that elevate them above the competition. Through consistent efforts in marketing, product development, and customer engagement, our brands have established themselves as a leader in numerous key markets. It gives me immense pride that Food Empire made the list of Forbes Asia's "Best Under A Billion 2023" for publicly traded companies for the third time. This prestigious award is a testament to the Group's consistency in generating good returns despite the unprecedented volatility in the recent years.

The Group also garnered significant recognition on the global stage by securing prestigious awards at the 2023 International Annual Report Competition (ARC) Awards, in appreciation of our innovative annual reports. The Group garnered accolades in four different categories – Under the Beverage and Food Manufacturer classification, we clinched Gold for Cover Photo/ Design, Silver for Photography, Bronze for Traditional Annual Report, and Honours for Printing and Production. These awards recognise Food Empire's commitment to being innovative while also ensuring effective and transparent communication with our stakeholders.

Looking Out for Our Community and the Environment

We recognise the increasing importance of upholding Environmental, Social and Governance (ESG) policies, not just as a matter of compliance or reputation management, but as a fundamental aspect of responsible business practice that drives long-term sustainability and value creation. We have been focusing on building a sustainability-focused culture, including the rollout of ESG-related training for the staff, and supporting community-oriented programmes across the global operations. Additionally, the Group partook in several fundraising and CSR projects throughout the year with beneficiaries from different walks of life.

We continuously seek ways to create shared value, enabling the Group to simultaneously drive economic success while positively impacting the societies and the environment in which we operate. Our long-term success will continue to be supported by this approach.

Outlook

The world has recovered from a devastating pandemic only to enter an era of renewed and more pronounced geopolitical and macroeconomic challenges. 2024 is also a unique year where around half of the world's population will be heading to the polls to elect their new leader, a period usually marked by populism and nationalism. These may result in more unpredictable business environment and currency volatility. On the other hand, we are witnessing the emergence of disruptive technologies and evolving consumption trends creating new business opportunities.

We remain focused on what we can control and will continue to plough resources to build a resilient business that can stand the test of time. Over the years, the Group has transformed itself mainly through organic efforts: building markets, developing new manufacturing capabilities and strengthening our brands, while looking for inorganic growth opportunities. We expect our efforts to intensify in the coming years.

Meanwhile, the Group is exploring ways to proactively engage the capital markets to address the disconnect between our business fundamentals and valuation. In October 2023, the Group announced plans to explore a dual primary listing in Hong Kong, and we will also explore other potential corporate actions to increase shareholder value.

Appreciation

As I reflect on this year where we are beginning to reap the fruits of our labour, I would like to express my sincere gratitude to our management team and employees, whose hard work, passion, and resilience have been the driving force behind our achievements, as well as my Board of Directors, who delivered solid guidance and oversight to help the Group to steer through many challenges. A heartfelt thank you goes out to our loyal customers, partners, distributors and all other stakeholders for their unwavering support. Lastly, I would like to extend my gratitude to our shareholders for their steadfast trust in our business. Together, we will continue to overcome challenges, embrace opportunities, and forge a path towards an even brighter future.

GROUP CEO'S MESSAGE

Dear Esteemed Shareholders.

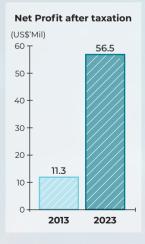
In 2023, Food Empire Holdings Limited ("Food Empire" or together with its subsidiaries, the "Group"), marked another record year of growth, braving multiple macroeconomic challenges. In the past decade, we have lived it all – armed conflicts, political showdowns, global financial turmoil, and to top it all, a pandemic. We have been tested every step of the way and I am proud to say that we stood strong. The Group's mantra of resilience has never been louder and we hope to continue on this path going forward.

As we pause to look back at our achievements, we also take stock of the challenges we have overcome and the lessons we have learned along the way. We recognise the importance of staying true to our core values while adapting to the rapidly changing dynamics of the global market.

A Decade of Evolution and Growth

Reflecting on our journey over the past decade, it is evident that Food Empire has undergone remarkable growth and transformation. Compared to FY2013, the Group's revenue has increased over 61.9% in the past 10 years, standing at a record high of US\$425.7 million in FY2023. At the bottom line, net profit after tax has grown more than five-fold to US\$56.5 million compared to FY2013. This is not the product of just one year's effort, but the culmination of a decade's hard work.





We embarked on a bold journey to diversify our business, recognising the need to expand our horizons beyond our traditional markets and product lines. We have been placing the building blocks for this transformation for years and are starting to see tangible results. We operated in only three core segments in FY2013 with more than half of the revenue from the Group's Russia segment. We forayed into Vietnam and Malaysia in the following years, which only made up a small portion of the revenue upon inception. In 2012, the Group also diversified its business into South Asia by building a spray-dried instant coffee plant in India and later building a second freeze-dried instant coffee plant, also in India, which commenced operations in 2021. As of FY2023, the Group's South-East Asia and South Asia markets comprise 35.4% of the revenue for the Group.



Our strategy has been to maintain a leadership position in our core markets while pushing other markets to generate proportionally higher revenue, bolstering the growth of the entire Group over time. For example, we continue to be leaders in the instant coffee-mix category within the instant coffee space in Russia, Ukraine, CIS, and Central Asia, while also growing our presence in other segments. By continuing to invest in our brands, product innovation, and adapting to evolving consumer preferences, we will ensure that Food Empire is able to retain its leadership position in most of its operating regions. I am confident that our approach will continue to reap benefits and am excited to see us expand even further.

Financial Highlights and Outlook

It gave me immense pride to note that Food Empire reported record revenue in FY2023, the Group's operating profit also grew by 34.6% to a record of US\$70.9 million, with the highest-ever EBITDA of US\$86.9 million. The Group registered higher volumes and/or higher average selling price in its core markets, demonstrating robust demand for its brands. For the year, while the Group's Russia segment saw a decrease in revenue of 3.5% to US\$143.3 million due to unfavourable exchange rate changes, the revenue has increased by a double-digit percentage in local currency term in FY2023. The Group's revenue in Ukraine, Kazakhstan, and CIS increased by 21.1% to US\$110.7 million in FY2023. The Group's Vietnam market saw a recovery in sales volume after a year of postpandemic normalisation. The Group's South Asia segment registered the highest growth percentage of 24.1% to US\$49.1 million in FY2023 driven by higher contribution from the Group's freeze-dried instant coffee plant in India. Meanwhile, the Group's South-East Asia market hit the 100-million-dollar mark reaching a high of US\$101.6 million in FY2023.

Today, we can proudly proclaim that three of our market segments have hit the US\$100 million mark, which is a significant milestone for the Group. It is the resilience and adaptability of our business model, backed by strong brand equity and effective leadership that have helped us to overcome multiple business challenges.

The demand for the Group's products is expected to remain strong across multiple geographies despite macroeconomic headwinds and volatility in raw material prices and exchange rates. In the Group's South-East Asia segment, Vietnam is expected to show promising growth supported by targeted advertising and promotions and expansion plans to grow our business in Malaysia. In India, the Group's spray-dried and freeze-dried coffee plants are operating at full capacity and are expected to continue to enjoy strong international demand. The pricing power of our brands continues to be supported by loyal consumers. As we look into the future, we will focus on enhancing our brand presence to make it even stronger. We are always on the lookout for new opportunities to expand our business further and generate more value for our stakeholders.

APPRECIATION

Many stakeholders have stood with us in our pursuit of excellence and sustainable growth. I take this opportunity to thank every one of them including our business partners, shareholders, management team, and Board of Directors. I want to commend the tireless efforts and hard work of all our staff and colleagues. Here is to a decade of progress and powering success. We will continue to adapt, learn and strive to build a stronger business each year.

66 We are always on the lookout for new opportunities to expand our business further and generate more value for our stakeholders. 🤊 🔊 • LIVE **MR SUDEEP NAIR Group Chief Executive Officer** and Executive Director Food Empire Annual Report 2023

HIGHLIGHTS 🕍



Food Empire Participated in ANUGA 2023

After a four-year hiatus, Food Empire made a return to ANUGA 2023 - the world's leading and largest trade fair for food and beverages. Various brands were showcased during the exhibition such as MacCoffee, Klassno, CaféPhó, MacTea, Hillway, Kracks, and many others. A total of 140,000 industry visitors and 7,900 exhibitors from 200 countries visited the fair.





Celebrating 10 Years Since the Official Launch of CaféPhố in Vietnam

In March 2023, FES Vietnam Co. Ltd, a member of Food Empire Holdings Group (Singapore), celebrated the 10th Anniversary of the launch of MacCoffee CaféPhố in Vietnam. The brand recorded a huge growth rate as one of Vietnam's most famous instant coffee brands, bringing more than 1 billion cups of coffee to all provinces and cities nationwide. In addition, after 10 years of becoming a familiar brand, CaféPhố plans to go beyond the borders of Vietnam and conquer international customers.



Hillway Bubble Tea Sampling Event in Bangkok, Thailand

With an aim of increasing the awareness of one of our best-selling products, Hillway Bubble Tea, we held a sampling event in Bangkok, Thailand. With fresh pearls that taste like your favourite bubble tea, you can enjoy this tasty bubble tea at your convenience anytime, anywhere!





Hillway Karak Chai Sampling Event in Dubai

We were invited to set up a booth for sampling event to showcase Hillway Karak Chai in March 2023. Both variants of Hillway Karak Chai such as Cardamom and Ginger Masala Tea were displayed, and around 500 parents and students were there to taste and appreciate our Instant Karak Chai.



MacCoffee Sampling Events in Erbil and Kalar, Iraq

In February 2023, MacCoffee participated in the Coffee and Chocolate event held in Erbil, Iraq. The event drew over 3,000 attendees, and more than 300 MacCoffee products were sold. MacCoffee also joined the Kalar event in August 2023 - a bustling food festival in Iraq that drew in over 1,000 attendees. During the event, MacCoffee successfully sold over 168 of its products, showcasing its popularity among festival-goers.









HIGHLIGHTS 🕍



Food Empire Supported Dazhong Primary School's Junior Orchestra Programme

Food Empire supported the Junior Orchestra (JO) Programme at Dazhong Primary School, which aims to identify students who show an aptitude and interest in the performing art. Selected students will be invited to further develop their skills and deepen their passion through the JO programme. This programme helps to inspire students to share their love of music and to bring joy to the community.





Food Empire Supported Woodgrove Secondary School's 24th Annual **Speech Day Programme**

Food Empire and its Executive Chairman, Mr Tan Wang Cheow, took part in Woodgrove Secondary School's 24th Annual Speech Day. It is a very significant annual school event that aims to celebrate the achievements of both students and staff through various recognitions.



Rebuilding the Lives of the **Reformed Offenders with ISCOS &** NeuGen

In an effort to support and empower the lives of the reformed offenders and their families in Singapore, Food Empire was humbled to be one of the sponsors of the appreciation event held by ISCOS & NeuGen - organisations that provide holistic and empathetic support to reformed offenders, their children and families to prevent intergenerational offending.







Tree-planting Activities in India and Vietnam Factories

As part of Food Empire's commitment to protect the environment and communities where our employees live and work, tree-planting activities were undertaken by our Chairman, Mr Tan Wang Cheow, together with some of our colleagues and members of our Board of Directors. As a Group, we remain committed to making a difference and a long-lasting impact in the community.





Showing Care to the Elderly in Singapore

Food Empire's headquarter office organised a monthly volunteering activity for the staff to visit and show care to the seniors in a nursing home last year. We hope this simple act will encourage social connection with the residents and encourage staff to have a caring heart for the community. More activities were planned to reach out to these seniors to alleviate their loneliness.





"Starry Night" Fundraising Event with Brands for Good to Support Extra•Ordinary People

On Friday,1 December 2023, at Sky Garden Sentosa, Brands For Good and Food Empire organised "Starry Night" event to support Extra Ordinary People in championing individuals with special needs. By supporting this event, we believe in creating a world where everyone's abilities shine. Supporting this cause is not just about giving back - it's about fostering inclusivity and making a meaningful impact in our community.



Add more topics to your feed:

Video Campaigns +

Our Brands +

Corporate Social Responsibility +

Investors News +

Global Markets +

South Asia +

SUSTAINABILITY REPORT SUMMARY



This section provides a broad overview of Food Empire's progress and development in sustainability-related matters for FY2023. The scope of reporting is the Company's operations in Singapore, Vietnam and Russia. Our report is prepared in accordance with the Singapore Exchange Securities Trading Limited's (SGX-ST) Listing Manual and with reference to the Global Reporting Initiatives ("GRI") Standards 2021. The Sustainability Report contains information for the financial year ended 31 December 2023 and will be published as a standalone report in 2024. The Sustainability Report 2023 should be read together with the Annual Report for a holistic picture of our business and performance.

We recognise that managing the impacts of our operations is necessary to ensure that we continue focusing on our sustainability practices on the three focus areas - Principles, Planet and People. These focus areas have also been guiding us as part of our decision-making process.

Through a re-assessment of the material topics via a review of the market landscape, peer benchmarking to sustainability practices and considering both internal and external stakeholder perspectives, we have included additional material topics, such as waste management, materials and workforce diversity in the Sustainability Report 2023.

In FY2023, our solar panels projects have been materialised and solar panels have been installed in the two factories in Malaysia. The solar panels began running at the end of August 2023 and have generated 754 mega-watt hours (MWh) of energy within a quarter.

We continue to contribute back to society by supporting charities and making donations to sponsor underprivileged children and youth. Full details of our other sustainability initiatives can be found in our Sustainability Report 2023.

Following our inaugural climate-related financial disclosures reported in our Sustainability Report 2022, we continue with implementing Task Force on Climate-related Financial Disclosures ("TCFD") recommendations progressively, by disclosing 11 recommended disclosures in the Sustainability Report 2023. As we witness the impact of climate change on our operations, we have increasingly considered environmental factors in our business decisions. We have been managing the impact of climate-related risks across our value chain through quantifying and monitoring Scope 1 and 2 Greenhouse Gas emissions. We will assess and determine other key climate-related metric going forward.



SUSTAINABILITY SNAPSHOTS

confirmed cases of corruption

non-compliance with laws and regulations

work-related fatalities across our global operations

Installed solar panels on our factories in Malaysia which allowed us to deploy renewable energy and lower cost on electricity.



Food Empire Holdings Limited (the "Company") together with its subsidiaries (the "Group") are committed to maintaining good corporate governance to enhance and protect the interests of the Company's shareholders. The Company recognises the importance of practicing good corporate governance and supports the Code of Corporate Governance 2018 (the "Code"). The Company has complied in all material respects with the principles and guidelines in the Code. Where there are deviations from the Code, appropriate explanations will be provided.

This report outlines the corporate governance framework and practices adopted by the Company with reference given to the principles of the Code.

A. BOARD MATTERS

- Principle 1: Effective Board to lead and control the Company

The principal functions of the Board are:

- (1) supervising the Management of the business and affairs of the Group;
- (2) approving Board policies, overall strategic plans, key operational initiatives, financial and human resources objectives of the Group;
- (3) reviewing and monitoring the performance and rewarding of key management;
- (4) overseeing the processes for evaluating the adequacy and effectiveness of internal controls, risk management, financial reporting and compliance;
- (5) approving the nomination of the Board of Directors and appointment of key management personnel;
- (6) approving annual budgets, major funding, investment and divestment proposals; and
- (7) assuming responsibility for corporate governance.

The Board also plays an important role in setting the Company's values and standards, establishing framework of prudent and effective controls and engaging with stakeholder groups and overseeing the sustainability issues of the Group.

Each member of the Board has fiduciary duty to discharge his or her duties and responsibilities in the best interest of the Company at all times and to take into account the interests of key stakeholder groups in its decision making.

To facilitate effective management, the Board has delegated certain functions to various Board Committees. The Board Committees operate under clearly defined terms of reference. The Chairman of the respective committees will report to the Board the outcomes of the committee meetings.

There are three Board Committees:

- Audit Committee ("AC")
- Remuneration Committee ("RC")
- Nominating Committee ("NC")

The Board approves transactions exceeding certain threshold limits set by the Board, while delegating authority for transactions below those limits to Board Committees and the Management via a structured Delegation of Authority matrix. This matrix is reviewed on a regular basis. The Board Committees and the Management remain accountable to the Board. Matters which specifically require the Board's approval are those involving conflicts of interests of a substantial shareholder or a Director, material acquisitions and disposal of assets, corporate or financial restructuring and share issuances, dividends and other returns to shareholders. The Directors and the Group's employees are also guided by The Food Empire Business Ethics and Code of Conduct and Employee Handbook, which prescribe the standards of ethical behaviour. Any director facing conflicts of interests will recuse himself or herself from discussions and decisions involving the issues of conflict.

A. **BOARD MATTERS** (cont'd)

- Principle 1: Effective Board to lead and control the Company (cont'd)

The Board conducts scheduled meetings on a quarterly basis. Ad-hoc meetings are convened as and when circumstances require. Telephonic conference or video-conference via audio-visual communication at Board meetings are allowed under the Company's Constitution.

The Non-Executive Directors ("NED") and Independent NEDs ("INED") always constructively challenge and help develop proposals on strategy and review Management's performance in meeting agreed goals and objectives, and monitor the reporting of Management's performance. Where necessary, NEDs and/or INEDs led by the Lead Independent Director ("Lead ID") may meet amongst themselves without the presence of Management outside of Board meetings.

The Board met at least 7 times a year (including Annual General Meeting and Extraordinary General Meeting) and the attendance of the Directors at meetings of the Board and Board Committees, and general meetings for the financial year ended 31 December 2023 ("FY2023") as well as the frequency of these meetings, are disclosed as follows:

Directors	Board Meeting	AC Meeting	NC Meeting	RC Meeting	Annual General Meeting	Extraordinary General Meeting
Tan Wang Cheow	5	N/A	1	N/A	1	1
Sudeep Nair	5	N/A	N/A	N/A	1	1
Tan Guek Ming	5	4	N/A	2	1	1
Koh Yew Hiap	5	4	N/A	2	1	1
Ong Kian Min	5	N/A	1	N/A	1	1
Saw Meng Tee	5	4	1	2	1	1
Tan Cher Liang	5	4	1	2	1	1
Adrian Chan Pengee	5	4	1	2	1	1
No. of Meetings Held in 2023	5	4	1	2	1	1

The Directors are appointed based on the strength of their skills and experience and potential to contribute to the Company. The current Board comprises business leaders and professionals. Profiles of the Directors can be found under the 'Board of Directors' section of this annual report.

All new directors appointed on the Board, if any, will be provided with a formal letter of appointment and the Company has an orientation programme for new directors, the newly appointed directors are briefed on matters relating to the Group's business activities, its strategic directions and policies, the regulatory environment in which the Group operates and the Company's corporate governance practices.

The Company will also arrange for first-time directors, if any, to undergo training on the roles and responsibilities as directors of a listed company organised by the Singapore Institute of Directors for an understanding of his legal and fiduciary obligations as an individual and of the Board as a whole. Briefings by the Executive Chairman, Group Chief Executive Officer ("Group CEO"), Group Chief Financial Officer ("Group CFO") and all the department heads will be done to familiarise the new directors with the Company's business and operations.

BOARD MATTERS (cont'd) A.

- Principle 1: Effective Board to lead and control the Company (cont'd)

The Management monitors changes to regulations and accounting standards. The Directors are briefed on the new updates in the requirements of the Singapore Exchange Securities Trading Limited ("SGX-ST"), the Companies Act 1967 (the "Act") or other regulations/statutory requirements from time to time by external professionals such as the auditors, Company Secretary, or at seminars. If required, all Directors will receive further training. The Company is responsible for arranging and funding the training of Directors. As at the date of this report, all Directors attended the mandatory training on sustainability matters organised by SID as prescribed under Rule 720(7) of the SGX-ST Listing Manual.

The Company has adopted a policy that Directors are welcome to request further explanations, briefings or informal discussions on any aspects of the Group's operations or business issues from Management. The NEDs and INEDs are briefed and updated on major developments and the progress of the Group at the Board meetings.

- Provision 1.6: Board members to have complete, adequate and timely information

In order to ensure that the Board is able to fulfil its responsibilities, Management provides the Board members with complete, adequate and timely information. The Management also provides quarterly updates of the latest developments in the Group, financial and management accounts, operational metrics, audit findings and risk dashboard and reports and other financial information.

The Board is provided board papers and related materials with explanatory information such as facts, resources needed. risk analysis and strategies, financial impact and expected outcomes and recommendation to facilitate discussion and decision making before the Board and Board Committees' meetings. Any material variance between any projections and the actual results of budgets are disclosed and explained to the Board. Employees who can provide additional insight into matters to be discussed will be present at the relevant time during the meetings.

The Directors have been provided with the contact particulars of the Company's senior management staff and the Company Secretary to facilitate access. The Directors also have separate and independent access to any external advisers (if necessary) at the Company's expense.

The Company Secretary or his representatives will attend Board and Board Committees' meetings as required by the Board. They are responsible for ensuring that Board procedures are followed and that the Company has complied with the requirements of the Act and the SGX-ST Listing Manual. The appointment and removal of the Company Secretary are subject to the Board's approval.

The Directors are informed and are aware that they may take independent professional advice at the Company's expense, where necessary, in furtherance of their duties.

R **BOARD COMPOSITION AND GUIDANCE**

- Principle 2: Independent and diversity elements of the Board

As at the date of this report, the Board comprises eight Directors, three of whom are independent. The Board composition is as follows:

Mr Tan Wang Cheow **Executive Chairman**

Mr Sudeep Nair Group CEO and Executive Director ("ED")

Mdm Tan Guek Ming NED Mr Koh Yew Hiap NED Mr Ong Kian Min NED Mr Saw Meng Tee Lead ID Mr Tan Cher Liang **INED** Mr Adrian Chan Pengee INED

B. **BOARD COMPOSITION AND GUIDANCE** (cont'd)

- Principle 2: Independent and diversity elements of the Board (cont'd)

The core competencies of the Board members are as follows:

Accounting/
Finance/Business/
Management

Directors	Management Experience	Industry Knowledge	Strategic Planning	Law
Tan Wang Cheow	✓	✓	✓	
Sudeep Nair	✓	✓	✓	
Tan Guek Ming	✓	✓	✓	
Koh Yew Hiap	✓	✓	✓	
Ong Kian Min	✓		✓	✓
Saw Meng Tee	✓	✓	✓	
Tan Cher Liang	✓	✓	✓	
Adrian Chan Pengee	✓		✓	✓

The Directors are professionals in their own fields with industrial, financial and legal backgrounds. Together they provide the Group with a wealth of knowledge, expertise and experience to ensure the Group remains competitive and competent. The INEDs contribute their independent views and objective judgements on issues of strategy, business performance, resources and standards of conduct.

The independence of each INED is assessed at least annually by the NC. Particular scrutiny is applied in assessing the continued independence of Directors having served beyond nine years from the date of his first appointment.

The Company has a Board Diversity Policy in place, which sets out the approach to achieve diversity in the Company's Board. The Company recognises and embraces the importance and benefits of having a diverse Board to enhance the quality of its performance. It is accordingly committed to promoting diversity of the Board. The Board comprises one female Director and Directors with various skills, knowledge and experience, age groups, ethnicity and culture, geography and tenure. The Board, with the concurrence of the NC, is also of the view that the composition of the Board and the Board Committees, as a group, provides an appropriate balance and diversity of skills, experience, ethnicity, gender, age and knowledge of the Group. No individual or group dominates the decision-making process of the Board and Board Committees.

The Board is of the view that it has made good progress in achieving its objectives under the Board Diversity Policy of the Company. As part of the Board renewal process, the NC will review these objectives from time to time and may recommend changes or may recommend additional objectives to achieve greater diversity.

The NC is of the view that the current Board and Board Committees have the necessary competencies, skills and attributes to meet the Group's targets and to respond to the demands facing the Group.

BOARD COMPOSITION AND GUIDANCE (cont'd) R

- Principle 2: Independent and diversity elements of the Board (cont'd)

The NC is also of the view that the current Board size of eight Directors is appropriate, taking into account the nature and scope of the Company's operations. The Company has a majority of NEDs on its Board. The Board is of the view that a Director's independence cannot be determined arbitrarily with reference to set period of service. However, the NC recognises that the Board renewal process is of utmost importance. Having regard to the experience and leadership of the founder Chairman, Mr Tan Wang Cheow, it is in the best interest of the Company to maintain his executive chairmanship in the Company so that the Board could have the benefit of a Chairman who is knowledgeable about the business of the Group, which he founded and is capable to guide and watch over the best interests of the Company. The Company will continue its searches for candidates for appointment as new INED to ensure that there is a majority of INEDs on the board where the founder Chairman, Mr Tan, is not an Independent Director ("ID") as required by Provision 2.2 of the Code. The NC will continue to monitor the progress of the Board renewal, also taking into account the commitment, experience and invaluable advice each Director offers when deciding on the board renewal in the interest of a smooth transition, and the Company will announce the reconstitution of its Board membership to SGX-ST at the appropriate time.

CHAIRMAN AND GROUP CHIEF EXECUTIVE OFFICER C.

- Principle 3: Clear division of responsibilities at the top of the Company

The roles of the Executive Chairman and Group CEO are separate to ensure a clear division of responsibilities, balance of power, increase accountability and greater capacity of the Board for independent decision-making. The Executive Chairman and the Group CEO do not have any familial relationship with each other.

The Executive Chairman, Mr Tan Wang Cheow, is the founder of the Company and he is primarily responsible for overseeing the Group's strategies, which includes developing new markets and exploring opportunities for acquisitions.

The Group CEO, Mr Sudeep Nair, is responsible for the Group's diversification and growth strategy including overall oversight of the day-to-day operations. His roles include geographical expansion of business as well as identifying new businesses and merger and acquisition opportunities for the Group. Mr Nair has over 30 years of experience in building and managing the Group's business.

In addition, the Executive Chairman has responsibility for the workings of the Board and ensuring the integrity and effectiveness of its governance processes. The Executive Chairman is also responsible for representing the Board to shareholders, ensuring that Board meetings are held when necessary, setting the Board meeting agendas and ensuring that the Board members are provided with adequate and timely information. He promotes high standards of corporate governance and open environment for debate and ensures that NEDs are able to speak freely and contribute effectively. Regular meetings are scheduled to enable the Board to perform its duties and agendas are prepared in consultation with Management as well as the Company Secretary. At the AGM and other shareholders' meetings, the Executive Chairman plays a pivotal role in fostering constructive dialogue between shareholders, key stakeholder groups, the Board and Management.

The Lead ID, Mr Saw Meng Tee, shall be available to shareholders where they have concerns and for which contact through the normal channels of the Executive Chairman or Management are inappropriate or inadequate. He shall also represent the INEDs in responding to shareholders' questions and comments that are directed to the INEDs as a group at any general meetings of the Company.

The Lead ID may call for meetings of the INEDs as and when necessary and provides feedback to the Executive Chairman after such meetings.

In carrying out their duties, the Executive Chairman, Group CEO and Lead ID are also guided by the Company's Terms of Reference of the Executive Chairman, Group CEO and Lead ID.

D. BOARD MEMBERSHIP

- Principle 4: Formal and transparent process of appointment of new Directors

The NC comprises:

Mr Tan Cher Liang (Chairman) Mr Tan Wang Cheow Mr Ong Kian Min Mr Saw Meng Tee Mr Adrian Chan Pengee

The NC has a majority of INEDs including the NC Chairman.

The scope and responsibilities of the NC include:

- (1) identifying candidates and reviewing all nominations for all appointments and re-appointments to the Board of Directors, including making recommendations on the composition of the Board and balance between EDs, NEDs and INEDs:
- (2) reviewing the Board structure, size, diversity and composition;
- (3) reviewing the strength and attributes of the existing Directors including assessing the effectiveness of the Board and Board Committees and the contribution by individual Directors;
- (4) reviewing the independence of Directors annually;
- (5) considering and making recommendations on nominations of Directors retiring by rotation;
- (6) reviewing Board succession plans for Directors, in particular the Executive Chairman, the Group CEO and key management personnel;
- (7) making recommendations to the Board on comprehensive training and professional development programmes for the Board; and
- (8) deciding whether or not a Director is able to and has adequately carried out his or her duties as a Director of the Company, particularly when they have multiple Board representations.

Dates of last re-election/re-appointment

Directors	Date of last re-election/re-appointment
Tan Wang Cheow	22 April 2022
Sudeep Nair	25 April 2023
Tan Guek Ming	25 April 2023
Koh Yew Hiap	22 April 2022
Ong Kian Min	26 April 2021
Tan Cher Liang	26 April 2021
Saw Meng Tee	25 April 2023
Adrian Chan Pengee	22 April 2022

The Board has in place a succession planning policy for key management personnel. The NC also reviews succession and development plans for key management personnel, which will be subsequently approved by the Board.

The NC has reviewed the multiple-board seats held by the Directors to determine if they had been adequately carrying out their duties as a Director of the Company. Though some of the Directors have multiple board representations, the NC is satisfied that the Directors have devoted sufficient time and attention to the Company. The Board determined that it is not necessary to set the maximum number of listed board representations that any Director may hold as all the Directors are able to devote time to the Company's affairs despite their other commitments.

D. **BOARD MEMBERSHIP** (cont'd)

- Principle 4: Formal and transparent process of appointment of new Directors (contd)

The listed company directorships and principal commitments of each Director as at 31 December 2023 are as follows:

Name of Director	Directorships in Other Listed Companies	Other Principal Commitments
Tan Wang Cheow	Nil	Food Empire Holdings Ltd Group of companies – Executive Chairman
Sudeep Nair	Nil	Food Empire Holdings Ltd Group of companies - Group CEO & ED
Tan Guek Ming	Nil	Nil
Koh Yew Hiap	Nil	Universal Integrated Corporation Consumer Products Pte Ltd Group of companies – Director/Managing Director
		Great Orient Chemicals (Taicang) Co., Ltd - Director
Ong Kian Min	YHI International Limited – INED	Nil
	Silverlake Axis Ltd – INED	
	OUE REIT Management Pte Ltd (As Manager of OUE REIT (listed)) – INED	
– Independent Non- Kingsmen Creatives – INED Wilton Resources Co – INED Jumbo Group Limite	Vibrant Group Limited – Independent Non-Executive Chairman	Kwan Im Thong Hood Cho Temple - Trustee
	Kingsmen Creatives Limited - INED	D S Lee Foundation – Director
	Wilton Resources Corporation Ltd - INED	EtonHouse Community Fund Ltd – Director
	Jumbo Group Limited – Independent Non-Executive Chairman	
	IPC Corporation Limited – INED	
Saw Meng Tee	Nil	EisnerAmper PAC – Managing Partner
Adrian Chan Pengee	Hong Fok Corporation Limited - Independent Non-Executive Chairman	Lee & Lee - Head of Corporate & Senior Partner
	First Reit Management Limited (As Manager of First REIT (listed))	Shared Services For Charities Limited – Director
	– Lead ID Best World International Limited	Azalea Asset Management Pte Ltd – Director
	- INED Keppel Infrastructure Fund Management Pte Ltd	Singapore Institute of Directors - Vice-Chairman
	(As Trustee-Manager of Keppel Infrastructure Trust (listed)) – INED	Association of Small & Medium Enterprises – Honorary Secretary
		Legal Service Commission – Member
		Singapore Management University's Enterprise Board - Member

D. BOARD MEMBERSHIP (cont'd)

- Principle 4: Formal and transparent process of appointment of new Directors (cont'd)

The Board renewal is an ongoing process and the NC is responsible for identifying and recommending new Board members, after considering the necessary and desirable competencies. In its search and selection process for new directors, the NC considers the attributes including the diversity of skills (such as legal background), knowledge and experience (including experience in manufacturing and food business) on the Board. Other considerations include, but are not limited to background, gender, age, and ethnicity. The short-listed candidates would be required to furnish their curricula vitae stating in detail their qualification, working experience, employment history, in addition to completing certain prescribed forms to enable the NC to assess the candidate's independence status and compliance with the Company's established internal guidelines. Thereafter, the NC will interview the candidates and make its recommendation to the Board for approval. In accordance with the Company's Constitution, the new director will hold office until the next AGM and, if eligible, can stand for re-election.

The NC may tap on its networking contacts and/or engage external search consultants to undertake research on, or to assess a candidate for new positions on the Board. The NC can engage other independent experts if necessary, to help it carry out its duties and responsibilities. Recommendations for new Board members are put to the Board for its consideration.

The Company does not have any alternate director on its Board.

E. BOARD PERFORMANCE

- Principle 5: Formal assessment of the effectiveness of the Board, Board Committees and contributions of each Director

The NC has formulated an evaluation process for assessing the effectiveness of the Board and Board Committees and the contributions of each Director. The assessment parameters include:

- (a) attendance at Board and Board Committees' meetings;
- (b) participation in meetings and special contributions including Management's access to the Director for guidance or exchange of views outside the formal environment of Board meetings;
- (c) introducing contacts of strategic benefit to the Group; and
- (d) progress of implementation of the board diversity policy.

The Board's evaluation process is performed annually whereby questionnaires were sent by the external company secretarial agent to the Directors and the results of the evaluation were tabled to the NC for deliberation. The results of the performance evaluation showed that the overall performance of the Board, Board Committees and contribution of the individual Directors were in the categories of "consistently good". The Chairman of the NC reported the results of the evaluation and recommended areas for improvement to the Board Chairman. The NC and the Board were satisfied with the overall performance in FY2023.

F. **REMUNERATION MATTERS**

- Principle 6: Formal and transparent procedure for fixing remuneration packages of Directors and key management personnel
- Principle 7: Remuneration of Directors and key management personnel should be appropriate but not excessive
- Principle 8: Remuneration policy, level and mix of remuneration and procedure for setting remuneration

The RC comprises:

Mr Adrian Chan Pengee (Chairman) Mdm Tan Guek Ming Mr Koh Yew Hiap Mr Tan Cher Liang Mr Saw Meng Tee

All five members of the RC are NEDs. The RC has a majority of INEDs including the RC Chairman.

The RC's main responsibility is to review and recommend a framework of remuneration for the Board members and key executives of the Group that is appropriate and proportionate to the sustained performance and value creation. The objective is to motivate and retain executives, link rewards to corporate and individual performance, attract the best talent in order to maximise shareholder value and align with the interest of other key stakeholders of the Company.

The remuneration of the EDs is based on service agreements signed upon their appointments. The service agreements will continue unless otherwise terminated by either party giving not less than three months' notice in writing. Under the service agreements, the EDs are entitled to a share of profits on the Group's profit after tax, on top of the monthly salary and bonus. The remuneration of the EDs are not subject to shareholders' approval.

The NEDs and INEDs receive directors' fees determined based on factors such as duties and responsibilities, effort and time spent for serving on the Board and Board Committees. The aggregate directors' fees are subject to final approval by the shareholders at the AGM.

NEDs with additional duties as members or Chairman of Board Committees are remunerated based on the Directors' Fee Structure. In FY2023, the NEDs were paid a basic yearly retainer fee of \$\$53,426 for their appointment as members of the Board.

The Chairman of the AC was paid an annual fee of S\$26,994 while the Chairman of the NC and RC was paid an annual fee of S\$13,497 respectively. The members of the AC were paid annual fees of S\$13,497 each while the members of NC and RC were paid annual fees of S\$6,748 respectively. The additional fee paid to a director who acts as the Lead ID was S\$2,249. Non-INEDs were paid an all-in annual fee of S\$13,497 for their appointment as members of the AC, NC and RC respectively. EDs are not entitled to director's fee.

On 22 April 2022, the Company had obtained its shareholders' approval for the adoption of two new share schemes, Food Empire Holdings Limited Employee Share Option Scheme ("2022 Option Scheme") and Food Empire Holdings Limited Performance Share Plan ("2022 Award Plan").

The 2022 Option Scheme applies to eligible employees and Directors of the Group, other than the Controlling shareholders who are not Directors or employees. The participation of Directors who are Controlling shareholders, associates of Controlling shareholders or nominated by the Controlling shareholders of the Group in the 2022 Option Scheme is subject to independent shareholders' approval. Additional information on the previous and current share option schemes can be found on pages 46 to 50 and 112 to 116 of the annual report.

The 2022 Award Plan applies to eligible employees and Directors of the Group, other than the Group NEDs (including IDs). Controlling Shareholders and their Associates are not eligible to participate in the 2022 Award Plan. Additional information on the 2022 Award Plan can be found on pages 51 and 116 to 117 of the annual report.

F. REMUNERATION MATTERS (cont'd)

- Principle 6: Formal and transparent procedure for fixing remuneration packages of Directors and key management personnel (cont'd)
- Principle 7: Remuneration of Directors and key management personnel should be appropriate but not excessive (contd)
- Principle 8: Remuneration policy, level and mix of remuneration and procedure for setting remuneration (contd)

Although the Code recommends the disclosure of amounts and breakdown of remuneration of each individual Director, Group CEO and top five key management personnel on a named basis, the Board has decided not to adopt this practice because it is of the view that such disclosure may be detrimental to the Group's interest as it may lead to poaching of executives within a highly competitive industry and may compromise the personal safety of the individuals concerned as they travel to or work within some emerging markets. It also wishes to maintain confidentiality of remuneration within the Group for more harmonious and effective human resources management and deployment of executives across the many countries the Group operates in.

The aggregate total remuneration paid to the top five key management personnel (who are not the Directors or the Group CEO) was \$\$5,442,990 in FY2023.

The Company has implemented the clawback provision for its key office holders. The clawback will be triggered by events such as material violation of risk limits, misstatement of financial results, misconduct or fraud.

The Company engages external remuneration consultant to advise the Board on remuneration matters from time to time. In FY2023, an independent external consultant, Asia Rem LLP has provided professional advice related to the performance share plan for the Company. The consultant is not related to the Company or any of its Directors. In its deliberations, the RC also took into consideration industry practices and norms in compensation.

The breakdown of the remuneration of the INEDs and NEDs for FY2023 is set out in the table below:

Name of Director	Base/Fixed Salary	Variable/ Performance- related Income/ Bonuses	Directors' Fees	Benefits in Kind
	(S\$)	(S\$)	(S\$)	(S\$)
Mr Saw Meng Tee	-	_	\$96,166	_
Mr Tan Cher Liang	_	-	\$87,168	-
Mr Adrian Chan Pengee	_	-	\$87,168	-
Mdm Tan Guek Ming	_	-	\$66,923	-
Mr Koh Yew Hiap	_	-	\$66,923	-
Mr Ong Kian Min	_	_	\$66,923	-

The remuneration of the Directors for FY2023 is shown below:-

Remuneration Bands	No. of Directors in Remuneration Bands
S\$3,500,000 to S\$3,999,999	1
S\$3,250,000 to S\$3,499,999	1
Below S\$250,000	6

Note: There were 8 directors in FY2023.

F. **REMUNERATION MATTERS** (cont'd)

- Principle 6: Formal and transparent procedure for fixing remuneration packages of Directors and key management personnel (cont'd)
- Principle 7: Remuneration of Directors and key management personnel should be appropriate but not excessive (contd)
- Principle 8: Remuneration policy, level and mix of remuneration and procedure for setting remuneration (contd)

Remuneration of top five key management personnel
1
0
1
0
1
2
0

To maintain confidentiality of remuneration, the names, amounts and breakdown of remuneration of the EDs and the top five key executives are not stated.

There are no employees who are substantial shareholders of the Company or immediate family members of a Director or the Group CEO or a substantial shareholder whose remuneration exceeds \$\$100.000 during FY2023.

The RC and the Board are of the view that the level and structure of remuneration of the Directors and key management personnel are aligned with the long-term interests and risk management policies of the Company.

The Board believes that the remuneration information disclosed is sufficient for shareholders to have an adequate appreciation of the remuneration of the Directors, Group CEO and top five key management personnel.

The Board also believes that there is sufficient transparency on the Company's remuneration policies, level and mix of remuneration, the procedures for setting remuneration and the relationships between remuneration performance and value creation are consistent with the intent of Principle 8.1 of the Code.

Singapore Exchange Regulation (SGX RegCo) has recently amended the Main Board Listing Rule on remuneration disclosures and this amendment will take effect for annual reports prepared for financial year ending on or after 31 December 2024, where the Company is required to disclose the exact amount and breakdown of remuneration paid to each individual director and the CEO by the Company and its subsidiaries (if any) in the 2024 annual report. The Company will make the appropriate disclosures when the new Main Board Listing Rule 1207(10D) takes effect.

ACCOUNTABILITY AND AUDIT

- Principle 9: Sound systems of risk management and internal controls

The Board is accountable to the shareholders while the Management of the Group is accountable to the Board. The Board is committed to providing timely information to the shareholders and the public with a balanced, clear and understandable assessment of the Group's financial updates, position and prospects on a quarterly basis.

The Company believes that presenting a balanced view of the Company's performance, position and prospects is imperative to maintaining shareholders' confidence and trust.

The Management provides quarterly management reports to the Board members and also presents to the Board the Group's quarterly and full year accounts and the AC reports on the results for review and approval. In compliance with the SGX-ST's requirement for half yearly reporting, the Board approves the half year and full results and authorises the release of the results to SGX-ST and the public via SGXNet.

The Board also reviews legislation and regulatory compliance reports from the Management to ensure that the Group complies with relevant statutory reporting requirements.

ACCOUNTABILITY AND AUDIT (cont'd) G.

- Principle 9: Sound systems of risk management and internal controls (cont'd)

The Board is also responsible for the governance of risk and sets the tone and direction for the Group in the way risks are managed in the Group's businesses. The Board has ultimate responsibility for approving the strategy of the Group in a manner which addresses key stakeholders' expectations and does not expose the Group to an unacceptable level of risk.

The Board approves the key risk management policies and ensures a sound system of risk management and internal controls and monitors performance against them. In addition to determining the approach to risk governance, the Board sets and instils the right risk focused culture throughout the Group for effective risk governance.

The Board has approved a Group Risk Management Framework for the identification of key risks within the business which is aligned with the ISO 31000:2018 Risk Management framework. To enhance the effectiveness of the enterprise risk management ("ERM") framework, the Group implemented Orion ERM system, a third-party software that automates the risk management, internal control and assurance functions and enables these functions to be managed on an integrated platform.

The AC oversees risk governance which includes the following roles and responsibilities:

- proposes the risk governance approach and risk policies for the Group to the Board;
- reviews the risk management methodology adopted by the Group;
- reviews the strategic, financial, operational, regulatory, compliance, information technology ("IT") and other emerging risks relevant to the Group identified by Management; and
- reviews Management's assessment of risks and Management's action plans to mitigate such risks.

The AC assumed the function of the Board risk committee to oversee the Group's ERM framework and policies.

Management presented an annual assurance report to the AC and the Board on the Group's risk profile, the risk mitigation action plans and the results of various assurance activities carried out on the adequacy of Group's internal controls including financial, operational, compliance and IT controls and risk management systems. Such assurance activities include control self-assessments performed by Management, internal, external audits and external certifications conducted by various external professional service firms.

The Board has obtained a written confirmation from the Executive Chairman, Group CEO and Group CFO that:

- the financial records have been properly maintained and the financial statements give a true and fair view of the Group's operations and finances; and
- the Group maintains effective and adequate risk management and internal control systems.

The Executive Chairman, Group CEO and Group CFO have obtained assurances from the respective risk and control owners.

Based on the risk management framework and internal controls established and maintained by the Group, works performed by the internal, external auditors and external certification firms and annual reviews performed by Management, various Board Committees and the Board, the Board (with the concurrence of the AC) is satisfied that the Group's risk management and internal control systems addressing financial, operational, compliance and IT risks, were adequate and effective as at 31 December 2023.

ACCOUNTABILITY AND AUDIT (cont'd) G.

- Principle 9: Sound systems of risk management and internal controls (cont'd)

The Board and the AC are also responsible for (a) monitoring the Company's risk of becoming subject to, or violating, any Sanction Law; and (b) ensuring timely and accurate disclosures to SGX-ST and other relevant authorities.

The Group has in place adequate and effective internal controls to monitor, address and mitigate sanction related risks. The Company will continue to monitor all markets and update shareholders on any material impact of such risk on the financials and operations of the Group, if any, and also the cessation of sanctions-related risk via announcement to SGXNet.

The Board notes that system of internal controls and risk management established by the Company provides reasonable, but not absolute, assurance that the Company will not be adversely affected by any event that can be reasonably foreseen as it strives to achieve its business objectives. However, the Board also notes that no system of internal controls and risk management can provide absolute assurance against the occurrence of material errors, poor judgement in decision-making, human error, losses, fraud or other irregularities.

н **AUDIT COMMITTEE**

- Principle 10: Establishment of AC with written terms of reference

The AC comprises:

Mr Saw Meng Tee (Chairman) Mdm Tan Guek Ming Mr Tan Cher Liang Mr Koh Yew Hiap Mr Adrian Chan Pengee

All five members of the AC are NEDs. The AC has a majority of INEDs, including the AC Chairman. The AC members including the AC Chairman have recent and relevant accounting or related financial management expertise or experience.

None of the AC members were previous partners or directors of the Company's external auditors, Ernst & Young LLP ("EY" or "External Auditors"), within a period of two (2) years or hold any financial interest in EY.

During the year, the AC carried out its functions in accordance with its written terms of reference.

The AC meets with Management and/or the auditors of the Group on a regular basis to discuss and review:

- the audit plan of the External Auditors of the Group, the results of their examination and evaluation of the Group's systems of internal accounting controls, their independence and the non-audit services provided by them;
- (b) risk or exposure that exists and the steps Management has taken to minimise these risks to the Group;
- the Group's financial results for submission to the Board; (c)
- the assistance given by the Group's officers to the External Auditors;
- the remuneration and terms of engagement of the External Auditors; (e)
- the re-appointment or removal of the External Auditors and recommend it to the Board for obtaining approval (f) from the shareholders;
- the Group's interested person transactions in accordance with the requirements of the SGX-ST Listing Manual;
- the assurance from the Executive Chairman, Group CEO and Group CFO on the financial records and financial (h) statements;

AUDIT COMMITTEE (cont'd) Η.

- Principle 10: Establishment of AC with written terms of reference (cont'd)

- the significant financial reporting issues and judgements so as to ensure integrity of the financial statements and (i) financial results announcements relating to the financial performance of the Company;
- (i) the financial statements of the Company and the consolidated financial statements of the Group before their submission to the Board of Directors and the External Auditors' report on those financial statements;
- the adequacy and effectiveness of the Group's material internal controls, including financial, operational, compliance and IT controls as well as sanction-related risk controls and risk management systems via reviews carried out by the internal auditors;
- the audit plans of the internal auditors;
- (m) the results of their internal audit: and
- the independence, adequacy and effectiveness of the external audit results and internal audit function of the (n) Group.

Apart from the duties listed above, the AC has the authority to commission and review the findings of internal investigations into any matter where there is suspected fraud or irregularity, or failure of internal controls or infringement of any law, rule or regulation which has or is likely to have a material impact on the Group's operating results or financial position.

In performing its functions, the AC has:

- full access to and co-operation from the Management and has full discretion to invite any Director and executive officer to attend its meetings;
- (b) been given reasonable resources to enable it to discharge its duties and responsibilities properly; and
- the express authority to conduct investigation into any matters within its terms of reference. (c)

During FY2023, the AC held four meetings. The AC meets with the External Auditors without the presence of Management at least once annually.

The AC has reviewed the internal procedures set up by the Company to identify and report, and where necessary, seek approval for interested person transactions to ensure they are fair and reasonable and on arm's length basis, and with the assistance of the Management, reviewed interested person transactions. The AC is of the opinion that the internal procedures have been complied with.

The External Auditors provided regular updates and periodic briefings to the AC on changes or amendments to accounting standards to enable the members of the AC to keep abreast of such changes and its corresponding impact on the financial statements, if any.

The total fees paid to EY (including overseas EY entities) for FY2023 are as disclosed in the table below:

	US\$'000	% of total audit fees
Audit Fees	325	77.8
Non-Audit Fees	93	22.2
Total Fees Paid	418	100.0

H. AUDIT COMMITTEE (cont'd)

- Principle 10: Establishment of AC with written terms of reference (cont'd)

The AC has reviewed the non-audit services provided by the External Auditors and is satisfied with the independence of the External Auditors.

Different auditors have been appointed for some of the overseas subsidiaries. The names of these audit firms are disclosed under Note [15] of the financial statements. This matter has been reviewed by the AC and the Board and both are satisfied that these appointments did not compromise the standard and effectiveness of the audit of the Group.

The Group has complied with Rules 712 and 716 of the SGX-ST Listing Manual in relation to its external auditors.

The AC has recommended to the Board that EY be nominated for re-appointment as auditors at the forthcoming AGM of the Company.

The AC has established the Whistle-blowing policy where staff of the Group may, in confidence, raise concerns about possible improprieties in matters of financials that might have a significant impact on the Group, such as actions that may lead to incorrect financial reporting, unlawful and/or otherwise amount to serious improper conduct according to Company policy. The AC is responsible for oversight and monitoring of any whistleblowing incident. The Company ensures the identity of the whistleblower is kept confidential and will provide protection to the whistleblower against detrimental or unfair treatment.

Significant financial statement reporting matters

In the review of the Company's financial statements for FY2023, the AC considered a number of significant matters and has discussed with Management the accounting principles that were applied and their judgement of items that might affect the financial statements.

The following key audit matters impacting the financial statements were discussed with Management and the External Auditor of the Company and were reviewed by the AC:

Significant matters	How the AC reviewed these matters
Revenue recognition	The AC reviewed Management's approach and assessment of the internal controls over the recognition of revenue. The AC was satisfied that Management's approach and assessment of internal controls over revenue recognition were appropriate.
	Please refer to pages 53 to 54 of the External Auditors' report and Note 2.20 (Material accounting policy information), Note 3.2c (Significant accounting estimates and judgements) and Note 4 (Note on Revenue) of the financial statements for further details.
2. Recoverability of trade receivables	The AC considered Management's approach and methodology used in the evaluation of the Group's trade receivables for impairment. The Group determines expected credit losses for trade receivables by making debtor-specific assessment for credit-impaired debtors and using provision matrix method for outstanding trade receivables. The AC was satisfied that the approach and methodology used by Management in the process was appropriate.
	Please refer to page 54 of the External Auditors' report and Note 2.13 (Material accounting policy information), Note 3.2b (Significant accounting estimates and judgements) and Note 23 (Note on Trade Receivables) of the financial statements for further details.
3. Impairment assessment of intangible assets	The AC considered Management's approach and methodology applied to the valuation model in impairment assessment of the Group's intangible assets, including the key assumptions for growth rates, cash-flow expectations and the discount rates used. The AC was satisfied that the approach and methodology in the impairment assessment used by Management were appropriate.
	Please refer to page 55 of the External Auditors' report and Note 2.12 (Material accounting policy information), Note 3.2a (Significant accounting estimates and judgements) and Note 17 (Note on Intangible Assets) of the financial statements for further details.

AUDIT COMMITTEE (cont'd) Η.

- Principle 10.4: Internal audit function

The Group outsources its internal audit function to a professional service firm, Yang Lee & Associates ("YLA" or "Internal Auditor"). YLA is a professional services firm that specialises in the provision of internal audit, ERM and sustainability reporting advisory services. The firm was set up in year 2005 and currently maintains an outsourced internal audit portfolio of SGX-ST listed companies in distribution, manufacturing, services, food & beverage and property development industries. The Internal Auditor is guided by the International Standards for the Professional Practice of Internal Auditing (IIA Standards) issued by the Institute of Internal Auditors. YLA is a corporate member of the Institute of Internal Auditors Singapore and is staffed with professionals with knowledge and experience in internal audit, risk management and other relevant disciplines.

The Internal Auditor reports directly to the AC and internal control weaknesses identified during the internal audit reviews and the recommended corrective actions are reported to the AC periodically. The AC approves the hiring, removal, evaluation and compensation to the Internal Auditor. The Internal Auditor has unfettered access to all the Group's documents, records, properties and personnel, including access to the AC.

The AC reviews and approves the internal audit scope and plan to ensure that there is sufficient coverage of the Group's activities. It also oversees the implementation of the internal audit plan and ensures the Internal Auditor has appropriate standing and that Management provides the necessary co-operation and adequate resources to enable the Internal Auditor to perform its function.

The Internal Auditor completed two reviews during FY2023 in accordance with the internal control testing plan developed and approved by the Board under the Group's risk management framework. The findings and recommendations of the Internal Auditor, Management's responses, and Management's implementation of the recommendations have been reviewed and discussed with the AC.

The AC reviewed and confirmed that YLA is a suitable professional service firm to meet the Company's internal audit obligations, having regard to the adequacy of resources, independence and experience of the firm and the assigned engagement director, number and experience of supervisory and professional staff assigned to internal audits.

The AC meets with the Internal Auditor without the presence of Management at least once annually.

SHAREHOLDER RIGHTS AND ENGAGEMENT

- Principle 11: Shareholder rights and conduct of general meetings

The Group's corporate governance culture and awareness promotes fair and equitable treatment of all shareholders.

The Group is committed to providing shareholders with adequate, timely and sufficient information pertaining to changes in the Group's business which could have a material impact on the Company's share price.

Shareholders are given the opportunity to participate effectively and vote at general meetings of the Company where relevant rules and procedures governing the meetings are clearly communicated. A relevant intermediary may appoint more than two proxies to attend and vote at the AGM. The Company reserves the rights to allow any observers to attend its AGM.

Price sensitive information is first publicly released via SGXNet before any meeting with any group of investors or analysts. Results are announced within the mandatory period on a half yearly basis to SGX-ST. The Company also practices releasing quarterly business updates to SGX-ST.

Ī. SHAREHOLDER RIGHTS AND ENGAGEMENT (cont'd)

- Principle 11: Shareholder rights and conduct of general meetings (cont'd)

The Company treats all shareholders fairly and equitably in order to enable them to exercise shareholders' rights and have the opportunity to communicate their views on matters affecting the Company. The Company gives shareholders a balanced and understandable assessment of its performance, position and prospects.

The Company has an internal guide in determining the quantum of any dividend payable. The declaration of dividend is subject to various factors such as the Group's profitability, free cash flow and capital commitment. If the Company declares a final dividend at an annual general meeting and the dividend is approved by shareholders, it usually be paid to the shareholders within 30 days after the date of the annual general meeting.

All shareholders (except those who own the shares through nominees) of the Company will receive annual report, circulars and notices of general meeting of the Company. The notices are also advertised in newspapers and available at SGX-ST's website. The Constitution of the Company allows a member of the Company to appoint one or two proxies to attend and vote at all general meetings on his/her behalf.

Resolutions to be passed at general meetings are always separate and distinct in terms of issue so that shareholders are able to exercise their right to approve or deny the issue or motion. Shareholders can also exercise their right to vote in absentia by the use of proxies. The Company has been conducting electronic poll voting for all resolutions passed at the general meetings of shareholders for greater transparency in the voting process. Shareholders or their proxies are briefed by the appointed polling agent on the poll voting procedures at the AGM. The appointed scrutineer will ensure that the poll process is properly carried out and the counting of the votes is verified by the scrutineer.

The Chairmen of the AC, NC and RC are present and available to address questions at the AGM. The External Auditors shall be present to assist the Directors in addressing any relevant queries by shareholders.

The Company Secretary prepares minutes of general meetings, which incorporates substantial comments or queries questions from shareholders and responses from the Board and the Management, where relevant. The minutes of general meetings will be published on the SGXNet within one (1) month from the date of the meeting. The Company also makes available minutes of general meetings to shareholders upon their requests.

2024 AGM and EGM

The Company will hold its upcoming AGM and EGM physically to engage with its shareholders.

- Principle 12: Engagement with shareholders

The Company's substantial shareholders including the institutional shareholder whose shareholding exceeds 5% other than the Controlling shareholders are shown in the Statistics of Shareholding on page 139 of the annual report.

The Company has in place an Investor Relations ("IR") policy outlining the principles and practices adopted in the course of its IR activities, including communication with shareholders and the investment community. The policy reflects avenues for communication between shareholders and the Company, including shareholders' meetings, the Company's annual report and sustainability report, the information available on the Company's website, results announcements, meetings with analysts and media, and describes how shareholders may contact the Company should they have questions. The policy thus allows for an ongoing exchange of views with shareholders, thereby promoting timely, effective and transparent communication.

J. MANAGING STAKEHOLDER RELATIONSHIPS

- Principle 13: Engagement with stakeholders

The Company's key stakeholders are listed in its Sustainability Report. They are the Company's shareholders, its employees and workers, its consumers, its suppliers and business partners, communities, government and regulators, and its financiers.

The Company recognises the importance of developing and growing our employees and is committed to ensure that all learning, training and development activities and programmes are made available to all our full-time employees. The Company encourages our employees to pursue relevant training programmes to build up their competencies and for career development opportunities.

The type of training and development programmes extended to our employees include new employee induction programme, On-the-Job training, in-house training, external training, management/leadership development, seminar & conferences, technical skill training, workplace health and safety training and etc. In addition, the company provides professional memberships to employees for their self-development and to stay abreast with the latest development in their professional fields.

The Sustainability Report also outlines how relationships with these key stakeholders are managed.

The Company has a Stakeholder Engagement Policy in place. The policy shows how the Company engages its key stakeholders regularly through various channels to understand their key interests and needs and expectations and respond promptly to their concerns. Stakeholders can communicate or write to the Company via its corporate website.

The Group's other policies including the Board Diversity Policy, the IR Policy and Whistle-blowing Policy facilitate the Group's engagement with its key stakeholders. The Sustainability Report outlines the Group's policies, practices, performance and targets in relation to its Economic and Environmental, Social and Governance activities. Developed with reference to the Global Reporting Initiative Standards 2016 (Core option), the Group endeavours to communicate how sustainability is embedded in its business practices and value chain across its operations in the report.

The Board is supported by a Sustainability Steering Committee chaired by the NED, Mr Ong Kian Min. The Sustainability Committee comprises two board members, Group Executive Chairman, Group CFO and COO. The Sustainability Steering Committee provides direction and targets and, lead and co-ordinate the annual reporting effort by the Sustainability Working Committee.

The Group has commenced an internal review process for its sustainability reporting and prioritised the gaps identified for the sustainability working team to follow up for closure over the next couple of years. At the same time, relevant TCFD factors were identified for qualitative analysis this year.

The Sustainability Report also covers amongst others:

- (a) the Company's working emphasis to ensure food safety for consumers
- (b) the safety, health and environment policy for the Group's employees
- (c) the training and development plan for employees
- (d) the Company's initiatives and effort to employ eco-friendly and sustainable value chain process
- (e) the Company's outreach and interaction with the relevant communities
- (f) the Company's zero tolerance policy towards fraud, bribery and corruption.

Detailed information on the Group's efforts on sustainability management in FY2023 will be disclosed in the Sustainability Report for FY2023. The Company will comply with Rule 711A of the SGX-ST Listing Manual and targets to issue its Sustainability Report for FY2023 on a standalone basis within the timeline stipulated by the SGX-ST. It will be published on the Company's corporate website and made available on the SGXNet.

SUPPLEMENTARY INFORMATION FOR THE FINANCIAL YEAR ENDED 31 DECEMBER 2023 (SGX-ST LISTING MANUAL REQUIREMENTS)

Dealing in Securities (i)

The Company has in place an internal policy prohibiting share dealings by Directors and officers of the Group while in possession of unpublished material or price sensitive information during the period commencing one month prior to the announcement of the Company's half year and annual financial results and two weeks before the announcement of its 1st quarter and 3rd quarter business updates announcements and ending on the date of the announcement of the relevant results or business updates. Directors and officers of the Group are expected to observe the insider trading laws at all times even when dealing in securities within the permitted trading period.

The Directors and officers of the Group are strongly discouraged to deal in the Company's securities on short-term considerations.

During FY2023, the Company has complied with the best practices on dealing in securities in accordance with Rule 1207(19) of the SGX-ST Listing Manual.

(ii) **Material Contracts**

Other than those disclosed in the financial statements, the Group did not enter into any material contracts involving interests of the Directors or Controlling shareholders and no such material contracts still subsist at the end of the financial year.

(iii) Risk Management Policies and Processes

Operating in Emerging Markets

The Group's sales are generated mainly from developing countries where economic, social, political and regulatory frameworks are less developed, resulting in uncertainties that could have a direct or indirect impact on sales and profitability.

The Group is also subject to changes in policies by the government of these countries, which may have an impact through (i) changes in laws and regulations; (ii) changes in custom and import tariff; (iii) restrictions on currency conversions and remittances; and (iv) the stability of the banking system.

The Group and its in-country teams constantly monitor ongoing macro environment of key markets to identify potential areas of problems and develop suitable strategies around them, including the possibility of rationalising some business operations if the situation warrants.

The Group maintains an internal control system which includes policies and procedures and information systems to mitigate this risk.

Foreign Exchange Exposure

The Group has transactional currency exposures arising from sales, purchases or operating costs by operating units in currencies other than the unit's functional currency.

The Group maintains an internal control and monitoring system which includes policies and procedures and information systems to mitigate this risk.

The Group closely monitors its macro operating environment and will consider entering into appropriate hedging transactions to mitigate the exchange risk exposure, if necessary.

SUPPLEMENTARY INFORMATION FOR THE FINANCIAL YEAR ENDED 31 DECEMBER 2023 (cont'd) (SGX-ST LISTING MANUAL REQUIREMENTS) (cont'd)

(iii) Risk Management Policies and Processes (cont'd)

Credit Risk of Customers

In the normal course of its business, the Group extends credit terms to its customers, primarily to those located in developing countries. In the event of any significant devaluation or depreciation of the currencies of these markets or if any major customer encounters financial difficulties, the Group would be exposed to the risk of non-collectability of some of its trade receivables.

The Group maintains an internal control system which includes policies and procedures and information systems to mitigate this risk.

Under its credit policy, credit evaluations are performed for new customers and ongoing evaluation is also performed for existing customers. Other key mitigating controls include credit limits established, regular review and follow up on trade receivables ageing.

Dependence on Key Personnel

The EDs and the country/general managers in the Group's key markets have contributed significantly to the success of the Group. The loss of the services of any one of these key personnel without suitable replacement will adversely affect the Group's operations and financial performance.

The Group maintains an internal control system which includes measures on human resources, policies and procedures and information systems to mitigate this risk.

The Group has implemented remuneration packages aimed at retaining existing personnel and conducts regular performance reviews to reward key management personnel who contribute to the success of the Group.

Investment Risk

In the normal course of its business, the Group may invest in setting up new businesses or production plants and by way of acquisition of existing businesses. Investments in unfamiliar territories, new businesses or products could carry a high risk of failure due to a lack of visibility and knowledge of the business nature and market. Besides the initial capital, the Group may also have to support the new investments financially post acquisition.

The Group maintains an internal control system which includes policies and procedures and information systems to mitigate this risk.

Under its investment policy, a delegation of authority matrix is established for approval of different levels of investments. Due diligence exercises are conducted prior to acquisition and exposure to investment risk is monitored through regular reporting to Management and the Board on investment performance.

Information Technology Risk

The Group has implemented IT management controls and security controls so as to ensure an appropriate level of security awareness at all times by users of the Group's IT systems.

The Group has also put in place appropriate policies and control procedures to manage the risk of data privacy breaches.

SUPPLEMENTARY INFORMATION FOR THE FINANCIAL YEAR ENDED 31 DECEMBER 2023 (contd) (SGX-ST LISTING MANUAL REQUIREMENTS) (cont'd)

(iii) Risk Management Policies and Processes (cont'd)

Sanctions-related Risk

The Group may be, or may become expose to various sanctions-related risks through various means such as sanctionsrelated law or regulation.

The Group has in place adequate and effective internal controls, where practicable, to monitor, address and mitigate sanctions-related risk.

(iv) Interested Person Transactions

Interested person transactions ("IPT") carried out during the financial year which falls under Chapter 9 of the SGX-ST Listing Manual are as follows:

Listing Manual are as follows:-					
		Aggregate value of all IPT during the financial year under review (excluding transactions less than \$100,000 and transactions conducted under shareholder's mandate pursuant to Rule 920) Aggregate value of IPT conducted und shareholder's mandate pursuant to Rule 920)			ted under 's mandate o Rule 920 ansactions
		2023	2022	2023	2022
Name of interested person	Nature of relationship	US\$'000	US\$'000	US\$'000	US\$'000
a) Triple Ace Ventures Limited and its subsidiaries	Companies associated to Mr Sudeep Nair (Group CEO and ED)				
 Payment of lease liabilitie 	es .	1,479	2,047	_	
b) UDI Marketing Sdn Bhd- Sales of goods	Company associated to Universal Integrated Corporation Consumer Products Pte Ltd (Controlling Shareholder)	621	952	-	
c) PT Indokemika Jayatama	Company associated to Universal Integrated Corporation Consumer Products Pte Ltd (Controlling Shareholder)				
 Sales of goods 		1,100	784		
d) Ever Resources International (Hong Kong) Limited	Company associated to Universal Integrated Corporation Consumer Products Pte Ltd (Controlling Shareholder)	F F40	2242		
 Purchase of goods 		5,518	3,343		

ADDITIONAL INFORMATION ON DIRECTORS SEEKING RE-APPOINTMENT

Pursuant to Rule 720(6) of the Listing Manual of the SGX-ST, the information relating to the Directors who are seeking re-appointment at the forthcoming Annual General Meeting of the Company, as set out in Appendix 7.4.1 to the Listing Manual of the SGX-ST is set out below:

Name	Tan Cher Liang (INED)	Ong Kian Min (NED)	Adrian Chan Pengee (INED)
Date of appointment	24 April 2020	8 April 2000	1 January 2022
Date of last re-appointment	26 April 2021	26 April 2021	22 April 2022
Age	72	63	59
Country of principal residence	Singapore	Singapore	Singapore
The Board's comments on the re-appointment	Based on the recommendation of the NC, the Board (save for Mr Tan Cher Liang who abstained from deliberating his own re-election) proposes to the Company's shareholders to approve the re-election of Mr Tan as a Director. Mr Tan will remain Chairman of NC and member of AC and RC.	Based on the recommendation of the NC, the Board (save for Mr Ong Kian Min who abstained from deliberating his own re-election) proposes to the Company's shareholders to approve the re-election of Mr Ong as a Director. Mr Ong will remain member of the NC.	Based on the recommendation of the NC, the Board (save for Mr Chan who abstained from deliberating his own re-election) proposes to the Company's shareholders to approve the re-election of Mr Chan as a Director. Mr Chan will remain Chairman of RC and member of AC and NC.
Whether the appointment is executive, and if so, the area of responsibility	Non-Executive	Non-Executive	Non-Executive
Job title (e.g. Lead ID, AC Chairman, AC Member etc.)	INED and Chairman of NC and member of AC and RC	NED and member of the NC	INED, Chairman of RC and member of AC and NC
Professional qualifications	Fellow of The Association of Certified & Chartered Accountants (UK)	Bachelor of Laws (Hons)(Ext), University of London, UK Bachelor of Science (Hons), Imperial College of Science & Technology,	Bachelor of Laws (Honours) from National University of Singapore
Working experience and	Held Directorship in various public	London, UK From October 2000 to present:	Head of Corporate Department &
occupation(s) in the past 10 years	listed companies, private and non- profit making companies	Consultant, Drew & Napier LLC From January 2010 to present: Executive Director, Kanesaka Sushi Private Limited	Senior Partner at Lee & Lee Advocates & Solicitors
Shareholding interest in the listed issuer and its subsidiaries	Nil	1,020,000 (direct interest)	Nil
Any relationship (including immediate family relationships) with any existing director, existing executive director, the issuer and/ or substantial shareholder of the listed issuer or of any of its principal subsidiaries	None	None	None
Conflict of interest (including any competing business)	No	No	No
Undertaking (in the format set out in Appendix 7.7) under Rule 720(1) has been submitted to the Company		Yes	Yes

ADDITIONAL INFORMATION ON DIRECTORS SEEKING RE-APPOINTMENT (cont'd) Other principal commitments including directorships

Name	Tan Cher Liang (INED)	Ong Kian Min (NED)	Adrian Chan Pengee (INED)
Past (for the last 5 years)	Independent Director, Ezra Holdings Ltd	Breadtalk Group Limited Penguin International Ltd GMG Global Ltd Hupsteel Limited Jaya Holdings Limited One Eternity Foundation Company Limited Alpha Advisory Pte. Ltd. GPTW Institute (Singapore) Pte. Ltd. OUE Hospitality REIT Management Pte. Ltd.	Accounting and Corporate Regulatory Authority Nobel Design Holdings Ltd Yoma Strategic Holdings Ltd AEM Holdings Ltd
Present	Advisor, Boardroom Pte Ltd Independent Director, IPC Corporation Ltd Independent Director, Hiap Seng Industries Limited Independent Chairman, Jumbo Group Limited Independent Director, Kingsmen Creatives Ltd Independent Chairman, Vibrant Group Ltd Independent Director, Wilton Resources Corp Ltd Director, D S Lee Foundation Director, D S Lee Singapore General Pte Ltd Director, D S Lee Specialists Group Pte Ltd Director, Deli Sumatra Legacy Co Pte Ltd Director, DSLSG Investment Co Pte Ltd Director, E-Bridge Pre-School Pte Ltd Director, EtonHouse Community Fund Ltd Director, Grand Hotel SG Legacy Pte Ltd Trustee, Kwan Im Thong Hood Cho Temple Director, The Nyalas Rubber Estates Limited	Independent Director, YHI International Limited Director, JEKKA-MOLLE Pte. Ltd. Director, Kanesaka Sushi Private Limited Director, QEnergy Pte Ltd Independent Director, OUE Hospitality Trust Management Pte. Ltd. Non-executive Deputy Chairman and Independent Director, Silverlake Axis Ltd Independent Director, OUE REIT Management Pte. Ltd.	Shared Services For Charities Limited Hong Fok Corporation Limited Azalea Asset Management Pte. Ltd. Want Want Holdings Ltd Best World International Limited First Reit Management Limited Singapore Institute of Directors Singapore Management University's Enterprise Board Keppel Infrastructure Fund Management Pte Ltd

Information required pursuant to Listing Rule 704(7)

Name	Tan Cher Liang (INED)	Ong Kian Min (NED)	Adrian Chan Pengee (INED)
(a) Whether at any time during the last 10 years, an application or a petition under any bankruptcy law of any jurisdiction was filed against him or against a partnership of which he was a partner at the time when he was a partner or at any time within 2 years from the date he ceased to be a partner?	No	No	No
(b) Whether at any time during the last 10 years, an application or a petition under any law of any jurisdiction was filed against an entity (not being a partnership) of which he was a director or an equivalent person or a key executive, at the time when he was a director or an equivalent person or a key executive of that entity or at any time within 2 years from the date he ceased to be a director or an equivalent person or a key executive of that entity, for the winding up or dissolution of that entity or, where that entity is the trustee of a business trust, that business trust, on the ground of insolvency?	No	No	No
(c) Whether there is any unsatisfied judgement against him?	No	No	No
(d) Whether he has ever been convicted of any offence, in Singapore or elsewhere, involving fraud or dishonesty which is punishable with imprisonment, or has been the subject of any criminal proceedings (including any pending criminal proceedings of which he is aware) for such purpose?	No	No	No
(e) Whether he has ever been convicted of any offence, in Singapore or elsewhere, involving a breach of any law or regulatory requirement that relates to the securities or futures industry in Singapore or elsewhere, or has been the subject of any criminal proceedings (including any pending criminal proceedings of which he is aware) for such breach?	No	No	No

ADDITIONAL INFORMATION ON DIRECTORS SEEKING RE-APPOINTMENT (cont'd)

Information required pursuant to Listing Rule 704(7) (cont'd)

Name	Tan Cher Liang (INED)	Ong Kian Min (NED)	Adrian Chan Pengee (INED)
(f) Whether at any time during the last 10 years, judgement has been entered against him in any civil proceedings in Singapore or elsewhere involving a breach of any law or regulatory requirement that relates to the securities or futures industry in Singapore or elsewhere, or a finding of fraud, misrepresentation or dishonesty on his part, or he has been the subject of any civil proceedings (including any pending civil proceedings of which he is aware) involving an allegation of fraud, misrepresentation or dishonesty on his part?	No	No	No
(g) Whether he has ever been convicted in Singapore or elsewhere of any offence in connection with the formation or management of any entity or business trust?	No	No	No
(h) Whether he has ever been disqualified from acting as a director or an equivalent person of any entity (including the trustee of a business trust), or from taking part directly or indirectly in the management of any entity or business trust?	No	No	No
(i) Whether he has ever been the subject of any order, judgement or ruling of any court, tribunal or governmental body, permanently or temporarily enjoining him from engaging in any type of business practice or activity?	No	No	No
(j) Whether he has ever, to his knowledge, been concerned with the management or conduct, in Singapore or elsewhere, of the affairs of:	Yes. Mr Tan Cher Liang has been an Independent Director of Vibrant Group Limited ("VGL") since 5 November 2003. A special auditor was appointed on 21 August 2018 to investigate into	No	No, except that Mr Chan was a director of Best World International Limited when it was investigated by the
(i) any corporation which has been investigated for a breach of any law or regulatory requirement governing corporations in Singapore or elsewhere; or (ii) any entity (not being a corporation) which has been investigated for a breach of any law	irregularities as well as the assets and accounting records of Blackgold International Holdings Pty Ltd ("Blackgold") and its subsidiaries (collectively, "Blackgold Group"). Blackgold was listed on the Australian Securities Exchange ("ASX") in 2011 and became VGL's wholly-owned subsidiary following VGL's acquisition in July 2017 and delisted from ASX thereafter.		Singapore Exchange Limited for a breach of Rule 703(1)(a) of the SGX-ST Listing Manual for failing to disclose the group's involvement in the operations of one of its major customers, Changsha Best Commodity Trading Co., which was material information concerning the group necessary to be disclosed to avoid the establishment of a false market in the company's securities. Mr Chan was a non-executive independent director of AEM
or regulatory requirement governing such entities in Singapore or elsewhere; or (iii) any business trust which has been investigated for a breach of any law or regulatory requirement governing business trusts in Singapore or elsewhere; or	On 14 August 2020, the SGX-ST issued a Regulatory announcement after its review of the special report received on 24 January 2019 which uncovered (i) potential significant misstatements in Blackgold Group's financial statements and (ii) Blackgold management may have potentially falsified accounting records and announced false		
(iv) any entity or business trust which has been investigated for a breach of any law or regulatory requirement that relates to the securities or futures industry in Singapore or elsewhere, in connection with any matter occurring or arising during that period when he was so concerned with the entity or business trust?	financial statements on the ASX where Blackgold was listed. In the announcement, the SGA-ST stated that (a) it has reported the accounting irregularities in Blackgold Group and conduct of Blackgold's statutory auditors to the accounting authorities and (b) it is concerned about the findings relating to Blackgold management and therefore requires SGX-ST companies to consult it before the appointment of Blackgold management as a Director or key management.		Holdings Limited, a listed company in Singapore, which announced in May 2007 that seven of its employees (including the then Chief Executive Officer) were under investigation by the CPIB and he had assisted the CPIB in their investigations. The then Chief Executive Officer was eventually charged and convicted for
	Mr Tan was at no time a subject of the special audit. Mr Tan, together with his fellow members of the audit committee and board of directors of VGL, oversaw the special audit.		corruption in 2012.
(k) Whether he has been the subject of any current or past investigation or disciplinary proceedings, or has been reprimanded or issued any warning, by the Monetary Authority of Singapore or any other regulatory authority, exchange, professional body or government agency, whether in Singapore or elsewhere?	No	No	No

Financial Statements

• LIVE Singapore

Financial Statement Report

Page 46

Directors' Statement

Page 53

Independent Auditor's Report

Page 58

Consolidated Income Statement

Page 59

Consolidated Statement of Comprehensive Income

Page 60

Balance Sheets

Page 62

Statements of Changes in Equity

Page 66

Consolidated Cash Flow Statement

Page 68

Notes to the Financial Statements

The directors are pleased to present their statement to the members together with the audited consolidated financial statements of Food Empire Holdings Limited (the "Company") and its subsidiaries (collectively, the "Group") and the balance sheet and statement of changes in equity of the Company for the financial year ended 31 December 2023.

OPINION OF THE DIRECTORS

In the opinion of the directors,

- the consolidated financial statements of the Group and the balance sheet and statement of changes in equity of the Company are drawn up so as to give a true and fair view of the financial position of the Group and of the Company as at 31 December 2023 and the financial performance, changes in equity and cash flows of the Group and changes in equity of the Company for the year ended on that date; and
- at the date of this statement there are reasonable grounds to believe that the Company will be able to pay its debts as and when they fall due.

DIRECTORS

The Directors of the Company in office at the date of the statement are:

Tan Wang Cheow Sudeep Nair Tan Guek Ming Koh Yew Hiap Ong Kian Min Tan Cher Liang Saw Meng Tee Adrian Chan Pengee

ARRANGEMENTS TO ENABLE DIRECTORS TO ACQUIRE SHARES AND DEBENTURES

Except for the Food Empire Holdings Limited Share Option Scheme (the "2012 Option Scheme" and "2022 Option Scheme") and the Food Empire Holdings Limited Performance Share Plan (the "2022 Award Plan"), neither at the end of nor at any time during the financial year was the Company a party to any arrangement whose objects are, or one of whose objects is, to enable the Directors of the Company to acquire benefits by means of the acquisition of shares or debentures of the Company or any other body corporate.

For the financial year ended 31 December 2023

DIRECTORS' INTERESTS IN SHARES AND DEBENTURES

The following directors of the Company, who held office at the end of the financial year, had, according to the register of directors' shareholdings required to be kept under Section 164 of the Singapore Companies Act 1967, an interest in shares and share options of the Company, as stated below:

	Shares held of the D At the			ngs in which re deemed n interest	Shares held in the name of the Directors As at	Shareholdings in which Directors are deemed to have an interest As at
Name of Director	beginning of the year	At the end of the year	beginning of the year	At the end of the year	21 January 2024	21 January 2024
The Company Ordinary shares						
-			120 914 600	115 014 600		115 014 600
Tan Wang Cheow	F 700 000	F 700 000	120,814,600	115,814,600	F 700 000	115,814,600
Sudeep Nair	5,700,000	5,700,000	60,076,399	60,076,399	5,700,000	60,076,399
Tan Guek Ming	27,547,400	27,547,400	93,267,200	88,267,200	27,547,400	88,267,200
Ong Kian Min	820,000	920,000	_	_	920,000	_
						Share options held in the
				Share option	ns held in the	name of the
					ne Directors	Directors
				At the		As at
				beginning	At the end	21 January
Name of Director				of the year	of the year	2024
The Company Options to subscribe for ordinal 8 March 2014 to 7 March 2023						
Sudeep Nair				1,500,000	-	-
Options to subscribe for ordina 16 March 2019 to 15 March 20						
Sudeep Nair				1,500,000	1,500,000	1,500,000
Ong Kian Min ⁽¹⁾				100,000	-	_
511g 111a11 111111				100,000		
Options to subscribe for ordinal 15 March 2020 to 14 March 20						
Sudeep Nair				1,500,000	1,500,000	1,500,000
Ong Kian Min (2)				100,000	100,000	100,000
Ong Man Willi				100,000	100,000	100,000
Options to subscribe for ordina 6 March 2021 to 5 March 2030						
Sudeep Nair				1,500,000	1,500,000	1,500,000
Ong Kian Min (3)				100,000	100,000	100,000
Saw Meng Tee (3)				100,000	100,000	100,000
55 meng 100				.00,000	.00,000	. 50,000

DIRECTORS' INTERESTS IN SHARES AND DEBENTURES (cont'd)

	Share options name of the		Share options held in the name of the Directors
Name of Director	At the beginning of the year	At the end	As at 21 January 2024
The Company Options to subscribe for ordinary shares exercisable from 1 June 2023 to 31 May 2027 at S\$0.536 per share	,	j	
Adrian Chan Pengee Ong Kian Min Saw Meng Tee Tan Cher Liang	50,000 50,000 50,000 50,000	50,000 50,000 50,000 50,000	50,000 50,000 50,000 50,000
Options to subscribe for ordinary shares exercisable from 1 June 2024 to 31 May 2028 at S\$1.004 per share			
Adrian Chan Pengee Ong Kian Min Saw Meng Tee Tan Cher Liang Options to subscribe for ordinary shares expire on 15 March 2023. Options to subscribe for ordinary shares expire on 14 March 2024. Options to subscribe for ordinary shares expire on 5 March 2025.	- - -	50,000 50,000 50,000 50,000	50,000 50,000 50,000 50,000
options to subscribe for ordinary shares expire on a march 2023.	Share options name of the	Directors	Share options held in the name of the Directors
Name of Director	At the beginning of the year		As at 21 January 2024
Share awards granted based on the performance conditions from 1 June 2022 to 31 December 2024			
Sudeep Nair	657,211	657,211	657,211
Share awards granted based on the performance conditions from 1 January 2023 to 31 December 2025			
Sudeep Nair	-	632,771	632,771
Share awards granted based on the performance conditions from 1 January 2024 to 31 December 2026			
Sudeep Nair	-	-	357,718

By virtue of Section 7 of the Singapore Companies Act 1967, Mr Tan Wang Cheow and Mdm Tan Guek Ming are deemed to have an interest in the Company's subsidiaries at the end of the financial year.

Except as disclosed in this statement, no director who held office at the end of the financial year had interests in shares, share options, warrants or debentures of the Company, or of related corporations, either at the beginning of the financial year, or date of appointment if later, or at the end of the financial year, nor as at 21 January 2024.

SHARE OPTIONS

The Food Empire Holdings Limited Share Option Scheme (the "2012 Option Scheme") was approved and adopted at an Extraordinary General Meeting of the Company held on 27 April 2012, which has since expired on 22 April 2022.

The Food Empire Holdings Limited Share Option Scheme (the "2022 Option Scheme") was approved and adopted at an Extraordinary General Meeting of the Company held on 22 April 2022.

The 2012 Option Scheme and 2022 Option Scheme are administered by the Remuneration Committee ("RC").

The aggregate number of shares which may be issued or transferred pursuant to 2012 Options Scheme and 2022 Option Scheme, when aggregated with the aggregate number of shares that are granted under any other share option schemes or share plans of the Company, shall not exceed fifteen per cent (15%) of the total number of all issued shares (excluding Shares held by the Company as treasury shares and subsidiary holdings, if any) on the day preceding that date.

Unissued shares under 2012 Option Scheme and 2022 Option Scheme

Unissued shares of the Company under the 2012 Option Scheme and 2022 Option Scheme at the end of the financial year were as follows:

	Number of holders at year end	Number	Number of options granted during the financial year	Number of options lapsed during the financial year	Number of options exercised during the financial year	Number of options outstanding at 31.12.2023	Exercise price per share S\$	Exercise period
2012 Option Scheme	?							
2013 Options	-	2,930,000	-	(1,500,000)	(1,430,000)	-	0.669	8 March 2014 to 7 March 2023
2016 Options	4	680,000	-	-	(250,000)	430,000	0.308	4 July 2017 to 3 July 2026
2017 Options	6	550,000	-	-	-	550,000	0.693	23 May 2018 to 22 May 2027
2018 Options	8	3,650,000	-	-	(400,000)	3,250,000	0.679	16 March 2019 to 15 March 2028
2019 Options	16	4,090,000	-	-	(160,000)	3,930,000	0.556	15 March 2020 to 14 March 2029
2020 Options	18	4,640,000	-	-	(60,000)	4,580,000	0.667	6 March 2021 to 5 March 2030
		16,540,000		(1,500,000)	(2,300,000)	12,740,000		
2022 Option Scheme	?							
2022 Options	19	3,450,000	-	-	(80,000)	3,370,000	0.536	1 June 2023 to 31 May 2032
2023 Options	20	_	3,300,000	_	_	3,300,000	1.004	1 June 2024 to 31 May 2033
		3,450,000	3,300,000		(80,000)	6,670,000		
		19,990,000	3,300,000	(1,500,000)	(2,380,000)	19,410,000		

SHARE OPTIONS (cont'd)

Unissued shares under 2012 Option Scheme and 2022 Option Scheme (cont'd)

The options granted to Directors of the Company and participants who received 5% or more of the total number of options available under the 2012 Option Scheme and 2022 Option Scheme are as follows:

Name of Director	Aggregate options granted since commencement of 2012 Option Scheme and 2022 Option Scheme to end of financial year	Aggregate options exercised since commencement of 2012 Option Scheme and 2022 Option Scheme to end of financial year	Aggregate options lapsed/cancelled since commencement of 2012 Option Scheme and 2022 Option Scheme to end of financial year	Aggregate options outstanding as at end of financial year
2012 Option Scheme				
Saw Meng Tee	100,000	_	-	100,000
Ong Kian Min	500,000	(200,000)	(100,000)	200,000
Sudeep Nair	7,500,000	(1,500,000)	(1,500,000)	4,500,000
2022 Option Scheme				
Adrian Chan Pengee	100,000	-	-	100,000
Ong Kian Min	100,000	-	-	100,000
Saw Meng Tee	100,000	-	-	100,000
Tan Cher Liang	100,000	-	-	100,000

Since the commencement of the 2012 Option Scheme and 2022 Option Scheme till the end of the financial year:

- 26,350,000 options were granted for 2012 Option Scheme
- 6,750,000 options were granted for 2022 Option Scheme
- No options had been granted to the controlling shareholders of the Company or their associates
- No options had been granted to the Directors appointed by the controlling shareholders
- No options that entitle the holder to participate, by virtue of the options, in any share issue of any other corporation had been granted
- No participant other than Mr Sudeep Nair has been granted 5% or more of the total options available under the 2012 Option Scheme

Except as disclosed above, there were no unissued shares of the Company or its subsidiaries under options as at the end of the financial year. There are no options granted at a discount during the financial year.

Performance Share Plan

The Food Empire Holdings Limited Performance Share Plan (the "2022 Award Plan") was approved and adopted at an Extraordinary General Meeting of the Company held on 22 April 2022.

The 2022 Award Plan is administered by the Remuneration Committee ("RC").

The total number of shares over which the RC may grant new awards on any date, when aggregated with:

- (a) the total number of new shares allotted and issued and/or to be allotted and issued and issued shares (including treasury shares) delivered and/or to be delivered, pursuant to Awards already granted under the Plan;
- (b) the total number of shares subject to any other share option schemes or share plans of the Company

shall not exceed fifteen per cent (15%) of the total number of issued shares (excluding shares held by the Company as treasury shares and subsidiary holdings, if any) on the date preceding the date of the relevant new Award.

Unvested shares under 2022 Award Plan

Unvested shares of the Company under the 2022 Award Plan at the end of the financial year were as follows:

	Number of share awards holders at year end	Balance as at 1.1.2023	Number of shares awards granted during the financial year	Number of shares awards vested during the financial year	Number of shares awards not cancelled during the financial year	Balance as at 31.12.2023	Performance condition period
2022 Award Plan							
2022 Share Awards	1	657,211	-	-	-	657,211	1 June 2022 to 31 December 2024
2023 Share Awards	1	-	632,771	-	-	632,771	1 January 2023 to 31 December 2025
	_	657,211	632,771	_	_	1,289,982	

The share awards granted to Directors of the Company under the 2022 Award Plan are as follows:

Name of Director	Aggregate number of	Aggregate number of	Aggregate number of
	share awards granted since	share awards vested since	shares awards cancelled
	commencement of 2022	commencement of 2022	since commencement of 2022
	Award Plan to end of the	Award Plan to end of the	Award Plan to end of
	financial year	financial year	financial year
2022 Award Plan Sudeep Nair	1,289,982	-	-

Since the commencement of the 2022 Award Plan till the end of the financial year:

• 1,289,982 share awards were granted for 2022 Award Plan

AUDIT COMMITTEE

The Audit Committee carried out its functions in accordance with Section 201B (5) of the Singapore Companies Act 1967. The functions performed by the Audit Committee are detailed in the Report on Corporate Governance.

AUDITOR

Ernst & Young LLP have expressed their willingness to accept re-appointment as auditors.

On behalf of the Board of Directors,

Tan Wang Cheow Sudeep Nair

Director Director

Singapore 20 March 2024

For the financial year ended 31 December 2023

INDEPENDENT AUDITOR'S REPORT TO THE MEMBERS OF FOOD EMPIRE HOLDINGS LIMITED

REPORT ON THE AUDIT OF THE FINANCIAL STATEMENTS

Opinion

We have audited the financial statements of Food Empire Holdings Limited (the "Company") and its subsidiaries (collectively, the "Group"), which comprise the balance sheets of the Group and the Company as at 31 December 2023, the statements of changes in equity of the Group and the Company and the consolidated income statement, consolidated statement of comprehensive income and consolidated cash flow statement of the Group for the year then ended, and notes to the financial statements, including material accounting policy information.

In our opinion, the accompanying consolidated financial statements of the Group, the balance sheet and the statement of changes in equity of the Company are properly drawn up in accordance with the provisions of the Companies Act 1967 (the "Act") and Singapore Financial Reporting Standards (International) (SFRS(I)) so as to give a true and fair view of the consolidated financial position of the Group and the financial position of the Company as at 31 December 2023 and of the consolidated financial performance, consolidated changes in equity and consolidated cash flows of the Group and changes in equity of the Company for the year ended on that date.

Basis for Opinion

We conducted our audit in accordance with Singapore Standards on Auditing (SSAs). Our responsibilities under those standards are further described in the Auditor's Responsibilities for the Audit of the Financial Statements section of our report. We are independent of the Group in accordance with the Accounting and Corporate Regulatory Authority (ACRA) Code of Professional Conduct and Ethics for Public Accountants and Accounting Entities (ACRA Code) together with the ethical requirements that are relevant to our audit of the financial statements in Singapore, and we have fulfilled our other ethical responsibilities in accordance with these requirements and the ACRA Code. We believe that the audit evidence we have obtained is sufficient and appropriate to provide a basis for our opinion.

Key audit matters

Key audit matters are those matters that, in our professional judgement, were of most significance in our audit of the financial statements of the current period. These matters were addressed in the context of our audit of the financial statements as a whole, and in forming our opinion thereon, and we do not provide a separate opinion on these matters.

We have fulfilled our responsibilities described in the Auditor's responsibilities for the audit of the financial statements section of our report, including in relation to these matters. Accordingly, our audit included the performance of procedures designed to respond to our assessment of the risks of material misstatement of the financial statements. The results of our audit procedures, including the procedures performed to address the matters below, provide the basis for our audit opinion on the accompanying financial statements.

Revenue recognition 1.

We refer to Note 2.20 (Material accounting policy information), Note 3.2c (Significant accounting estimates and judgements) and Note 4 (Note on Revenue).

Revenue is measured taking into account of discounts and rebates earned by customers on the Group's sales, which give rise to variable consideration under SFRS(I) 15. Variable consideration is estimated and is recognised as revenue to the extent that it is highly probable that a significant reversal in revenue recognised up-to-date will not occur when the discount and rebate amounts are subsequently finalised. In addition, due to the multitude and variety of contractual terms across the Group's operating markets, the estimation of variable consideration arising from discounts and rebates is considered to be complex and judgemental. As such, we considered this to be a key audit matter.

For the financial year ended 31 December 2023

INDEPENDENT AUDITOR'S REPORT TO THE MEMBERS OF FOOD EMPIRE HOLDINGS LIMITED (contd)

REPORT ON THE AUDIT OF THE FINANCIAL STATEMENTS (cont'd)

Key audit matters (cont'd)

1. Revenue recognition (cont'd)

As part of our audit procedures, we evaluated the appropriateness of the Group's revenue recognition accounting policies. We obtained an understanding of the revenue recognition process, performed a walkthrough of the significant class of transactions and evaluated the design of the relevant internal controls for effectiveness. We also tested the effectiveness of the management's internal controls over the timing of the revenue recognition and gross or net presentation of revenue. In addition, we read significant sales contracts and revenue arrangements, and performed inquiries of management to understand the potential impact of the various terms on revenue recognition, and to also determine if the arrangement is appropriately identified as a contract in accordance with SFRS(I) 15.

In respect of discounts and rebates and the relating variable consideration recognised during the year, we checked to the terms of agreements and other supporting documents. We assessed the appropriateness of the method used and the reasonableness of data and assumptions used such as historical experience and purchasing patterns in the estimation of variable consideration and determination of the amount of revenue to be recognised. We also assessed the adequacy of disclosures in Note 2.20.

Recoverability of trade receivables

We refer to Note 2.13 (Material accounting policy information), Note 3.2b (Significant accounting estimates and judgements) and Note 23 (Note on Trade Receivables).

Trade receivable balances of US\$38,161,000 are significant to the Group as they represented 13.0% of the Group's net assets as at 31 December 2023. The collectability of trade receivables is a key element of the Group's working capital management, which is managed on an ongoing basis by management. The Group determines expected credit losses for trade receivables by making debtor-specific assessment for credit-impaired debtors and using provision matrix method for the remaining group of debtors. In determining the estimated credit loss allowance for the Group's trade receivables as at year end, management had considered various factors such as the age of the outstanding balances, historical payment and credit loss patterns over an appropriate period, facts and circumstances specific to the countries and economic environments where the Group operates, correlation between economic conditions and historical credit losses, as well as the forecast of future macro-economic conditions over the expected life of the Group's trade receivables, which require significant management judgement. This estimation is further affected by the economic uncertainty brought on by the ongoing conflict between Russia and Ukraine. Accordingly, we determined that this is a key audit matter.

As part of our audit procedures, we assessed the Group's processes and key controls relating to the monitoring of trade receivables, including the process in determining whether a debtor is credit-impaired. We also considered ageing of the receivables to identify collection risks. We evaluated management's assumptions and inputs used in the computation of historical credit loss rates and reviewed data and information that management had used to make forward-looking adjustments, including consideration on impact arising from the ongoing conflict between Russia and Ukraine. We requested trade receivable confirmations and reviewed for collectability by way of obtaining evidence of subsequent receipts from the trade receivables. We held discussions with management on their assessment of the recoverability of long outstanding receivables in particular receivables that could be affected by the ongoing conflict between Russia and Ukraine, analysed trend of collections and assessed management's assumptions used to determine expected credit losses for such trade receivables notably through consideration of their specific profiles and risks.

We assessed the adequacy of the Group's disclosures on the trade receivables and the related credit risk in Note 37a.

For the financial year ended 31 December 2023

INDEPENDENT AUDITOR'S REPORT TO THE MEMBERS OF FOOD EMPIRE HOLDINGS LIMITED (contd)

REPORT ON THE AUDIT OF THE FINANCIAL STATEMENTS (cont'd)

Key audit matters (cont'd)

3. Impairment assessment of intangible assets

We refer to Note 2.12 (Material accounting policy information), Note 3.2a (Significant accounting estimates and judgements) and Note 17 (Note on Intangible Assets).

As at 31 December 2023, intangible assets comprise goodwill of US\$6,684,000 and brand of US\$2,116,000, representing 2.3% and 0.7% of the Group's net assets respectively. The Group annually carries out an impairment assessment using a value-in-use model which is based on discounted cash flows of the cash generating units ("CGU"). Management estimated the recoverable value using assumptions in respect of future market and economic conditions to estimate expected revenue and margin, inflation rate, discount rates and economic growth. As disclosed in Note 17, the Group's goodwill is allocated to each of the Group's CGU or group of CGUs. As intangible assets impairment assessment requires management to apply significant judgement in determining the key assumptions, especially in the current economic uncertainty, we determined this a key audit matter.

As part of our audit procedures, we assessed the reasonableness of the key assumptions applied by the Group in determining the recoverable amounts of each CGU. In particular, we tested the underlying assumptions by comparing to historical results for reasonableness, with considerations of the impact on growth forecasts due to the ongoing conflict between Russia and Ukraine. We involved our internal specialist to assess the reasonableness of discount rates and long-term growth rates used by the Group by checking the discount rate to comparable companies and comparing the long-term growth rate to external economic data. We also considered the risk of potential management bias by using our own set of assumptions in developing a range of possible values to evaluate management's point estimates; and performed sensitivity analysis on reasonably possible reduction in the assumed growth rates.

We also considered the adequacy of the note disclosures concerning those key assumptions to which the outcome of the impairment test is most sensitive.

Other information

Management is responsible for other information. The other information comprises the information included in the annual report, but does not include the financial statements and our auditor's report thereon.

Our opinion on the financial statements does not cover the other information and we do not express any form of assurance conclusion thereon.

In connection with our audit of the financial statements, our responsibility is to read the other information and, in doing so, consider whether the other information is materially inconsistent with the financial statements or our knowledge obtained in the audit or otherwise appears to be materially misstated. If, based on the work we have performed, we conclude that there is a material misstatement of this other information, we are required to report that fact. We have nothing to report in this regard.

Responsibilities of management and directors for the financial statements

Management is responsible for the preparation of financial statements that give a true and fair view in accordance with the provisions of the Act and SFRS(I), and for devising and maintaining a system of internal accounting controls sufficient to provide a reasonable assurance that assets are safeguarded against loss from unauthorised use or disposition; and transactions are properly authorised and that they are recorded as necessary to permit the preparation of true and fair financial statements and to maintain accountability of assets.

In preparing the financial statements, management is responsible for assessing the Group's ability to continue as a going concern, disclosing, as applicable, matters related to going concern and using the going concern basis of accounting unless management either intends to liquidate the Group or to cease operations, or has no realistic alternative but to do so.

The directors' responsibilities include overseeing the Group's financial reporting process.

For the financial year ended 31 December 2023

INDEPENDENT AUDITOR'S REPORT TO THE MEMBERS OF FOOD EMPIRE HOLDINGS LIMITED (contd)

REPORT ON THE AUDIT OF THE FINANCIAL STATEMENTS (cont'd)

Auditor's responsibilities for the audit of the financial statements

Our objectives are to obtain reasonable assurance about whether the financial statements as a whole are free from material misstatement, whether due to fraud or error, and to issue an auditor's report that includes our opinion. Reasonable assurance is a high level of assurance, but is not a guarantee that an audit conducted in accordance with SSAs will always detect a material misstatement when it exists. Misstatements can arise from fraud or error and are considered material if, individually or in the aggregate, they could reasonably be expected to influence the economic decisions of users taken on the basis of these financial statements.

As part of an audit in accordance with SSAs, we exercise professional judgement and maintain professional skepticism throughout the audit. We also:

- Identify and assess the risks of material misstatement of the financial statements, whether due to fraud or error, design
 and perform audit procedures responsive to those risks, and obtain audit evidence that is sufficient and appropriate
 to provide a basis for our opinion. The risk of not detecting a material misstatement resulting from fraud is higher than
 for one resulting from error, as fraud may involve collusion, forgery, intentional omissions, misrepresentations, or the
 override of internal control.
- Obtain an understanding of internal control relevant to the audit in order to design audit procedures that are
 appropriate in the circumstances, but not for the purpose of expressing an opinion on the effectiveness of the Group's
 internal control.
- Evaluate the appropriateness of accounting policies used and the reasonableness of accounting estimates and related disclosures made by management.
- Conclude on the appropriateness of management's use of the going concern basis of accounting and, based on the audit evidence obtained, whether a material uncertainty exists related to events or conditions that may cast significant doubt on the Group's ability to continue as a going concern. If we conclude that a material uncertainty exists, we are required to draw attention in our auditor's report to the related disclosures in the financial statements or, if such disclosures are inadequate, to modify our opinion. Our conclusions are based on the audit evidence obtained up to the date of our auditor's report. However, future events or conditions may cause the Group to cease to continue as a going concern.
- Evaluate the overall presentation, structure and content of the financial statements, including the disclosures, and
 whether the financial statements represent the underlying transactions and events in a manner that achieves fair
 presentation.
- Obtain sufficient appropriate audit evidence regarding the financial information of the entities or business activities within the Group to express an opinion on the consolidated financial statements. We are responsible for the direction, supervision and performance of the Group audit. We remain solely responsible for our audit opinion.

We communicate with the directors regarding, among other matters, the planned scope and timing of the audit and significant audit findings, including any significant deficiencies in internal control that we identify during our audit.

We also provide the directors with a statement that we have complied with relevant ethical requirements regarding independence, and to communicate with them all relationships and other matters that may reasonably be thought to bear on our independence, and where applicable, related safeguards.

From the matters communicated with the directors, we determine those matters that were of most significance in the audit of the financial statements of the current period and are therefore the key audit matters. We describe these matters in our auditor's report unless law or regulation precludes public disclosure about the matter or when, in extremely rare circumstances, we determine that a matter should not be communicated in our report because the adverse consequences of doing so would reasonably be expected to outweigh the public interest benefits of such communication.

For the financial year ended 31 December 2023

INDEPENDENT AUDITOR'S REPORT TO THE MEMBERS OF FOOD EMPIRE HOLDINGS LIMITED (contd)

REPORT ON OTHER LEGAL AND REGULATORY REQUIREMENTS

In our opinion, the accounting and other records required by the Act to be kept by the Company and by those subsidiary corporations incorporated in Singapore of which we are the auditors have been properly kept in accordance with the provisions of the Act.

The engagement partner on the audit resulting in this independent auditor's report is Lim Tze Yuen.

Ernst & Young LLP

Public Accountants and Chartered Accountants

Singapore 20 March 2024

CONSOLIDATED INCOME STATEMENT

For the financial year ended 31 December 2023

	Note	2023 US\$'000	2022 US\$'000
Revenue Cost of sales	4	425,715 (284,264)	398,362 (279,519)
Gross profit		141,451	118,843
Selling and marketing expenses General and administrative expenses		(31,591) (38,927)	(28,668) (37,458)
Results from operating activities		70,933	52,717
Other income Other expenses Net finance income/(costs) Share of profits of associates and joint venture	5 6 7	1,087 (1,658) 796 1,341	19,604 (3,041) (1,226) 2,652
Profit before taxation Income tax expense Profit for the year	8 9	72,499 (16,035) 56,464	70,706 (10,638) 60,068
Profit/(loss) attributable to: Equity shareholders of the Company Non-controlling interest		56,508 (44) 56,464	60,097 (29) 60,068
Earnings per share Basic earnings per share (in cents)	11	10.75	11.28
Diluted earnings per share (in cents)	11	10.59	11.26

CONSOLIDATED STATEMENT OF COMPREHENSIVE INCOME

For the financial year ended 31 December 2023

	2023	2022
	US\$'000	US\$'000
Profit for the year	56,464	60,068
Other comprehensive income:		
Items that may be reclassified subsequently to profit or loss:		
Foreign currency translation loss	(14,013)	(101)
Share of other comprehensive income of associates and joint venture	(437)	(1,253)
Exchange differences realised on disposal of subsidiaries		326
Other comprehensive income for the year, net of tax	(14,450)	(1,028)
Total comprehensive income for the year	42,014	59,040
Total comprehensive income attributable to:		
Equity shareholders of the Company	42,058	59,073
Non-controlling interest	(44)	(33)
	42,014	59,040

BALANCE SHEETS

		Gro	up	Company	
	Note	2023	2022	2023	2022
		US\$'000	US\$'000	US\$'000	US\$'000
Non-Current Assets					
Property, plant and equipment	12	103,341	101,251	-	-
Right-of-use assets	13	11,592	13,094	215	284
Investments in subsidiaries	15	_	-	44,485	44,485
Investments in associates and joint venture	16	12,625	11,830	-	-
Intangible assets	17	8,800	8,302	-	-
Amount due from joint venture (non-trade)	21	4,040	1,000	-	-
Other receivables	24	389	-	-	-
Deferred tax assets	18	3,861	3,675	-	-
		144,648	139,152	44,700	44,769
Current Assets					
Inventories	19	76,720	74,030	-	-
Prepaid operating expenses		5,872	5,605	24	17
Deposits		654	480	-	-
Amounts due from subsidiaries (non-trade)	20	_	_	14,331	31,433
Amounts due from associates and joint venture					
(non-trade)	21	1,133	1,713	-	-
Amounts due from related parties (trade)	22	191	274	-	-
Trade receivables	23	38,161	31,477	-	-
Other receivables	24	4,240	3,168	10	-
Cash and cash equivalents	25	131,286	125,596	37,649	1,070
		258,257	242,343	52,014	32,520

BALANCE SHEETS

As at 31 December 2023

		Group		Company	
	Note	2023	2022	2023	2022
		US\$'000	US\$'000	US\$'000	US\$'000
Current Liabilities					
Trade payables and accruals	26	49,770	48,358	6,097	5,901
Other payables	29	3,683	4,412	281	-
Lease liabilities	13	2,170	1,710	39	37
Interest-bearing loans and borrowings	28	15,033	13,478	_	_
Amounts due to subsidiaries (non-trade)	20	_	-	21	53
Amount due to joint venture (non-trade)	21	178	-	_	_
Amounts due to associates (trade)	27	188	213	-	-
Amount due to a related party (non-trade)	22	792	754	-	-
Income tax payable		5,009	2,368	103	50
		76,823	71,293	6,541	6,041
Not Comment Assets		404 424	474.050	45 470	26.470
Net Current Assets		181,434	171,050	45,473	26,479
Non-Current Liabilities					
Lease liabilities	13	2,507	4,652	77	113
Interest-bearing loans and borrowings	28	21,387	24,776	_	_
Deferred tax liabilities	18	7,695	5,175	_	_
		31,589	34,603	77	113
Net Assets		294,493	275,599	90,096	71,135
Facility					
Equity	20	47.500	46.460	47.500	46.460
Share capital	30	47,502	46,168	47,502	46,168
Treasury shares	30	(14,001)	(6,569)	(14,001)	(6,569)
Reserves	31	262,141	237,105	56,595	31,536
		295,642	276,704	90,096	71,135
Non-controlling interest		(1,149)	(1,105)	_	_
Total Equity		294,493	275,599	90,096	71,135

_	Attributable to equity shareholders of the Company						_	
Group	Share capital	shares	reserve	reserve	Accumulated profits	Total	Non- controlling interest	Total equity
2023	US\$'000	US\$'000	US\$'000	US\$'000	US\$'000	US\$'000	US\$'000	US\$'000
Balance as at 1 January 2023	46,168	(6,569)	(12,404)	3,667	245,842	276,704	(1,105)	275,599
Profit/(loss) for the year	-	-	-	-	56,508	56,508	(44)	56,464
Other comprehensive income Foreign currency translation loss Share of other comprehensive income of associates and	-	-	(14,013)	-	-	(14,013)	-	(14,013)
joint venture	_	_	(437)	_	_	(437)	-	(437)
Total comprehensive income for the year	-	_	(14,450)	-	56,508	42,058	(44)	42,014
Contributions by and distributions to owners Value of employee services received from the issuance of share options and								
share awards Dividends paid to shareholders	-	-	-	663	-	663	-	663
of the Company	_	_	-	-	(17,294)	(17,294)	-	(17,294)
Exercise of share options (Note 30)	1,334	-	-	(317)	_	1,017	-	1,017
Purchase of treasury shares (Note 30) Treasury shares reissued	-	(7,595)	-	-	-	(7,595)	-	(7,595)
pursuant to equity compensation plan	_	163	_	(74)	_	89	_	89
Total contributions by and distributions to owners, representing total transactions with owners	4 22 4	(7.420)		272	(47.20.4)	(22.422)		(22.426)
in their capacity as owners	1,334	(7,432)		272	(17,294)	(23,120)	-	(23,120)
Balance as at 31 December 2023	47,502	(14,001)	(26,854)	3,939	285,056	295,642	(1,149)	294,493

Attributable to equity shareholders of the Company					ny		
Share capital US\$'000	shares	reserve	reserve	profits	Total US\$'000	Non- controlling interest US\$'000	Total equity US\$'000
							226,559
45,420	(4,242)	(11,560)	3,709	134,143	227,710	(1,137)	220,339
-	-	-	-	60,097	60,097	(29)	60,068
-	-	(97)	-	-	(97)	(4)	(101)
-	-	(1,253)	-	-	(1,253)	-	(1,253)
_	_	326	_	_	326	_	326
	_	(1,024)		60,097	59,073	(33)	59,040
_	_	_	326	-	326	-	326
_	_	-	-	(8,648)	(8,648)	-	(8,648)
748	-	-	(184)	-	564	-	564
_	(2 327)	_	_	_	(2 327)	_	(2,327)
	(2,327)	_	(244)	244	(2,327)	_	-
748	(2,327)	-	(102)	(8,404)	(10,085)	-	(10,085)
-	-	-	-	-	-	197	197
							(112)
_	-	-	-	-	-	85	85
748	(2,327)	_	(102)	(8,404)	(10,085)	85	(10,000)
46,168	(6,569)	(12,404)	3,667	245,842	276,704	(1,105)	275,599
	Share capital US\$'000 45,420 748	Share capital US\$'000 Treasury shares US\$'000 45,420 (4,242) - - - - - - - - 748 - - -	Share capital Capital US\$'000 Treasury Shares US\$'000 Foreign Currency translation reserve US\$'000 45,420 (4,242) (11,380) - - (97) - - (97) - - (1,253) - - (1,024) - - (1,024) - - - - - - - - - - - - - - - - - - - - - - - - - - - - - - - - - - - - - - - - - - - - - - - - - - - - - -	Share capital Capital US\$'000 Treasury shares shares uS\$'000 Foreign currency translation reserve uS\$'000 Share-based payment reserve US\$'000 45,420 (4,242) (11,380) 3,769 - - (97) - - - (1,253) - - - (1,253) - - - (1,024) - - - (1,024) - - - - - 748 - - - - - - - 748 (2,327) - - - - - - - - - - - - - - - - - - - - - - - - - - - - - - - - - - - -	Share capital classifier shares (apital US\$*000) Foreign translation playment shares (US\$*000) Share-based payment shares (US\$*000) Accumulated profits (US\$*000) 45,420 (4,242) (11,380) 3,769 194,149 - - - 60,097 - - (97) - - - - 326 - - - - (1,024) - 60,097 - - 326 - - - - (1,024) - 60,097 - - 326 - - - - - (3,648) - - - - (3,648) - - - - (2,327) - - - - - - (2,44) 244 - - - - - - - - - - - - - -	Share capital Us\$000 Treasury shares with ranslation preserve ups\$000 Share shares with ranslation preserve ups\$000 Share shares with ranslation payment reserve ups\$000 Accumulated payment reserve ups\$000 Total Us\$000 45,420 (4,242) (11,380) 3,769 194,149 227,716 - - - 60,097 60,097 60,097 - - (1,253) - - (1,253) - - 326 - - 326 - - (1,024) - 60,097 59,073 - - - 326 - - 326 - - - (1,024) - 60,097 59,073 - - - (1,024) - 60,097 59,073 - - - - (1,024) - 326 - - - - - - - - - - - - - - - -	Share capital currency university Treasury shares currency university Foreign treserve university Share based profits university Countrolling interest university Non-controlling interest university 45,420 (4,242) (11,380) 3,769 194,149 227,716 (1,157) - - - 60,097 60,097 60,097 (29) - - (97) - - (97) (4) - - (1,253) - - (1,253) - - - 326 - - 326 - - - (1,024) - 60,097 59,073 (33) - - - 326 - 326 - - - - (1,024) - 60,097 59,073 (33) - - - - (8,648) - - - - - - (8,648) - - - -

Company 2023	Share capital US\$'000	Treasury shares US\$'000	Foreign currency translation reserve US\$'000	Share-based payment reserve US\$'000	Accumulated profits US\$'000	Total equity US\$'000
Balance as at 1 January 2023	46,168	(6,569)	913	3,667	26,956	71,135
Profit for the year	-	-	-	-	41,579	41,579
Other comprehensive income Foreign currency translation gain	_	-	502	_	_	502
Total comprehensive income for the year	_	_	502	-	41,579	42,081
Contributions by and distributions to owners Value of employee services received from the issuance of share options and						
share awards Dividends paid to shareholders of	-	-	-	663	(17.204)	663
the Company	1 224	_	-	(247)	(17,294)	(17,294)
Exercise of share options	1,334	(7.505)	_	(317)	_	1,017
Purchase of treasury shares Treasury shares reissued pursuant to equity compensation plan	-	(7,595) 163	-	(74)	- 1 -	(7,595) 89
Total contributions by and distributions to owners, representing total transactions with owners in their capacity as owners	1,334	(7,432)	_	272	(17,294)	(23,120)
	1,554	(7,732)	<u>_</u>	212	(17,234)	(23, 120)
Balance as at 31 December 2023	47,502	(14,001)	1,415	3,939	51,241	90,096

Company 2022	Share capital US\$′000	Treasury shares US\$'000	Foreign currency translation reserve US\$'000	Share-based payment reserve US\$'000	Accumulated profits US\$'000	Total equity US\$'000
Balance as at 1 January 2022	45,420	(4,242)	(151)	3,769	13,898	58,694
Profit for the year	-	-	-	-	21,462	21,462
Other comprehensive income						
Foreign currency translation gain	_		1,064	_	_	1,064
Total comprehensive income						
for the year	_		1,064	_	21,462	22,526
Contributions by and distributions to owners Value of employee services received from the issuance of share options and share awards			_	326		326
Dividends paid to shareholders of the Company	_	_	_	520	(8,648)	(8,648)
Exercise of share options	748	_	_	(184)		564
Purchase of treasury shares	_	(2,327)	_	-	_	(2,327)
Expiry of share options	_	_	_	(244)	244	_
Total contributions by and distributions to owners, representing total transactions with owners in their capacity as owners	748	(2,327)	-	(102)		(10,085)
Balance as at 31 December 2022	46,168	(6,569)	913	3,667	26,956	71,135

CONSOLIDATED CASH FLOW STATEMENTFor the financial year ended 31 December 2023

		2023 US\$'000	2022 US\$'000
Cash flows from operating activities			
Profit before taxation		72,499	70,706
Adjustments for:			
Depreciation of property, plant and equipment	12	8,362	8,549
Depreciation of investment properties	14	-	74
Depreciation of right-of-use assets	13	2,453	1,886
Loss/(gain) on disposal of property, plant and equipment	6/5	36	(10)
Gain on disposal of subsidiaries	15	-	(15,287)
Interest income	7	(4,335)	(933)
Interest expenses	7	3,539	2,159
Write-back of impairment loss on trade receivables	23	(112)	(119)
Impairment loss/(write-back of impairment loss) on other receivables	24	1	(7)
Inventories written-down/(written-back)	19	328	(178)
Share of profits of associates and joint venture		(1,341)	(2,652)
(Write-back of impairment loss)/impairment loss on brand	17	(498)	2,041
Impairment loss on investment in an associate	16	-	1,000
Value of employee services received from the issuance			
of share options and share awards		663	326
Exchange realignment		(1,939)	3,326
Operating cash flows before changes in working capital		79,656	70,881
Changes in working capital			
(Increase)/decrease in trade and other receivables		(6,417)	10,788
Increase in inventories		(12,180)	(1,910)
Increase in trade and other payables		2,220	2,126
Cash flows from operations		63,279	81,885
Income taxes paid		(12,695)	(9,060)
Net cash flows from operating activities		50,584	72,825
Cash flows from investing activities			
Interest received		3,713	933
Purchase of property, plant and equipment		(12,519)	(13,797)
Proceeds from disposal of property, plant and equipment		16	85
Prepayment of right-of-use assets		(644)	(386)
Net cash inflow on disposal of subsidiaries	15	_	20,232
Dividends received from associates		108	65
Loan to joint venture		(3,040)	(1,000)
Proceeds from third-party loan		_	14,800
Proceeds from disposal of an associate		-	500
Investment in joint venture		-	(2,450)
Net cash flows (used in)/from investing activities		(12,366)	18,982

CONSOLIDATED CASH FLOW STATEMENT

For the financial year ended 31 December 2023

		2023 US\$'000	2022 US\$'000
Cash flows from financing activities			
Interest paid		(3,913)	(2,259)
Proceeds from issuance of shares		1,017	564
Dividends paid to shareholders of the Company		(17,294)	(8,648)
Payment of principal portion of lease liabilities		(1,979)	(2,204)
Repayment of principal portion of interest-bearing loans and borrowings		(78,546)	(76,914)
Proceeds from interest-bearing loans and borrowings		76,679	65,568
Proceeds from reissuance of treasury shares pursuant to equity compensation plan		89	_
Purchase of treasury shares		(7,595)	(2,327)
Net cash flows used in financing activities		(31,542)	(26,220)
Net increase in cash and cash equivalents		6,676	65,587
Effect of exchange rate changes on cash and cash equivalents		(986)	(548)
Cash and cash equivalents at beginning of year		125,596	60,557
Cash and cash equivalents at end of year 2	5	131,286	125,596

NOTES TO THE FINANCIAL STATEMENTS

For the financial year ended 31 December 2023

1. CORPORATE INFORMATION

The financial statements of Food Empire Holdings Limited (the "Company") and its subsidiaries (collectively, the "Group") for the year ended 31 December 2023 were authorised for issue in accordance with a resolution of the Directors on 20 March 2024.

The Company is a limited liability company incorporated and domiciled in Singapore and is listed on the Singapore Exchange Securities Trading Limited (SGX-ST).

The registered office of the Company is located at 1 Harbourfront Avenue, Keppel Bay Tower, #14-07, Singapore 098632. The principal place of business of the Company is located at 31 Harrison Road, #08-01, Food Empire Building, Singapore 369649.

The principal activity of the Company is investment holding. The principal activities and other details of the subsidiaries are disclosed in Note 15 to the financial statements.

2. MATERIAL ACCOUNTING POLICY INFORMATION

2.1 Basis of preparation

The consolidated financial statements of the Group have been prepared in accordance with Singapore Financial Reporting Standards (International) (SFRS(I)).

The financial statements have been prepared on a historical cost basis except as disclosed in the accounting policies below. The consolidated financial statements provide comparative information in respect of the previous period.

The Company's functional currency is Singapore Dollars ("S\$" or "SGD") while the financial statements are presented in United States Dollars ("US\$" or "USD"). The Group adopted USD as the presentation currency as it is more reflective of the business operations of the Group, where transactions are mostly in USD.

All values in the tables are rounded to the nearest thousand (US\$'000), except when otherwise stated.

2.2 Adoption of new and amended standards and interpretations

The accounting policies adopted are consistent with those of the previous financial year except in the current financial year, the Group has adopted all the new and revised standards which are effective for annual financial periods beginning on or after 1 January 2023. The adoption of these standards did not have any material effect on the financial performance or position of the Company.

2.3 Standards issued but not yet effective

The Group has not adopted the following standards applicable to the Group that have been issued but not yet effective:

	Effective for annual periods
Description	beginning on or after
Amendments to SFRS(I) 1-1: Classification of Liabilities as Current or Non-current	1 January 2024
Amendments to SFRS(I) 16: Lease Liability in a Sale and Leaseback	1 January 2024
Amendments to SFRS(I) 1-1: Non-current Liabilities with Covenants	1 January 2024
Amendments to SFRS(I) 1-7: Supplier Finance Arrangements	1 January 2024
Amendments to SFRS(I) 1-21: Lack of Exchangeability	1 January 2025
Amendments to SFRS(I) 10 and SFRS(I) 1-28: Sale or Contribution of Assets between an	
Investor and its Associate or Joint Venture	Date to be determined

The directors expect that the adoption of the standards above will have no material impact on the financial statements in the year of initial application.

NOTES TO THE FINANCIAL STATEMENTS

For the financial year ended 31 December 2023

2. MATERIAL ACCOUNTING POLICY INFORMATION (cont'd)

2.4 Basis of consolidation and business combination

(a) Basis of consolidation

The consolidated financial statements comprise the financial statements of the Company and its subsidiaries as at 31 December 2023. Control is achieved when the Group is exposed, or has rights, to variable returns from its involvement with the investee and has the ability to affect those returns through its power over the investee. Specifically, the Group controls an investee if, and only if, the Group has:

- Power over the investee (i.e., existing rights that give it the current ability to direct the relevant activities of the investee)
- Exposure, or rights, to variable returns from its involvement with the investee
- The ability to use its power over the investee to affect its returns

Generally, there is a presumption that a majority of voting rights results in control. To support this presumption and when the Group has less than a majority of the voting or similar rights of an investee, the Group considers all relevant facts and circumstances in assessing whether it has power over an investee, including:

- The contractual arrangements with the other vote holders of the investee
- Rights arising from other contractual arrangements
- The Group's voting rights and potential voting rights

The Group re-assesses whether or not it controls an investee if facts and circumstances indicate that there are changes to one or more of the three elements of control. Consolidation of a subsidiary begins when the Group obtains control over the subsidiary and ceases when the Group loses control of the subsidiary. Assets, liabilities, income and expenses of a subsidiary acquired or disposed of during the year are included in the consolidated financial statements from the date the Group gains control until the date the Group ceases to control the subsidiary.

Profit or loss and each component of OCI are attributed to the equity holders of the parent of the Group and to the non-controlling interests, even if this results in the non-controlling interests having a deficit balance. When necessary, adjustments are made to the financial statements of subsidiaries to bring their accounting policies in line with the Group's accounting policies. All intra-group assets and liabilities, equity, income, expenses and cash flows relating to transactions between members of the Group are eliminated in full on consolidation.

A change in the ownership interest of a subsidiary, without a loss of control, is accounted for as an equity transaction.

If the Group loses control over a subsidiary, it derecognises the related assets (including goodwill), liabilities, non-controlling interest and other components of equity, while any resultant gain or loss is recognised in profit or loss. Any investment retained is recognised at fair value.

NOTES TO THE FINANCIAL STATEMENTS

For the financial year ended 31 December 2023

2. MATERIAL ACCOUNTING POLICY INFORMATION (cont'd)

2.4 Basis of consolidation and business combination (cont'd)

(b) Business combinations and goodwill

Business combinations are accounted for by applying the acquisition method. Identifiable assets acquired and liabilities assumed in a business combination are measured initially at their fair values at the acquisition date. Acquisition-related costs are recognised as expenses in the periods in which the costs are incurred and the services are received.

Any contingent consideration to be transferred by the acquirer will be recognised at fair value at the acquisition date. Subsequent changes to the fair value of the contingent consideration which is deemed to be an asset or liability, will be recognised in profit or loss.

Non-controlling interest in the acquiree (if any), that are present ownership interests and entitle their holders to a proportionate share of net assets in the event of liquidation, are recognised on the acquisition date at fair value, or at the non-controlling interest's proportionate share of the acquiree's identifiable net assets.

Any excess of the sum of the fair value of the consideration transferred in the business combination, the amount of non-controlling interest in the acquiree (if any), and the fair value of the Group's previously held equity interest in the acquiree (if any), over the net fair value of the acquiree's identifiable assets and liabilities is recorded as goodwill. In instances where the latter amount exceeds the former, the excess is recognised as gain on bargain purchase in profit or loss on the acquisition date.

Goodwill is initially measured at cost. Following initial recognition, goodwill is measured at cost less any accumulated impairment losses.

For the purpose of impairment testing, goodwill acquired in a business combination is, from the acquisition date, allocated to the Group's cash-generating units that are expected to benefit from the synergies of the combination.

The cash-generating units to which goodwill have been allocated is tested for impairment annually and whenever there is an indication that the cash-generating unit may be impaired. Impairment is determined for goodwill by assessing the recoverable amount of each cash-generating unit (or group of cash-generating units) to which the goodwill relates.

2.5 Transactions with non-controlling interest

Non-controlling interest represents the equity in subsidiaries not attributable, directly or indirectly, to owners of the Company.

Changes in the Company's ownership interest in a subsidiary that do not result in a loss of control are accounted for as equity transactions. In such circumstances, the carrying amounts of the controlling and non-controlling interests are adjusted to reflect the changes in their relative interests in the subsidiary. Any difference between the amount by which the non-controlling interest is adjusted and the fair value of the consideration paid or received is recognised directly in equity and attributed to owners of the Company.

For the financial year ended 31 December 2023

2. MATERIAL ACCOUNTING POLICY INFORMATION (cont'd)

Foreign currency

The financial statements are presented in United States Dollars. Each entity in the Group determines its own functional currency and items included in the financial statements of each entity are measured using that functional currency.

(a) **Transactions and balances**

Transactions in foreign currencies are measured in the respective functional currencies of the Company and its subsidiaries and are recorded on initial recognition in the functional currencies at exchange rates approximating those ruling at the transaction dates. Monetary assets and liabilities denominated in foreign currencies are translated at the rate of exchange ruling at the end of the reporting period. Non-monetary items that are measured in terms of historical cost in a foreign currency are translated using the exchange rates as at the dates of the initial transactions. Non-monetary items measured at fair value in a foreign currency are translated using the exchange rates at the date when the fair value was measured.

Exchange differences arising on the settlement of monetary items or on translating monetary items at the end of the reporting period are recognised in profit or loss. Exchange differences arising on monetary items that form part of the Group's net investment in foreign operations are recognised initially in other comprehensive income and accumulated under foreign currency translation reserve in equity. The foreign currency translation reserve is reclassified from equity to profit or loss of the Group on disposal of the foreign operation.

(b) Consolidated financial statements

For consolidation purpose, the assets and liabilities of foreign operations are translated into USD at the rate of exchange ruling at the end of the reporting period and their profit or loss are translated at the exchange rates prevailing at the date of the transactions. The exchange differences arising on the translation are recognised in other comprehensive income. On disposal of a foreign operation, the component of other comprehensive income relating to that particular foreign operation is recognised in profit or loss.

2.7 Investment in subsidiaries

A subsidiary is an investee that is controlled by the Group. The Group controls an investee when it is exposed, or has rights, to variable returns from its involvement with the investee and has the ability to affect those returns through its power over the investee.

In the Company's balance sheet, investments in subsidiaries are accounted for at cost less impairment losses.

2.8 Investment in associates and joint ventures

An associate is an entity over which the Group has the power to participate in the financial and operating policy decisions of the investee but does not have control or joint control of those policies.

A joint venture is a type of joint arrangement whereby the parties that have joint control of the arrangement have rights to the net assets of the joint venture. Joint control is the contractually agreed sharing of control of an arrangement, which exists only when decisions about the relevant activities require the unanimous consent of the parties sharing control.

The considerations made in determining significant influence or joint control are similar to those necessary to determine control over subsidiaries. The Group's investment in its associate and joint venture are accounted for using the equity method.

Under the equity method, the investment in an associate or a joint venture is initially recognised at cost. The carrying amount of the investment is adjusted to recognise changes in the Group's share of net assets of the associate or joint venture since the acquisition date. Goodwill relating to the associate or joint venture is included in the carrying amount of the investment and is not tested for impairment separately.

For the financial year ended 31 December 2023

2. MATERIAL ACCOUNTING POLICY INFORMATION (cont'd)

Investment in associates and joint ventures (cont'd)

The statement of profit or loss reflects the Group's share of the results of operations of the associate or joint venture. Any change in OCI of those investees is presented as part of the Group's OCI. In addition, when there has been a change recognised directly in the equity of the associate or joint venture, the Group recognises its share of any changes, when applicable, in the statement of changes in equity. Unrealised gains and losses resulting from transactions between the Group and the associate or joint venture are eliminated to the extent of the interest in the associate or joint venture.

The aggregate of the Group's share of profit or loss of an associate and a joint venture is shown on the face of the statement of profit or loss outside operating profit and represents profit or loss after tax and non-controlling interests in the subsidiaries of the associate or joint venture.

The financial statements of the associate or joint venture are prepared for the same reporting period as the Group. When necessary, adjustments are made to bring the accounting policies in line with those of the Group.

After application of the equity method, the Group determines whether it is necessary to recognise an impairment loss on its investment in its associate or joint venture. At each reporting date, the Group determines whether there is objective evidence that the investment in the associate or joint venture is impaired. If there is such evidence, the Group calculates the amount of impairment as the difference between the recoverable amount of the associate or joint venture and its carrying value, and then recognises the loss in profit or loss.

Upon loss of significant influence over the associate or joint control over the joint venture, the Group measures and recognises any retained investment at its fair value. Any difference between the carrying amount of the associate or joint venture upon loss of significant influence or joint control and the fair value of the retained investment and proceeds from disposal is recognised in profit or loss.

2.9 Property, plant and equipment

All items of property, plant and equipment are initially recorded at cost. Subsequent to recognition, property, plant and equipment are measured at cost less accumulated depreciation and any accumulated impairment losses.

Freehold land has an unlimited useful life and therefore is not depreciated.

Depreciation is computed on a straight-line basis over the estimated useful lives of the assets as follows:

Freehold properties 10–50 years

- Over the remaining term of lease between 1–60 years Leasehold properties

Plant and machinery 5–15 years Furniture and fittings and other equipment 3–15 years Factory and office equipment - 5-10 years

Computers - 3-5 years Motor vehicles - 3-5 years Forklifts - 10 years Leasehold improvements 5–10 years

Capital work-in-progress included in property, plant and equipment are not depreciated as these assets are not yet available for use.

The carrying values of property, plant and equipment are reviewed for impairment when events or changes in circumstances indicate that the carrying value may not be recoverable.

For the financial year ended 31 December 2023

2. MATERIAL ACCOUNTING POLICY INFORMATION (cont'd)

Property, plant and equipment (cont'd)

The residual value, useful life and depreciation method are reviewed at each financial year end, and adjusted prospectively, if appropriate.

An item of property, plant and equipment is derecognised upon disposal or when no future economic benefits are expected from its use. Any gain or loss on derecognition of the asset is included in profit or loss in the year the asset is derecognised.

2.10 Intangible assets

Intangible assets acquired separately are measured initially at cost. The cost of intangible assets acquired in a business combination is their fair value as at the date of acquisition. Following initial acquisition, intangible assets are carried at cost less any accumulated amortisation and any accumulated impairment losses. Internally generated intangible assets, excluding capitalised development costs, are not capitalised and expenditure is reflected in the profit or loss in the year in which the expenditure is incurred.

The useful lives of the intangible assets are assessed as indefinite.

Intangible assets with indefinite useful lives or not yet available for use are tested for impairment annually, or more frequently if the events and circumstances indicate that the carrying value may be impaired either individually or at the cash-generating unit level. Such intangible assets are not amortised. The useful life of an intangible asset with an indefinite useful life is reviewed annually to determine whether the useful life assessment continues to be supportable. If not, the change in useful life from indefinite to finite is made on a prospective basis.

Brand

The brand, Petrovskaya Sloboda was acquired in a business combination in 2007. The useful life of the brand is estimated to be indefinite because based on the current market share of the brand, management believes there is no foreseeable limit to the period over which the brand is expected to generate net cash inflows for the Group.

2.11 Financial instruments

(a) Financial assets

Initial recognition and measurement

Financial assets are recognised when, and only when, the Group becomes a party to the contractual provisions of the financial instrument.

At initial recognition, the Group measures a financial asset at its fair value plus transaction costs that are directly attributable to the acquisition of the financial asset.

Trade receivables are measured at the amount of consideration to which the Group expects to be entitled in exchange for transferring promised goods or services to a customer, excluding amounts collected on behalf of third party, if the trade receivables do not contain a significant financing component at initial recognition.

For the financial year ended 31 December 2023

2. MATERIAL ACCOUNTING POLICY INFORMATION (cont'd)

2.11 Financial instruments (cont'd)

(a) Financial assets (cont'd)

Subsequent measurement

Investments in debt instruments

Subsequent measurement of debt instruments depends on the Group's business model for managing the asset and the contractual cash flow characteristics of the asset. The Group has debt instruments which are held at amortised cost.

Amortised cost

Financial assets that are held for the collection of contractual cash flows where those cash flows represent solely payments of principal and interest are measured at amortised cost. Financial assets are measured at amortised cost using the effective interest method, less impairment. Gains and losses are recognised in profit or loss when the assets are derecognised or impaired, and through the amortisation process.

Derecognition

A financial asset is derecognised where the contractual right to receive cash flows from the asset has expired. On derecognition of a financial asset in its entirety, the difference between the carrying amount and the sum of the consideration received and any cumulative gain or loss that had been recognised in other comprehensive income is recognised in profit or loss.

(b) Financial liabilities

Initial recognition and measurement

Financial liabilities are recognised when, and only when, the Group becomes a party to the contractual provisions of the financial instrument. The Group determines the classification of its financial liabilities at initial recognition.

All financial liabilities are recognised initially at fair value plus directly attributable to transaction costs.

Subsequent measurement

After initial recognition, financial liabilities are subsequently measured at amortised cost using the effective interest method. Gains and losses are recognised in profit or loss when the liabilities are derecognised, and through the amortisation process.

Derecognition

A financial liability is derecognised when the obligation under the liability is discharged or cancelled or expired. On derecognition, the difference in the respective carrying amounts and the consideration paid is recognised in profit or loss.

For the financial year ended 31 December 2023

MATERIAL ACCOUNTING POLICY INFORMATION (cont'd)

2.12 Impairment of non-financial assets

The Group assesses at each reporting date whether there is an indication that an asset may be impaired. If any indication exists, or when an annual impairment testing for an asset is required, the Group makes an estimate of the asset's recoverable amount.

An asset's recoverable amount is the higher of an asset's or cash-generating unit's fair value less costs of disposal and its value-in-use and is determined for an individual asset, unless the asset does not generate cash inflows that are largely independent of those from other assets or group of assets. Where the carrying amount of an asset or cash-generating unit exceeds its recoverable amount, the asset is considered impaired and is written down to its recoverable amount.

Impairment losses are recognised in profit or loss.

A previously recognised impairment loss is reversed only if there has been a change in the estimates used to determine the asset's recoverable amount since the last impairment loss was recognised. If that is the case, the carrying amount of the asset is increased to its recoverable amount. That increase cannot exceed the carrying amount that would have been determined, net of depreciation, had no impairment loss been recognised previously. Such reversal is recognised in profit or loss. Impairment losses relating to goodwill cannot be reversed in future periods.

2.13 Impairment of financial assets

The Group recognises an allowance for expected credit losses (ECLs) for all debt instruments not held at fair value through profit or loss and financial guarantee contracts. ECLs are based on the difference between the contractual cash flows due in accordance with the contract and all the cash flows that the Group expects to receive, discounted at an approximation of the original effective interest rate. The expected cash flows will include cash flows from the sale of collateral held or other credit enhancements that are integral to the contractual terms.

ECLs are recognised in two stages. For credit exposures for which there has not been a significant increase in credit risk since initial recognition, ECLs are provided for credit losses that result from default events that are possible within the next 12-months (a 12-month ECL). For those credit exposures for which there has been a significant increase in credit risk since initial recognition, a loss allowance is recognised for credit losses expected over the remaining life of the exposure, irrespective of timing of the default (a lifetime ECL).

For trade receivables and contract assets, the Group applies a simplified approach in calculating ECLs. Therefore, the Group does not track changes in credit risk, but instead recognises a loss allowance based on lifetime ECLs at each reporting date. The Group has established a provision matrix that is based on its historical credit loss experience, adjusted for forward-looking factors specific to the debtors and the economic environment.

The Group considers a financial asset in default when contractual payments are 90 days past due. However, in certain cases, the Group may also consider a financial asset to be in default when internal or external information indicates that the Group is unlikely to receive the outstanding contractual amounts in full before taking into account any credit enhancements held by the Group. A financial asset is written off when there is no reasonable expectation of recovering the contractual cash flows.

2.14 Cash and cash equivalents

Cash and cash equivalents comprise cash on hand and cash with banks or financial institutions, including fixed deposits that are readily convertible to known amount of cash and which are subject to an insignificant risk of changes in value. These also include bank overdrafts that form an integral part of the Group's cash management.

For the financial year ended 31 December 2023

MATERIAL ACCOUNTING POLICY INFORMATION (cont'd)

2.15 Inventories

Inventories are stated at the lower of cost and net realisable value. Costs incurred in bringing the inventories to their present location and condition are accounted for as follows:

- Raw materials: costs of direct materials and goods purchased for resale are stated on a weighted average basis.
- Finished goods and work-in-progress: costs of direct materials and labour and a proportion of manufacturing overheads based on normal operating capacity. These costs are assigned on a weighted average basis.

Where necessary, allowance is provided for damaged, obsolete and slow moving items to adjust the carrying value of inventories to the lower of cost and net realisable value.

Net realisable value is the estimated selling price in the ordinary course of business, less estimated costs of completion and the estimated costs necessary to make the sale.

2.16 Provisions

General

Provisions are recognised when the Group has a present obligation (legal or constructive) as a result of a past event, it is probable that an outflow of resources embodying economic benefits will be required to settle the obligation and the amount of the obligation can be estimated reliably.

Provisions are reviewed at the end of each reporting period and adjusted to reflect the current best estimate. If it is no longer probable that an outflow of economic resources will be required to settle the obligation, the provision is reversed. If the effect of the time value of money is material, provisions are discounted using a current pre-tax rate that reflects, where appropriate, the risks specific to the liability. When discounting is used, the increase in the provision due to the passage of time is recognised as a finance cost.

2.17 Financial guarantee

A financial guarantee contract is a contract that requires the issuer to make specified payments to reimburse the holder for a loss it incurs because a specified debtor fails to make payment when due in accordance with the terms of a debt instrument.

Financial guarantees are recognised initially as a liability at fair value, adjusted for transaction costs that are directly attributable to the issuance of the guarantee. Subsequent to initial recognition, financial guarantees are measured at the higher of the amount of expected credit loss determined in accordance with the policy set out in Note 2.13 and the amount initially recognised less, when appropriate, the cumulative amount of income recognised over the period of the guarantee.

2.18 Borrowing costs

Borrowing costs are capitalised as part of the cost of a qualifying asset if they are directly attributable to the acquisition, construction or production of that asset. Capitalisation of borrowing costs commences when the activities to prepare the asset for its intended use or sale are in progress and the expenditures and borrowing costs are incurred. Borrowing costs are capitalised until the assets are substantially completed for their intended use or sale. All other borrowing costs are expensed in the period they occur. Borrowing costs consist of interest and other costs that an entity incurs in connection with the borrowing of funds.

For the financial year ended 31 December 2023

MATERIAL ACCOUNTING POLICY INFORMATION (cont'd)

2.19 Leases

The Group assesses at contract inception whether a contract is, or contains, a lease. That is, if the contract conveys the right to control the use of an identified asset for a period of time in exchange for consideration.

As lessee

The Group applies a single recognition and measurement approach for all leases, except for short-term leases and leases of low-value assets. The Group recognises lease liabilities representing the obligations to make lease payments and right-of-use assets representing the right to use the underlying leased assets.

Right-of-use assets

The Group recognises right-of-use assets at the commencement date of the lease (i.e. the date the underlying asset is available for use). Right-of-use assets are measured at cost, less any accumulated depreciation and impairment losses, and adjusted for any remeasurement of lease liabilities. The cost of right-of-use assets includes the amount of lease liabilities recognised, initial direct costs incurred, and lease payments made at or before the commencement date less any lease incentives received. Right-of-use assets are depreciated on a straight-line basis over the shorter of the lease term and the estimated useful lives of the assets, as follows:

Leasehold land 33-60 years Office and factory premises 2–3 years Motor vehicles 2–3 years

If ownership of the leased asset transfers to the Group at the end of the lease term or the cost reflects the exercise of a purchase option, depreciation is calculated using the estimated useful life of the asset.

The right-of-use assets are also subject to impairment. The accounting policy for impairment is disclosed in Note 2.12. The Group's right-of-use assets are presented within Note 13.

Lease liabilities

At the commencement date of the lease, the Group recognises lease liabilities measured at the present value of lease payments to be made over the lease term. The lease payments include fixed payments (including in-substance fixed payments) less any lease incentives receivable, variable lease payments that depend on an index or a rate, and amounts expected to be paid under residual value guarantees. The lease payments also include the exercise price of a purchase option reasonably certain to be exercised by the Group and payments of penalties for terminating the lease, if the lease term reflects the Group exercising the option to terminate. Variable lease payments that do not depend on an index or a rate are recognised as expenses (unless they are incurred to produce inventories) in the period in which the event or condition that triggers the payment occurs.

In calculating the present value of lease payments, the Group uses its incremental borrowing rate at the lease commencement date because the interest rate implicit in the lease is not readily determinable. After the commencement date, the amount of lease liabilities is increased to reflect the accretion of interest and reduced for the lease payments made. In addition, the carrying amount of lease liabilities is remeasured if there is a modification, a change in the lease term, a change in the lease payments (e.g. changes to future payments resulting from a change in an index or rate used to determine such lease payments) or a change in the assessment of an option to purchase the underlying asset.

The Group's lease liabilities are disclosed in Note 13.

For the financial year ended 31 December 2023

2. MATERIAL ACCOUNTING POLICY INFORMATION (cont'd)

2.19 Leases (cont'd)

As lessee (cont'd)

Short-term leases and leases of low-value assets

The Group applies the short-term lease recognition exemption to its short-term leases (i.e. those leases that have a lease term of 12 months or less from the commencement date and do not contain a purchase option). It also applies the lease of low-value assets recognition exemption to leases that are considered to be low value. Lease payments on short-term leases and leases of low-value assets are recognised as expense on a straight-line basis over the lease term.

2.20 Revenue

Revenue is measured based on the consideration to which the Group expects to be entitled in exchange for transferring promised goods or services to a customer, excluding amounts collected on behalf of third parties.

Revenue is recognised when the Group satisfies a performance obligation by transferring a promised good or service to the customer, which is when the customer obtains control of the good or service. A performance obligation may be satisfied at a point in time or over time. The amount of revenue recognised is the amount allocated to the satisfied performance obligation.

(a) Sale of goods

Revenue is recognised when the goods are delivered to the customer and all criteria for acceptance have been satisfied. The goods are often sold with a right of return and with retrospective volume rebates based on the aggregate sales over a period of time.

The amount of revenue recognised is based on the estimated transaction price, which comprises the contractual price, net of discounts and rebates. Based on the Group's experience with similar types of contracts, variable consideration is typically constrained and is included in the transaction only to the extent that it is highly probable that a significant reversal in the amount of cumulative revenue recognised will not occur when the uncertainty associated with the variable consideration is subsequently resolved.

At the end of each reporting date, the Group updates its assessment of the estimated transaction price, including its assessment of whether an estimate of variable consideration is constrained. The corresponding amounts are adjusted against revenue in the period in which the transaction price changes.

For the financial year ended 31 December 2023

2. MATERIAL ACCOUNTING POLICY INFORMATION (cont'd)

2.20 Revenue (cont'd)

(b) Others

Other revenue is recognised when the Group satisfies its performance obligation upon the rendering of services.

2.21 Employee benefits

(a) Defined contribution plans

The Group participates in the national pension schemes as defined by the laws of the countries in which it has operations. In particular, the Singapore companies in the Group make contributions to the Central Provident Fund scheme in Singapore, a defined contribution pension scheme. Contributions to defined contribution pension schemes are recognised as an expense in the period in which the related service is performed.

(b) Employee leave entitlement

Employee entitlements to annual leave are recognised as a liability when they are accrued to the employees. The estimated liability for leave is recognised for services rendered by employees up to the end of the reporting period.

(c) Termination benefits

Termination benefits are employee benefits provided in exchange for the termination of an employee's employment as a result of either an entity's decision to terminate an employee's employment before the normal retirement date or an employee's decision to accept an offer of benefits in exchange for the termination of employment.

A liability and expense for a termination benefit is recognised at the earlier of when the entity can no longer withdraw the offer of those benefits and when the entity recognises related restructuring costs. Initial recognition and subsequent changes to termination benefits are measured in accordance with the nature of the employment benefits, short-term employee benefits, or other long-term employee benefits.

For the financial year ended 31 December 2023

2. MATERIAL ACCOUNTING POLICY INFORMATION (cont'd)

2.21 Employee benefits (cont'd)

(d) Employee equity compensation benefits

Employee share option plans

Employees (including senior executives and Directors) of the Group receive remuneration in the form of share options as consideration for services rendered ('equity-settled share based payment transactions').

The cost of these equity-settled share based payment transactions with employees is measured by reference to the fair value of the options at the date on which the options are granted which takes into account market condition and non-vesting conditions. This cost is recognised in profit or loss, with a corresponding increase in the share-based payment reserve, over the vesting period. The cumulative expense recognised at each reporting date until the vesting date reflects the extent to which the vesting period has expired and the Group's best estimate of the number of options that will ultimately vest. The charge or credit to profit or loss for a period represents the movement in cumulative expense recognised as at the beginning and end of that period and is recognised in employee benefits expense. The employee share option reserve is transferred to accumulated profits upon expiry of the share option.

Where the employee share option plan is cancelled, it is treated as if it vested on the date of cancellation, and any expense that otherwise would have been recognised for services received over the remaining vesting period is recognised immediately. This includes any award where non-vesting conditions within the control of either the entity or the employee are not met. However, if a new award is substituted for the cancelled award, and designated as a replacement award on the date that it is granted, the cancelled and new awards are treated as if they were a modification of the original award, as described in the previous paragraph. All cancellations of equity-settled transaction awards are treated equally.

2.22 Taxes

(a) Current income tax

Current income tax assets and liabilities for the current and prior periods are measured at the amount expected to be recovered from or paid to the taxation authorities. The tax rates and tax laws used to compute the amount are those that are enacted or substantively enacted at the end of the reporting period, in the countries where the Group operates and generates taxable income.

Current income taxes are recognised in profit or loss except to the extent that the tax relates to items recognised outside profit or loss, either in other comprehensive income or directly in equity. Management periodically evaluates positions taken in the tax returns with respect to situations in which applicable tax regulations are subject to interpretation and establishes provisions where appropriate.

(b) Deferred tax

Deferred tax is provided using the liability method on temporary differences at the end of the reporting period between the tax bases of assets and liabilities and their carrying amounts for financial reporting purposes.

Deferred tax liabilities are recognised for all temporary differences, except:

- where the deferred tax liability arises from the initial recognition of goodwill or of an asset or liability in a transaction that is not a business combination and, at the time of the transaction, affects neither the accounting profit nor taxable profit or loss; and
- in respect of taxable temporary differences associated with investments in subsidiaries, associates and interests in joint ventures, where the timing of the reversal of the temporary differences can be controlled and it is probable that the temporary differences will not reverse in the foreseeable future.

For the financial year ended 31 December 2023

MATERIAL ACCOUNTING POLICY INFORMATION (cont'd)

2.22 Taxes (cont'd)

(b) Deferred tax (cont'd)

Deferred tax assets are recognised for all deductible temporary differences, carry forward of unused tax credits and unused tax losses, to the extent that it is probable that taxable profit will be available against which the deductible temporary differences, and the carry forward of unused tax credits and unused tax losses can be utilised except:

- where the deferred tax asset relating to the deductible temporary difference arises from the initial recognition of an asset or liability in a transaction that is not a business combination and, at the time of the transaction, affects neither the accounting profit nor taxable profit or loss; and
- in respect of deductible temporary differences associated with investments in subsidiaries, associates and interests in joint ventures, deferred tax assets are recognised only to the extent that it is probable that the temporary differences will reverse in the foreseeable future and taxable profit will be available against which the temporary differences can be utilised.

The carrying amount of deferred tax assets is reviewed at each reporting period and reduced to the extent that it is no longer probable that sufficient taxable profit will be available to allow all or part of the deferred tax asset to be utilised. Unrecognised deferred tax assets are reassessed at end of each reporting period and are recognised to the extent that it has become probable that future taxable profit will allow the deferred tax asset to be recovered.

Deferred tax assets and liabilities are measured at the tax rates that are expected to apply to the year when the asset is realised or the liability is settled, based on tax rates (and tax laws) that have been enacted or substantively enacted at the end of each reporting period.

Deferred tax relating to items recognised outside profit or loss is recognised outside profit or loss. Deferred tax items are recognised in correlation to the underlying transaction either in other comprehensive income or directly in equity and deferred tax arising from a business combination is adjusted against goodwill on acquisition.

Sales tax (c)

Revenues, expenses and assets are recognised net of the amount of sales tax except:

- where the sales tax incurred on a purchase of assets or services is not recoverable from the taxation authority, in which case the sales tax is recognised as part of the cost of acquisition of the asset or as part of the expense item as applicable; and
- receivables and payables that are stated with the amount of sales tax included.

2.23 Segment reporting

For management purposes, the Group is organised into operating segments based on their geographical locations which are independently managed by the respective segment managers responsible for the performance of the respective segments under their charge. The segment managers report directly to the management of the Company who regularly reviews the segment results in order to allocate resources to the segments and to assess the segment performance. Additional disclosures on each of these segments are shown in Note 33, including the factors used to identify the reportable segments and the measurement basis of segment information.

2.24 Share capital and share issuance expenses

Proceeds from issuance of ordinary shares are recognised as share capital in equity. Incremental costs directly attributable to the issuance of ordinary shares are deducted against share capital.

For the financial year ended 31 December 2023

2. MATERIAL ACCOUNTING POLICY INFORMATION (cont'd)

2.25 Treasury shares

The Group's own equity instruments, which are reacquired (treasury shares) are recognised at costs and deducted from equity. No gain or loss is recognised in profit or loss on the purchase, sale, issue or cancellation of the Group's own equity instruments. Any difference between the carrying amount of treasury shares and the consideration received, if reissued, is recognised directly in equity. Voting rights related to treasury shares are nullified for the Group and no dividends are allocated to them respectively.

2.26 Contingencies

A contingent liability is:

- a possible obligation that arises from past events and whose existence will be confirmed only by the occurrence or non-occurrence of one or more uncertain future events not wholly within the control of the Group; or
- a present obligation that arises from past events but is not recognised because:
 - it is not probable that an outflow of resources embodying economic benefits will be required to settle the obligation; or
 - the amount of the obligation cannot be measured with sufficient reliability.

A contingent asset is a possible asset that arises from past events and whose existence will be confirmed only by the occurrence or non-occurrence of one or more uncertain future events not wholly within the control of the Group.

Contingent liabilities and assets are not recognised on the balance sheet of the Group, except for contingent liabilities assumed in a business combination that are present obligations and which the fair values can be reliably determined.

3. SIGNIFICANT ACCOUNTING ESTIMATES AND JUDGEMENTS

The preparation of the Group's consolidated financial statements requires management to make judgements, estimates and assumptions that affect the reported amounts of revenues, expenses, assets and liabilities, and the disclosure of contingent liabilities at the end of each reporting period. Uncertainty about these assumptions and estimates could result in outcomes that could require a material adjustment to the carrying amount of the asset or liability affected in the future periods.

3.1 Judgements made in applying accounting policies

Management is of the opinion that there is no significant judgement made in the process of applying the Group's accounting policies.

3.2 Key sources of estimation uncertainty

The key assumptions concerning the future and other key sources of estimation uncertainty at the end of the reporting period are discussed below. The Group based its assumptions and estimates on parameters available when the financial statements were prepared. Existing circumstances and assumptions about future developments, however, may change due to market changes or circumstances arising beyond the control of the Group. Such changes are reflected in the assumptions when they occur.

For the financial year ended 31 December 2023

3. SIGNIFICANT ACCOUNTING ESTIMATES AND JUDGEMENTS

3.2 Key sources of estimation uncertainty (cont'd)

(a) Impairment of intangible assets

As disclosed in Note 17 to the financial statements, the recoverable amounts of the cash-generating units which goodwill and brands have been allocated to are determined based on value-in-use calculations. The value-inuse calculations are based on a discounted cash flow model. The recoverable amount is most sensitive to the discount rates used for the discounted cash flow model as well as the expected future cash inflows and the growth rate used for extrapolation purposes. The key assumptions applied in the determination of the value-inuse are disclosed and further explained in Note 17 to the financial statements.

The carrying amount of the intangible assets as at 31 December 2023 is US\$8,800,000 (2022: US\$8,302,000).

Allowance for expected credit losses of trade receivables

The Group uses a provision matrix to calculate ECLs for trade receivables. The provision rates are based on days past due for groupings of various customer segments that have similar loss patterns.

The provision matrix is initially based on the Group's historical observed default rates. The Group will calibrate the matrix to adjust historical credit loss experience with forward-looking information. At every reporting date, historical default rates are updated and changes in the forward-looking estimates are analysed.

The assessment of the correlation between historical observed default rates, forecast economic conditions and ECLs is a significant estimate. The amount of ECLs is sensitive to changes in circumstances as well as forecasted economic conditions. The Group's historical credit loss experience and forecast of economic conditions may also not be representative of customer's actual default in the future. The information about the ECLs on the Group's trade receivables is disclosed in Note 23.

The carrying amount of trade receivables as at 31 December 2023 is US\$38,161,000 (2022: US\$31,477,000).

Variable consideration arising from discounts and rebates

Revenue is measured taking into account of discounts and rebates earned by customers on the Group's sales, which give rise to variable consideration under SFRS(I) 15. Variable consideration is estimated and is constrained to the extent that it is highly probable that a significant reversal in the amount of cumulative revenue recognised will not occur when the associated uncertainty is subsequently resolved.

The Group provides rebates to some of its customers if the customers reach a certain threshold of purchase. The Group applied the "most likely amount method" to estimate the variable consideration to which it will be entitled.

For the financial year ended 31 December 2023, the Group recognised revenue amounting to US\$425,715,000 (2022: US\$398,362,000).

(d) Uncertainty arising from on-going conflict between Russia and Ukraine

As at the date of the financial statements, the armed conflict between Russia and Ukraine is still ongoing. As the situation remains volatile and may evolve, the Group is closely monitoring the financial impact to its Russia and Ukraine operations. Based on the information available and the Group's current financial position and resources, the Group has assessed that the use of the going concern assumption remains reasonable.

For the financial year ended 31 December 2023

4. **REVENUE**

Disaggregation of revenue

00 0								
Group segments	Sale of	goods	Rental	income	Oth	ers	Total r	evenue
	2023	2022	2023	2022	2023	2022	2023	2022
	US\$'000							
Primary geographical markets								
Russia	143,260	148,384	-	-	-	-	143,260	148,384
Ukraine, Kazakhstan								
and CIS markets	110,732	91,476	5	4	-	-	110,737	91,480
South-East Asia	101,605	92,225	-	455	29	38	101,634	92,718
South Asia	49,128	39,599	-	-	-	1	49,128	39,600
Others	20,740	25,824	_	-	216	356	20,956	26,180
Total	425,465	397,508	5	459	245	395	425,715	398,362
Timing of transfer of goods or services								
At a point in time	425,465	397,508			245	395		

Rental income from the Group's operating leases is accounted for on a straight-line basis over the lease term of the contract.

OTHER INCOME

	Gro	up
	2023	2022
	US\$'000	US\$'000
Foreign exchange gain	_	3,163
Gain on disposal of property, plant and equipment	-	10
Gain on disposal of subsidiaries	-	15,287
Write-back of impairment loss on brand	498	_
Miscellaneous income	589	1,144
	1,087	19,604

OTHER EXPENSES

	Gro	up
	2023 US\$'000	2022 US\$'000
Foreign exchange loss	1,622	_
Impairment loss on investment in an associate	-	1,000
Impairment loss on brand	-	2,041
Loss on disposal of property, plant and equipment	36	
	1,658	3,041

For the financial year ended 31 December 2023

NET FINANCE INCOME/(COSTS)

	Gro	up
	2023	2022
	US\$'000	US\$'000
Interest income from:		
- Bank deposits	4,335	933
Interest expenses on:		
- Bank loans	(2,518)	(1,725)
- Lease liabilities	(511)	(209)
- Others	(510)	(225)
	796	(1,226)

8. **PROFIT BEFORE TAXATION**

The following items have been included in arriving at profit before taxation:

	Gro	up
	2023	2022
	US\$'000	US\$'000
Audit fees paid to:		
- Auditors of the Company	207	179
- Other auditors	200	213
Non-audit fees paid to:		
- Auditors of the Company	85	80
- Other auditors	90	91
Directors' fee:		
- Directors of the Group	367	315
Depreciation of property, plant and equipment	8,362	8,549
Depreciation of investment properties	-	74
Depreciation of right-of-use assets	2,453	1,886
Write-back of impairment loss on trade receivables	(112)	(119)
Impairment loss/(write-back of impairment loss) on other receivables	1	(7)
Inventories written-down/(written-back)	328	(178)
Advertising and promotion expenses	11,189	8,446
Legal and professional fees	1,642	2,033
Office upkeep and administrative expenses	2,154	2,412
Employee benefits expense (Note 32)	58,174	56,915

For the financial year ended 31 December 2023

INCOME TAX EXPENSE

Major components of income tax expenses

The major components of income tax expenses for the years ended 31 December 2023 and 2022 are:

	Gro	up
	2023	2022
	US\$'000	US\$'000
Consolidated income statement		
Current income tax		
 Current income taxation 	13,805	10,778
 Under/(over) provision in respect of prior years 	156	(109)
	13,961	10,669
Deferred income tax		
 Origination and reversal of temporary differences 	940	(271)
- Under provision in respect of prior years	1,134	240
	2,074	(31)
Income tax expense recognised in profit or loss	16,035	10,638

Relationship between tax expense and accounting profit

A reconciliation between tax expense and the product of accounting profit multiplied by the applicable corporate tax rate for the years ended 31 December 2023 and 2022 is as follows:

	Gro	up
	2023	2022
_	US\$'000	US\$'000
Accounting profit before tax	72,499	70,706
Tax at the domestic rates applicable to profits in the countries where the Group operates Adjustments:	17,934	14,632
Non-deductible expenses	2,271	1,903
Income not subject to taxation	(4,806)	(4,800)
Effect of partial tax exemption and tax relief	(691)	(650)
Deferred tax assets not recognised	1	206
Under/(over) provision of current taxation in respect of prior years	156	(109)
Under provision of deferred taxation in respect of prior years	1,134	240
Utilisation of previously unrecognised tax losses and capital allowances	_	(766)
Others	36	(18)
Income tax expense recognised in profit or loss	16,035	10,638

The above reconciliation is prepared by aggregating separate reconciliations for each national jurisdiction.

For the financial year ended 31 December 2023

10. DIVIDENDS

	Group and	Company
	2023	2022
	US\$'000	US\$'000
Declared and paid during the financial year:		
Dividends on ordinary shares:		
- Final exempt (one-tier) dividend for 2022: S\$0.0440 (2021: S\$0.0162) per share	17,294	6,368
- Special exempt (one-tier) dividend for 2022: S\$Nil (2021: S\$0.0058) per share		2,280
Proposed but not recognised as a liability as at 31 December:		
Dividends on ordinary shares, subject to shareholder approval at the Annual General Meeting:		
- Final exempt (one-tier) dividend for 2023: S\$0.0500 (2022: S\$0.0440) per share	19,483	17,294
- Special exempt (one-tier) dividend for 2023: S\$0.0500 (2022: S\$Nil) per share	19,483	_

11. EARNINGS PER SHARE

(a) Basic earnings per share

Basic earnings per share are calculated by dividing the profit for the year, net of tax, attributable to ordinary equity shareholders of the Company by the weighted average number of ordinary shares outstanding during the financial year.

The following table reflects the profit and share data used in the computation of basic earnings per share for the years ended 31 December:

	Gro	up
	2023	2022
	US\$'000	US\$'000
Net profit for the year used in computing basic earnings per share	56,508	60,097
	No. of sha	ares '000
Weighted average number of ordinary shares used in basic earnings per share computation*	525,581	532,604

The weighted average number of shares takes into account the weighted average effect of changes in treasury shares transactions during the year.

For the financial year ended 31 December 2023

11. EARNINGS PER SHARE (cont'd)

(b) Diluted earnings per share

Diluted earnings per share are calculated by dividing the profit for the year, net of tax, attributable to original equity shareholders of the Company by the weighted average number of ordinary shares outstanding during the financial year plus the weighted average number of ordinary shares that would be issued on the conversion of all the dilutive potential ordinary shares into ordinary shares.

The following table reflects the profit and shares data used in the computation of dilutive earnings per share for the years ended 31 December:

	Gro	up
	2023 US\$'000	2022 US\$'000
Net profit for the year used in computing diluted earnings per share	56,508	60,097
	No. of sha	ares '000
Weighted average number of shares issued,		
used in basic earnings per share computation*	525,581	532,604
Dilutive effect of share options	7,904	1,128
Weighted average number of ordinary shares		_
used in diluted earnings per share computation*	533,485	533,732

^{*} The weighted average number of shares takes into account the weighted average effect of changes in treasury shares transactions during the year.

In 2022, 11,864,000 share options granted to employees under the existing employee share option plans had not been included in the calculation of diluted earnings per share because they were anti-dilutive. There were none in 2023.

Since the end of the financial year, senior executives have exercised the options to acquire 6,085,000 (2022: 1,580,000) ordinary shares. There were no significant transactions involving ordinary shares or potential ordinary shares since the reporting date and before the completion of these financial statements.

NOTES TO THE FINANCIAL STATEMENTS For the financial year ended 31 December 2023

12. PROPERTY, PLANT AND EQUIPMENT

Group	Land and buildings US\$'000	Plant and machinery, furniture and other equipment US\$'000	Factory and office equipment and computers	Forklifts and motor vehicles US\$'000	Leasehold improvements US\$'000	Capital work-in- progress US\$'000	Total US\$′000
Cost							
At 1 January 2022	48,949	83,385	7,533	2,878	6,812	1,894	151,451
Additions	35	173	162	7	259	13,448	14,084
Disposals	(23)	(316)	(247)	(117)	(62)	(1)	(296)
Disposal of subsidiaries	(7,613)	(143)	(320)	(16)	(239)	(1)	(8,332)
Reclassifications	824	2,070	142	148	256	(3,740)	I
Exchange realignment	(849)	(204)	(57)	(89)	(82)	7	(1,256)
At 31 December 2022 and 1 January 2023	41,323	84,965	7,213	2,832	7,241	11,607	155,181
Additions	I	497	118	127	46	10,625	11,413
Disposals	(27)	(472)	(169)	(78)	(72)	I	(818)
Reclassifications	179	2,862	301	138	327	(3,807)	I
Exchange realignment	(105)	(1,583)	(272)	(180)	(181)	(62)	(2,383)
At 31 December 2023	41,370	86,269	7,191	2,839	7,361	18,363	163,393
Accumulated depreciation and impairment loss							
At 1 January 2022	5,650	30,192	5,819	2,082	3,764	I	47,507
Charge for the year	847	908'9	479	199		I	8,549
Disposals	I	(295)	(242)	(107)	(47)	I	(691)
Disposal of subsidiaries	(691)	(112)	(243)	(16)		I	(1,169)
Exchange realignment	(95)	(106)	(41)	(24)	(3)	I	(366)
At 31 December 2022 and 1 January 2023	5,714	35,987	5,772	2,134	4,323	I	53,930
Charge for the year	804	6,374	449	217	518	I	8,362
Disposals	(5)	(451)	(167)	(75)	(89)	I	(196)
Exchange realignment	(25)	(994)	(212)	(125)	(118)	I	(1,474)
At 31 December 2023	6,488	40,916	5,842	2,151	4,655	ı	60,052
Net carrying amount							
At 31 December 2023	34,882	45,353	1,349	688	2,706	18,363	103,341
At 31 December 2022	35,609	48,978	1,441	869	2,918	11,607	101,251

For the financial year ended 31 December 2023

12. PROPERTY, PLANT AND EQUIPMENT (cont'd)

Capitalisation of borrowing costs

The Group's property, plant and equipment include borrowing costs arising from bank loans made specifically for the purpose of the construction of an item of property, plant and equipment. During the financial year, the borrowing costs capitalised and included in capital work-in-progress amounted to US\$374,000 (2022: US\$99,000).

As at 31 December 2023, land and buildings consist of freehold properties of US\$15,754,000 (2022: US\$16,058,000) and leasehold properties of US\$19,128,000 (2022: US\$19,551,000).

The following are the carrying amounts of property, plant and equipment that are mortgaged to obtain bank loans:

	Gro	up
	2023	2022
	US\$'000	US\$'000
Land and buildings	24,420	24,848
Plant and machinery	40,355	43,852
Other equipment	2,648	2,588
Capital work-in-progress	247	739
	67,670	72,027

Information on the borrowing facilities of the Group is disclosed in Note 28.

13. LEASES

Group as a lessee

The Group has lease contracts for various items of leasehold land, office and factory premises and motor vehicles used in its operations. The Group's obligations under its leases are secured by the lessor's title to the leased assets. Generally, the Group is restricted from assigning and subleasing the leased assets. There are several lease contracts that include extension and termination options, which are further discussed below.

The Group also has certain leases of machinery, storage facilities and office premises with lease terms of 12 months or less and leases of office equipment with low value. The Group applies the 'short-term lease' and 'lease of low-value assets' recognition exemptions for these leases.

For the financial year ended 31 December 2023

13. LEASES (cont'd)

Group as a lessee (cont'd)

(a) Carrying amounts of right-of-use assets

	Office and		
Leasehold	factory	Motor	Total
	•		Total
US\$'000	US\$'000	US\$'000	US\$'000
7,112	2,022	380	9,514
566	5,539	_	6,105
(168)	(1,641)	(77)	(1,886)
-	(4)	-	(4)
_	(350)	(18)	(368)
_	(6)	-	(6)
(17)	(243)	(1)	(261)
7,493	5,317	284	13,094
644	1,297	-	1,941
(184)	(2,195)	(74)	(2,453)
_	(38)	-	(38)
(3)	(955)	6	(952)
7,950	3,426	216	11,592
	7,112 566 (168) - (17) 7,493 644 (184) - (3)	Leasehold land factory premises US\$'000 US\$'000 7,112 2,022 566 5,539 (168) (1,641) - (4) - (50) - (6) (17) (243) 7,493 5,317 644 1,297 (184) (2,195) - (38) (3) (955)	Leasehold land factory premises Motor Vehicles US\$'000 US\$'000 US\$'000 7,112 2,022 380 566 5,539 - (168) (1,641) (77) - (4) - - (350) (18) - (6) - (17) (243) (1) 7,493 5,317 284 644 1,297 - (184) (2,195) (74) - (38) - (3) (955) 6

	Motor Vehicles
Company	US\$'000
At 1 January 2022	357
Depreciation	(72)
Exchange realignment	(1)
At 31 December 2022 and 1 January 2023	284
Depreciation	(74)
Exchange realignment	5
At 31 December 2023	215

For the financial year ended 31 December 2023

13. LEASES (cont'd)

Group as a lessee (cont'd)

(b) Lease liabilities

Group		Company	
2023	2022	2023	2022
US\$'000	US\$'000	US\$'000	US\$'000
6,362	3,514	150	187
1,297	5,719	_	-
511	209	3	3
(2,490)	(2,413)	(40)	(40)
-	(390)	_	_
(38)	(6)	_	_
(965)	(271)	3	_
4,677	6,362	116	150
			_
2,170	1,710	39	37
2,507	4,652	77	113
	2023 US\$'000 6,362 1,297 511 (2,490) - (38) (965) 4,677	2023 2022 US\$'000 US\$'000 6,362 3,514 1,297 5,719 511 209 (2,490) (2,413) - (390) (38) (6) (965) (271) 4,677 6,362	2023 2022 2023 US\$'000 US\$'000 US\$'000 6,362 3,514 150 1,297 5,719 - 511 209 3 (2,490) (2,413) (40) - (390) - (38) (6) - (965) (271) 3 4,677 6,362 116 2,170 1,710 39

The maturity analysis of lease liabilities is disclosed in Note 37b.

(c) Amounts recognised in profit or loss

	Gro	Group	
	2023	2022	
	US\$'000	US\$'000	
Depreciation expense of right-of-use assets	2,453	1,886	
Interest expense on lease liabilities (Note 7)	511	209	
Lease expense not capitalised in lease liabilities and included in general and administrative expenses:			
 Expense relating to short-term leases 	1,115	1,297	
 Expense relating to low-value assets 	24	28	
Total amount recognised in profit or loss	4,103	3,420	

(d) Total cash outflow

The Group had total cash outflows for leases, including short-term leases and low-value assets, amounting to US\$4,273,000 (2022: US\$4,124,000). The Group also had non-cash additions to right-of-use assets and lease liabilities of US\$1,297,000 (2022: US\$5,719,000) in 2023.

For the financial year ended 31 December 2023

13. LEASES (cont'd)

Group as a lessee (cont'd)

(e) Extension options

The Group has several lease contracts that include extension and termination options. These options are negotiated by management to provide flexibility in managing the leased-asset portfolio and align with the Group's business needs. Management exercises judgement in determining whether these extension and termination options are reasonably certain to be exercised.

Set out below are the undiscounted potential future rental payments relating to periods following the exercise date of extension and termination options that are not included in the lease term:

	Within five years US\$'000	Group More than five years US\$'000	Total US\$′000
2023 Extension options expected not to be exercised		3,165	3,165
2022 Extension options expected not to be exercised		3,181	3,181

14. INVESTMENT PROPERTIES

	Group	
	2023	2022
Cost	US\$'000	US\$'000
At 1 January	_	15,197
Disposal of subsidiaries	_	(14,737)
Exchange realignment	_	(460)
At 31 December		
Accumulated depreciation		
At 1 January	_	1,171
Charge for the year	_	74
Disposal of subsidiaries	_	(1,192)
Exchange realignment		(53)
At 31 December		
Net carrying amount At 31 December		
Income statement: Rental income from investment properties:		
Minimum lease payments	_	455
Direct operating expenses (including repairs and maintenance) arising from:		
- Rental generating properties	-	157
 Non-rental generating properties 	_	13

For the financial year ended 31 December 2023

14. INVESTMENT PROPERTIES (cont'd)

Disposal of investment properties

During the previous year ended 31 December 2022, the Group disposed of its investment properties via the sale of its wholly-owned Singapore subsidiary, Food Empire Real Estates Pte Ltd, as disclosed in Note 15 to the financial statements.

15. INVESTMENTS IN SUBSIDIARIES

	Com	Company	
	2023	2022	
	US\$'000	US\$'000	
nquoted shares, at cost	44,485	44,485	
mposition of the Group			

Details of the subsidiaries as at 31 December are as follows:

		Percentage held by th	
Name of company (Country of incorporation)	Principal activities	2023 %	2022 %
Held by the Company			
Future Enterprises Pte Ltd (1) (Singapore)	Sales and marketing of instant food and beverages	100	100
EPIQ Food Services Pte Ltd ⁽¹⁾ (Singapore)	Investment holding	100	100
Future Investment Holdings Pte Ltd ⁽¹⁾ (Singapore)	Investment holding	100	100
Held by Future Enterprises Pte Ltd			
FER (HK) Limited (3) (Hong Kong)	Investment holding	100	100
WELLDis LLP *(5) (Kazakhstan)	Distribution, procurement, wholesale and trade of beverage products	100	100
Empire Manufacturing Sdn Bhd ⁽²⁾ (Malaysia)	Manufacturing food and beverages and real estate activities relating to own or lease property	100	100
Food Excellence Specialist Sdn Bhd ⁽²⁾ (Malaysia)	Manufacturing food and beverages	100	100
Mei Ka Fei (Hohhot) Trade Co., Ltd ⁽⁹⁾ (People's Republic of China)	Trading (import and export) of Group's products	100	100
Empire Food Trading Co Ltd ⁽⁸⁾ (Mongolia)	General trading	100	100

For the financial year ended 31 December 2023

15. INVESTMENTS IN SUBSIDIARIES (cont'd)

Composition of the Group (cont'd)

		Percentage held by the	Group
Name of company (Country of incorporation)	Principal activities	2023 %	2022 %
Held by Future Enterprises Pte Ltd (cont'd)			
Empire International Sdn Bhd ⁽²⁾ (Malaysia)	International procurement centre, procuring and selling of raw materials, processed and non-processed food and finished goods	100	100
FES Products LLC ⁽¹¹⁾ (Russia)	Manufacturing and distribution of instant food and beverages	100	100
FES (Vietnam) Co., Ltd ⁽²⁾ (Vietnam)	Manufacturing and distribution of instant food and beverages	100	100
FES UKR LLC ⁽²⁾ (Ukraine)	Production, preparation, packaging and distribution of instant beverages	100	100
Ukragroinvest-2005 LLC (5) (Ukraine)	Dormant	100	100
FE Foods Philippines Inc. (4) (Philippines)	Dormant	100	100
FE Global DMCC ⁽¹⁰⁾ (United Arab Emirates – Dubai)	Marketing management, foodstuff & beverages, snack food, tea, coffee, confectionary and chocolate trading	100	100
FE Food (Cambodia) Co., Ltd. ⁽⁶⁾ (Cambodia)	Wholesale of food and beverages	100	-
Held by FER (HK) Limited			
FES International FZE (10) (United Arab Emirates – Dafza)	Dormant	100	100
Held by Ukragroinvest-2005 LLC			
FE Production Ltd ⁽⁵⁾ (Ukraine)	Manufacturing of food products	100	100

For the financial year ended 31 December 2023

15. INVESTMENTS IN SUBSIDIARIES (cont'd)

Composition of the Group (cont'd)

		Percentage held by the	e Group
Name of company		2023	2022
(Country of incorporation)	Principal activities	%	%
Held by Future Investment Holdings Pte Ltd	d		
Coffee One Coffee System Pte Ltd (1) (Singapore)	Wholesale trade of a variety of goods without dominant products and selling rights to use intellectual property against royalty rights	51	51
Empire Manufacturing Kazakhstan LLP ⁽⁵⁾ (Kazakhstan)	Production and sales of instant coffee and tea	100	-
Hallyu Ventures Pte Ltd (1) (Singapore)	Investment holding company	51	51
Jointly held by EPIQ Food Services Pte Ltd and Future Investment Holdings Pte Ltd			
Global Food Excellence Ltd ⁽⁷⁾ (Nigeria)	Marketing support of Group's products	100	100
Indus Coffee Private Limited (2) (India)	Manufacturing and packaging of instant coffee	100	100

⁽¹⁾ Audited by Ernst & Young LLP, Singapore.

⁽²⁾ Audited by associated firms of Ernst & Young LLP, Singapore.

⁽³⁾ Audited by Chow & Ng CPA Limited.

⁽⁴⁾ Audited by Ayson Accounting and Business Center.

Not required to be audited by the law of its country of incorporation.

⁽⁶⁾ Audited by BG Associates Ltd.

⁽⁷⁾ Audited by UHY Maaji and Co.

⁽⁸⁾ Audited by Peace and Perfect Audit LLC.

Audited by Hohhot Jing Xiang Lian He Accounting Firm.

⁽¹⁰⁾ Audited by Rao & Ross Chartered Accountants.

Audited by TSATR – Audit Services LLC. (11)

WELLDis LLP is audited by Grant Thornton LLP, Kazakhstan for the purposes of group reporting.

For the financial year ended 31 December 2023

15. INVESTMENTS IN SUBSIDIARIES (cont'd)

Disposal of subsidiaries

During the previous year ended 31 December 2022, the interests in the following subsidiaries were disposed of:

	Equity interest disposed by the Group
Name of subsidiaries disposed	%
BVBA Food Expert	100
Food Empire Real Estates Pte Ltd	100
Tea Avenue (Private) Limited	72
Tea Avenue Pte Ltd	72
The value of assets and liabilities of the subsidiaries at the date of disposal were as follows:	
	2022
	US\$'000
Current	
Assets	2,550
Liabilities	(17,228)
Net current liabilities	(14,678)
Non-current	
Assets	21,040
Liabilities	(600)
Net non-current assets	20,440
Carrying value of net assets	5,762_
The cash flow effect of the disposal was as follows:	
	2022
	US\$'000
Cash consideration	20,937
Net assets derecognised	(5,762)
Derecognition of non-controlling interest	112
Gain on disposal of subsidiaries	15,287
Net cash inflow on disposal of subsidiaries	
Cash consideration	20,937
Less: Cash and cash equivalents of subsidiaries	(705)
Net cash inflow from disposal of subsidiaries	20,232

For the financial year ended 31 December 2023

16. INVESTMENTS IN ASSOCIATES AND JOINT VENTURE

The Group's investments in associates and joint venture are summarised below:

	Group	
	2023	2022
	US\$'000	US\$'000
Investments in associates		
Caffe Bene Co., Ltd.	-	-
Triple Ace Ventures Limited	3,588	4,472
Empire Teas (PVT) Ltd	5,322	4,748
Other associates		311
	8,910	9,531
Investment in joint venture		
Tea House LLP	3,715	2,299
	12,625	11,830

Details of the associates and joint venture are as follows:

		Percentage held by the	
Name of company		2023	2022
(Country of incorporation)	Principal activities	%	%
Held by subsidiaries			
Caffe Bene Co., Ltd. ⁽¹⁾ (South Korea)	Coffee house chain	19.18	19.18
Triple Ace Ventures Limited ⁽²⁾ (British Virgin Islands)	Investment holding	50.00	50.00
Empire Teas (PVT) Ltd ⁽³⁾ (Sri Lanka)	Exporter of bulk, packet and bagged tea	30.00	30.00
101 Caffe S.r.l. ⁽⁴⁾ (The Republic of Italy)	Distribution of coffee paraphernalia including pods, pads and capsules through its franchise network	22.48	22.48
Positive Food Ventures Private Limited (5) (India)	Manufacturing and marketing ready-to-drink beverages	33.13	33.13
Tea House LLP ⁽⁶⁾ (Kazakhstan)	Production and sale of tea and infusions	50.50	50.50

 $^{^{\}mbox{\scriptsize (1)}}$ Audited by Dong-A & Song-Kang Accounting Corporation, Korea.

⁽²⁾ Audited by N.D,S & Co, Chartered Accountants, India.

⁽³⁾ Audited by Ernst & Young, Sri Lanka.

⁽⁴⁾ Audited by BDO, Italy.

Positive Food Ventures Private Limited has changed their auditor from M. P. & Associates, India in 2022 to Chirag Sehgal & Co., Chartered Accountants in 2023.

Not required to be audited by the law of its country of incorporation.

For the financial year ended 31 December 2023

16. INVESTMENTS IN ASSOCIATES AND JOINT VENTURE (cont'd)

The summarised financial information in respect of the Group's material associates and joint venture based on their financial statements and a reconciliation with the carrying amount of the investment in the consolidated financial statements are as follows:

Summarised balance sheet

	Caffe	Dono	Triple	Λ.σ.ο	Emnis	- T	Tea H	01160
	Co.,		Triple Ventures		Empire (PVT)		LL	
	2023	2022	2023	2022	2023	2022	2023	2022
	US\$'000	US\$'000	US\$'000	US\$'000	US\$'000	US\$'000	US\$'000	US\$'000
Current assets	1,910	3,064	2,543	1,967	48,314	41,104	11,954	4,054
Non-current assets	5,411	7,002	8,417	11,143	6,611	5,806	1,870	2,033
Total assets	7,321	10,066	10,960	13,110	54,925	46,910	13,824	6,087
Current liabilities	(13,550)	(12,123)	(3,709)	(4,116)	(35,651)	(27,154)	(2,121)	(2,242)
Non-current liabilities	(11,987)	(14,586)	(74)	(50)	(1,534)	(3,931)	(8,340)	(1,223)
Total liabilities	(25,537)	(26,709)	(3,783)	(4,166)	(37,185)	(31,085)	(10,461)	(3,465)
Net (liabilities)/assets	(18,216)	(16,643)	7,177	8,944	17,740	15,825	3,363	2,622
Barrier Cale								
Proportion of the	10 100/	10 100/	FO 000/	FO 000/	20.000/	20.000/	FO FO0/	FO FOW
Group's ownership	19.18%_	19.18%	50.00%	50.00%	30.00%	30.00%	50.50%	50.50%
Group's share of net								
(liabilities)/assets	(3,493)	(3,192)	3,588	4,472	5,322	4,748	1,698	1,324
Goodwill on acquisition	8,440	8,440	-	-,	-	-	-	962
Fair value adjustment	-,	-,						
on acquisition	2,123	2,123	-	-	-	_	1,998	-
Impairment loss	(4,281)	(4,281)	-	-	_	_	-	_
Accumulated share of								
unrecognised losses	880	579	-	-	-	-	-	-
Others	(3,669)	(3,669)	_	_			19	13_
Carrying amount of the			2.502	4 470	F 222	4 7 40	2 74 5	2 200
investments			3,588	4,472	5,322	4,748	3,715	2,299

Summarised statement of comprehensive income

	Caffe Co.,		Triple Ventures		Empir (PVT		Tea H Ll	
	2023	2022	2023	2022	2023	2022	2023	2022
	US\$'000	US\$'000	US\$'000	US\$'000	US\$'000	US\$'000	US\$'000	US\$'000
Revenue	10,327	13,047	2,785	3,528	87,618	56,016	12,399	11,032
(Loss)/profit after tax	(1,625)	(468)	359	1,240	442	8,445	705	(366)
Other comprehensive income	52	718	(2,126)	437	1,834	(4,389)	36	41
Total comprehensive income	(1,573)	250	(1,767)	1,677	2,276	4,056	741	(325)

For the financial year ended 31 December 2023

16. INVESTMENTS IN ASSOCIATES AND JOINT VENTURE (cont'd)

Aggregate information about the Group's investments in associates that are not individually material are as follows:

	Group		
	2023	2022	
	US\$'000	US\$'000	
Loss for the year	(1,825)	(2,162)	
Other comprehensive income	(57)	431	
Total comprehensive income	(1,882)	(1,731)	

During the year ended 31 December 2023, the Group received dividend income from Empire Teas (PVT) Ltd of US\$108,000 (2022: US\$65,000).

Acquisition of a joint venture

During the previous year ended 31 December 2022, the Group's wholly owned subsidiary, Future Enterprises Pte Ltd ("FEPL") entered into a sale and purchase agreement on 18 October 2022 to acquire a total of 50.50% equity interest in Tea House LLP ("Tea House") (the "Acquisition") for a cash consideration of US\$2,450,000. During the year ended 31 December 2023, the Group completed the purchase price allocation exercise of Tea House and recognised a gain on bargain purchase of US\$1,036,000. The gain of bargain purchase is presented under the "share of results of associates and joint venture" line item of the consolidated income statement. The Group classified Tea House as a joint venture as the Group has joint control of Tea House.

The fair value of the identifiable assets and liabilities of Tea House as at the acquisition date were:

	Fair value recognised on acquisition
	2023
	US\$'000
Current assets	4,941
Non-current assets	4,060
Total assets	9,001_
Current liabilities Non-current liabilities Total liabilities	(2,091) (8) (2,099)
Total identifiable net assets at fair value	6,902
Proportion of the Group's ownership	50.50%
Group's share of net identifiable assets Bargain purchase on acquisition Total cash consideration paid	3,486 (1,036) 2,450
•	

Impairment loss

During the previous year ended 31 December 2022, the Group recognised an impairment loss on investment in 101 Caffe S.r.l of US\$1,000,000 to reduce the net carrying amount of the investment to its recoverable amount. The recoverable amount is determined based on the associate's value-in-use. The pre-tax discount rate and long-term growth rate used in the value-in-use calculations were 19.74% and 1.0% respectively.

For the financial year ended 31 December 2023

17. INTANGIBLE ASSETS

	Goodwill	Group Brand	Total
	US\$'000	US\$'000	US\$'000
Cost			
At 1 January 2022, 31 December 2022, 1 January 2023 and 31 December 2023	7,489	8,361	15,850
Accumulated impairment			
At 1 January 2022	805	4,702	5,507
Impairment loss		2,041	2,041
At 31 December 2022 and 1 January 2023	805	6,743	7,548
Write-back of impairment loss		(498)	(498)
At 31 December 2023	805	6,245	7,050
Net carrying amount At 31 December 2023	6,684	2,116	8,800
		2,110	0,000
At 31 December 2022	6,684	1,618	8,302

Impairment testing of goodwill and brand

Goodwill and brand acquired through business combinations have been allocated to the Group's cash-generating units ("CGUs") or group of CGUs for impairment testing.

The carrying amounts of goodwill and brand allocated to each of the Group's CGUs or group of CGUs are as follows:

	Group		
	2023	2022	
	US\$'000	US\$'000	
Goodwill - Procurement business for the Group's Russia operating segment - Manufacturing and trading businesses in Malaysia	4,797 1,887	4,797 1,887	
	6,684	6,684	
Brand	2,116	1,618	
	8,800	8,302	

For the financial year ended 31 December 2023

17. INTANGIBLE ASSETS (cont'd)

The recoverable amounts of the Group's CGUs or group of CGUs have been determined based on value-in-use calculations using cash flow projections from financial budgets approved by management covering a five-year period. The pre-tax discount rate applied to the cash flow projections and the forecasted growth rate used to extrapolate cash flow projections beyond the five-year period are as follows:

		Goodwill				nd
			Manufacturing and trading businesses in Malaysia			
	2023	2022	2023	2022	2023	2022
Terminal growth rates	1.00%	1.00%	1.00%	1.00%	1.00%	1.00%
Pre-tax discount rates	30.05%	22.84%	23.27%	23.65%	36.01%	40.34%

Key assumptions used in the value-in-use calculations

The calculations of value-in-use for the Group's CGUs or group of CGUs are most sensitive to the following assumptions:

Forecasted sales growth – For the first five years of forecasted sales growth, sales are based on actual values achieved in the years preceding the start of the budget period. These are adjusted over the budget period of the next five years. An average sales growth of 5% (2022: 5%) and 4% (2022: 5%) per annum were applied for brand and goodwill respectively for the next five years.

Royalty rate - Royalty rates are based on the median royalty rates of an average of comparable royalty rates extracted from a published database provider.

Terminal growth rates - The forecasted growth rates beyond the five years period are based on published industry research and do not exceed the long-term average growth rate for the mature industry that the Group's CGU or group of CGUs are in.

Pre-tax discount rates - Discount rates represent the current market assessment of the risks specific to each CGU or group of CGUs, regarding the time value of money and individual risks of the underlying assets which have not been incorporated in the cash flow estimates. The discount rate calculation is based on the specific circumstances of the Group and its operating segments and derived from its weighted average cost of capital ("WACC"). The WACC takes into account both debt and equity. The cost of equity is derived from the expected return on investment by the Group's investors. The cost of debt is based on the interest-bearing borrowings the Group is obliged to service. Segmentspecific risk is incorporated by applying individual beta factors. The beta factors are evaluated annually based on publicly available market data.

Sensitivity to changes in assumptions

With regard to the assessment of value-in-use for the Group's CGUs or group of CGUs, management believes that no reasonably possible change in all of the above key assumptions would cause the recoverable amounts of the units to materially fall below its carrying amount.

Impairment loss

During the year, the Group recognised a write-back of impairment loss of US\$498,000 on its brand due to improvement in the performance of the brand. In previous financial year ended 31 December 2022, the Group recognised an impairment loss of US\$2,041,000 on its brand.

For the financial year ended 31 December 2023

18. DEFERRED TAX

Deferred tax as at 31 December relates to the following:

	Group		
	2023	2022	
	US\$'000	US\$'000	
Deferred tax assets/(liabilities):			
Provisions	1,850	2,178	
Unutilised tax losses	480	2,700	
Excess of net book value over tax written down value	(7,974)	(7,703)	
Unrealised profits on inventories	2,001	1,176	
Others	103	399	
Exchange realignment	(294)	(250)	
	(3,834)	(1,500)	
Presented as:			
Deferred tax assets	3,861	3,675	
Deferred tax liabilities	(7,695)	(5,175)	

Deferred tax assets and deferred tax liabilities are offset when there is a legally enforceable right to set-off current tax assets against current tax liabilities, and when deferred tax assets and the deferred tax liabilities relate to the same taxation authority.

Deferred tax assets are recognised to the extent that realisation of the related tax benefits through future taxable profits are probable.

Unrecognised tax losses

At the end of the reporting period, the Group has tax losses of approximately US\$2,535,000 (2022: US\$6,002,000) that are available for offset against future taxable profits of the companies in which the losses arose, for which no deferred tax asset is recognised due to uncertainty of its recoverability. The use of these unutilised tax losses is subject to the agreement of the tax authorities and compliance with certain provisions of the tax legislation of the respective countries in which the subsidiaries operate. The tax losses have no expiry date except for amounts of US\$2,449,000 (2022: US\$5,303,000) which have expiry periods ranging from 1 to 10 years from the date that the losses were incurred.

Unrecognised temporary differences relating to investments in subsidiaries

At the end of the reporting period, no deferred tax liability (2022: US\$Nil) has been recognised for taxes that would be payable on the undistributed earnings of certain of the Group's subsidiaries as the Group has determined that undistributed earnings of its subsidiaries will not be distributed in the foreseeable future.

Such temporary differences for which no deferred tax liability has been recognised amounted to US\$83,681,000 (2022: US\$57,194,000).

Tax consequences of proposed dividends

There are no income tax consequences (2022: US\$Nil) attached to the dividends to the shareholders proposed by the Company but not recognised as a liability in the financial statements (Note 10).

For the financial year ended 31 December 2023

19. INVENTORIES

	Group	
	2023	2022
	US\$'000	US\$'000
Balance sheet:		
Raw materials	31,409	35,699
Packaging materials	10,319	10,979
Finished products/trading goods	34,992	27,352
Total inventories at lower of cost and net realisable value	76,720	74,030
Income statement:		
Inventories recognised as an expense in cost of sales	229,510	223,301
Inclusive of the following charge: – Inventories written-down/(written-back)	328	(178)

The write-back of inventories was made when the related inventories were sold above their carrying amounts in 2022.

20. AMOUNTS DUE FROM/(TO) SUBSIDIARIES (NON-TRADE)

	Company		
	2023 US\$'000	2022 US\$'000	
Amounts due from subsidiaries	14,331	31,433	
Amounts due to subsidiaries	(21)	(53)	

The amounts due from and due to subsidiaries are unsecured, non-interest bearing, expected to be settled in cash and are repayable on demand.

21. AMOUNTS DUE FROM/(TO) ASSOCIATES AND JOINT VENTURE (NON-TRADE)

	Group		
	2023	2022	
	US\$'000	US\$'000	
Non-current			
Loan to joint venture	4,040	1,000	
Current Amount due from an associate	1,118	1,711	
Amount due from joint venture	15	2	
Amount due to joint venture	(178)		

For the financial year ended 31 December 2023

21. AMOUNTS DUE FROM/(TO) ASSOCIATES AND JOINT VENTURE (NON-TRADE) (cont'd)

The Group has loans to associates that are impaired at the end of the reporting period. The movement in allowance accounts used to record the impairment are as follows:

	Group	
	2023	2022
	US\$'000	US\$'000
Loans to associates Allowance for impairment	5,364 (5,364)	5,359 (5,359)
Allowance for impairment	(3,304)	(3,333)
	Group Individually impaired	
	2023 US\$'000	2022 US\$'000
Movement in allowance accounts:		
At 1 January	5,359	5,295
Addition	5	64
At 31 December	5,364	5,359

Amounts due from/(to) associates and joint venture (non-trade)

The current amount due from an associate is unsecured, non-interest bearing, expected to be settled in cash and is repayable on demand.

The current amount due from joint venture relates to the interest charged on the loan arrangement with the Group's joint venture, Tea House LLP (Note 16). The amount is unsecured, interest bearing, expected to be settled in cash and is repayable on demand.

The current amount due to joint venture is unsecured, non-interest bearing, expected to be settled in cash and is repayable on demand.

Loans to associates and joint venture

Loan to joint venture is unsecured, bears interest at 8.4% per annum (2022: 4.0%) and expected to be settled in cash and is repayable in instalments from 2026 to 2029.

Loans to associates are unsecured, non-interest bearing and repayable on demand. The loans are repayable either by cash or by issuance of common shares by the associates. The loans remain fully impaired as of 31 December 2023 and 2022.

For the financial year ended 31 December 2023

22. AMOUNTS DUE FROM/(TO) RELATED PARTIES

	Group	
	2023	2022
	US\$'000	US\$'000
Amounts due from related parties (trade)	191	274
Amount due to a related party (non-trade)	(792)	(754)

The amounts due from related parties are unsecured, non-interest bearing and are on 30 to 60 days' credit terms.

The amount due to a related party is unsecured, non-interest bearing and is repayable on demand.

23. TRADE RECEIVABLES

	Group	
	2023	2022
	US\$'000	US\$'000
Trade receivables	39,418	33,143
Allowance for expected credit losses	(1,257)	(1,666)
	38,161	31,477

Trade receivables are non-interest bearing and are generally on 30 to 90 days' terms. They are recognised at their original invoice amounts which represent their fair values on initial recognition.

Significant trade receivables denominated in foreign currencies at 31 December are as follows:

	Group	
	2023	2022
	US\$'000	US\$'000
United States Dollar	5,409	4,319
Euro	-	270
Malaysia Ringgit	2,434	2,355

Expected credit losses

The movement in allowance for expected credit losses of trade receivables is computed based on lifetime ECL are as follows:

	Gro	Group	
	2023	2022	
	US\$'000	US\$'000	
Movement in allowance accounts:			
At 1 January	1,666	1,730	
Charge for the year	7	571	
Written off	(4)	-	
Written back	(119)	(690)	
Exchange realignment	(293)	55	
At 31 December	1,257	1,666	

For the financial year ended 31 December 2023

24. OTHER RECEIVABLES

	Group		Comp	any
	2023	2022	2023	2022
	US\$'000	US\$'000	US\$'000	US\$'000
Staff advances	236	100	-	-
Tax recoverable	3,169	1,227	-	-
Sundry receivables	1,262	1,878	10	_
Allowance for doubtful receivables	(38)	(37)	-	-
	4,629	3,168	10	_
Current	4,240	3,168	10	_
Non-current	389		_	_

	Group Individually impaired		
	2023	2022	
_	US\$'000	US\$'000	
Movement in allowance accounts:			
At 1 January	37	37	
Charge for the year	1	21	
Written back	_	(28)	
Exchange realignment	_	7	
At 31 December	38	37	

Staff advances are unsecured and non-interest bearing.

25. CASH AND CASH EQUIVALENTS

	Group		Company	
	2023	2022	2023	2022
	US\$'000	US\$'000	US\$'000	US\$'000
Cash at banks and on hand	45,071	61,350	1,618	1,070
Short-term deposits	86,215	64,246	36,031	_
Cash and short-term deposits	131,286	125,596	37,649	1,070

Cash at banks earns interest at floating rates based on daily bank deposit rates. Short-term deposits earn interest at the respective short-term deposit rates.

For the financial year ended 31 December 2023

25. CASH AND CASH EQUIVALENTS (cont'd)

Significant cash and short-term deposits denominated in foreign currencies at 31 December are as follows:

	Group		Company	
	2023	2022	2023	2022
	US\$'000	US\$'000	US\$'000	US\$'000
United States Dollar	4,442	1,684	803	817
Singapore Dollar	762	5,718	-	-
Euro	303	352	-	-
Malaysia Ringgit	1,056	1,244	-	_
Russian Ruble		4		

26. TRADE PAYABLES AND ACCRUALS

	Group		Company	
	2023 2022 2023	2023 2022	2022 2023 2023	2022
	US\$'000	US\$'000	US\$'000	US\$'000
Trade payables	28,981	26,818	461	68
Accruals	20,789	21,540	5,636	5,833
Total trade payables and accruals	49,770	48,358	6,097	5,901

Trade payables are non-interest bearing and normally settled on 60 days' terms.

Significant trade payables and accruals denominated in foreign currencies as at 31 December are as follows:

	Group		Company	
	2023	2022	2023	2022
	US\$'000	US\$'000	US\$'000	US\$'000
United States Dollar	5,213	6,783	4,428	4,741
Singapore Dollar	1,699	1,443	-	-
Euro	480	1,588	-	-
Malaysia Ringgit	5,499	6,479	_	_

27. AMOUNTS DUE TO ASSOCIATES (TRADE)

	Gro	up
	2023	2022
	US\$'000	US\$'000
Amounts due to associates (trade)	188	213

The amounts due to associates are unsecured, non-interest bearing and repayable on demand.

For the financial year ended 31 December 2023

28. INTEREST-BEARING LOANS AND BORROWINGS

				Group		
				2023	2022	
			_	US\$'000	US\$'000	
Current						
Revolving c				3,621	4,239	
Term loans			-	11,412	9,239	
			_	15,033	13,478	
Non-curre						
Term loans			-	21,387	24,776	
Total loans	and borrowings			36,420	38,254	
			-	0.07.10	00,00	
				Gro	up	
	Denomination	Interest (p.a)	Maturity	2023	2022	
			_	US\$'000	US\$'000	
	volving Credit					
Loan 1	USD	SOFR + 1.60% to 2.25%	2024/2023	3,621	4,239	
				3,621	4,239	
Current Te	rm I oans					
Loan 2	USD	COF + 1.75%	2024/2023	1,530	210	
Loan 3	USD	SOFR + 2.45%	2024/2023	8,700	7,800	
Loan 4	SGD	1.75%	2024/2023	1,182	1,229	
	502	5.0		11,412	9,239	
				,	3,233	
Non-Curre	nt Term Loans					
Loan 2	USD	COF + 1.75%	2029	8,124	1,652	
Loan 3	USD	SOFR + 2.45%	2026	13,263	21,963	
Loan 4	SGD	1.75%	2024	-	1,161	
			-	21,387	24,776	
			-	•	·	
Total loans	s and borrowings			36,420	38,254	
	· ·		-		-	

COF - Cost of Funds is the difference between the average yield of interest obtained from loans and the average rate of interest paid for deposits and other such funds.

⁻ The Secured Overnight Financing Rate is a benchmark interest rate for dollar-denominated derivatives and loans that will replace LIBOR.

For the financial year ended 31 December 2023

28. INTEREST-BEARING LOANS AND BORROWINGS (cont'd)

	Gro	up
	2023 2022	
	US\$'000	US\$'000
Secured ¹	35,238	35,864
Unsecured ²	1,182	2,390
Total loans and borrowings	36,420	38,254

The loans are secured by mortgages on the borrowing subsidiaries' leasehold and freehold properties, plant, equipment and machineries, inventories, trade and other receivables and corporate guarantees issued by the ultimate holding company.

A reconciliation of liabilities arising from the Group's financing activities is as follows:

			No	n-cash chan	ges	
	1 January 2023	Cash flows	Foreign exchange movement	Accretion of interest	Disposal of subsidiaries	31 December 2023
	US\$'000	US\$'000	US\$'000	US\$'000	US\$'000	US\$'000
Loans and borrowings	38,254	(4,385)	33	2,518		36,420
			No	n-cash chan	ges	
	1 January 2022	Cash flows	Foreign exchange movement	Accretion of interest	Disposal of subsidiaries	31 December 2022
	US\$'000	US\$'000	US\$'000	US\$'000	US\$'000	US\$'000
Loans and borrowings	49,806	(13,071)	(34)	1,725	(172)	38,254

29. OTHER PAYABLES

	Group		Company				
	2023 2022		2023	2023 2022	2023 2022 2023		2022
	US\$'000	US\$'000	US\$'000	US\$'000			
Rental and other deposits	233	172	_	_			
Advance payments received from customers	1,616	665	-	_			
Payables for purchase of property, plant and equipment	274	852	-	_			
Sundry payables	1,560	2,723	281	_			
Total other payables	3,683	4,412	281	_			

The sundry payables are non-interest bearing and are normally settled on 120 days' terms.

The loans are unsecured and are covered by corporate guarantees issued by the Company.

For the financial year ended 31 December 2023

30. SHARE CAPITAL AND TREASURY SHARES

(a) Share capital

	Group and Company	
	2023	2022
	US\$'000	US\$'000
Issued and fully paid:		
At beginning of the year		
548,072,999 (2022: 545,767,999) ordinary shares including treasury shares	46,168	45,420
Issued under employee share option		
50,000 (2022: 2,105,000) ordinary shares issued at exercise price of S\$0.308	15	618
1,430,000 (2022: 200,000) ordinary shares issued at exercise price of S\$0.669	945	130
130,000 (2022: Nil) ordinary shares issued at exercise price of S\$0.556	70	-
400,000 (2022: Nil) ordinary shares issued at exercise price of S\$0.679	265	-
60,000 (2022: Nil) ordinary shares issued at exercise price of S\$0.667	39	_
At end of the year		
550,142,999 (2022: 548,072,999) ordinary shares including treasury shares	47,502	46,168

The holders of ordinary shares are entitled to receive dividends as and when declared by the Company, All ordinary shares carry one vote per share without restrictions. The ordinary shares have no par value.

As at the end of the year, the total number of unissued ordinary shares of the Company under options granted to eligible employees and Directors under the 2012 Option Scheme and 2022 Option Scheme amounted to 12,740,000 (2022: 16,540,000) and 6,670,000 (2022: 3,450,000) shares respectively. Details of outstanding options are set out in Note 32.

(b) Treasury shares

	Group and	Company
	2023	2022
_	US\$'000	US\$'000
At beginning of the year		
14,297,300 (2022: 8,569,400) treasury shares	6,569	4,242
Purchase of 10,101,300 (2022: 5,727,900) treasury shares	7,595	2,327
310,000 (2022: Nil) treasury shares reissued pursuant to equity compensation plan_	(163)	
At end of the year		
24,088,600 (2022: 14,297,300) treasury shares	14,001	6,569

Treasury shares relate to ordinary shares of the Company that are held by the Company.

For the financial year ended 31 December 2023

31. RESERVES

	Gro	up	Comp	any
	2023	2022	2023	2022
	US\$'000	US\$'000	US\$'000	US\$'000
Foreign currency translation reserve	(26,854)	(12,404)	1,415	913
Share-based payment reserve	3,939	3,667	3,939	3,667
Accumulated profits	285,056	245,842	51,241	26,956
	262,141	237,105	56,595	31,536

(a) Foreign currency translation reserve

The foreign currency translation reserve represents exchange differences arising from the translation of the financial statements of foreign operations whose functional currencies are different from that of the Group's presentation currency.

(b) Share-based payment reserve

The share-based payment reserve represents the equity-settled share options granted to employees (Note 32). The reserve is made up of the cumulative value of services rendered from employees recorded over the vesting period commencing from the grant date of equity-settled share options, and is reduced by the expiry or exercise of the share options.

32. EMPLOYEE BENEFITS

	Gro	up
	2023	2022
	US\$'000	US\$'000
Salaries, wages and other staff benefits	52,306	51,262
Employer's contribution to defined contribution plans, including Central Provident Fund	5,205	5,327
Value of employee services received from the issuance of share options and share awards	663	326
	58,174	56,915

The Food Empire Holdings Limited Share Option Scheme (the "2012 Option Scheme") was approved and adopted at the Company's Extraordinary General Meeting held on 27 April 2012 which has since expired on 22 April 2022.

The Food Empire Holdings Limited Share Option Scheme (the "2022 Option Scheme") was approved and adopted at the Company's Extraordinary General Meeting held on 22 April 2022.

The 2012 Option Scheme and 2022 Option Scheme applies to eligible employees and Directors of the Group, other than the controlling shareholders who are not Directors or employees. The participation of Directors who are controlling shareholders, associates of controlling shareholders or nominated by the controlling shareholders of the Group is subject to independent shareholders' approval.

The total number of shares in respect of which options may be offered shall not exceed 15% of the Company's total issued share capital (excluding Shares held by the Company as treasury shares and subsidiary holdings, if any) on the day immediately preceding the offer date.

The offer price of the options may be set at market price or at a price which is greater than the market price at the time of grant, at the discretion of the Remuneration Committee ("RC").

The option period shall commence after 1 year from the offer date if the offer price is the prevailing market price.

The 2012 Option Scheme and 2022 Option Scheme are administered by the RC.

For the financial year ended 31 December 2023

32. EMPLOYEE BENEFITS (cont'd)

Movements in the number of share options outstanding under the 2012 Option Scheme and 2022 Option Scheme as at 31 December 2023 and the details of the 2012 Option Scheme and 2022 Option Scheme are as follows:

	Number of holders at end of year	Number of options outstanding at 1.1.2023	Number of options granted during the financial year	Number of options lapsed during the financial year	Number of options exercised during the	Number of options outstanding p at 31.12.2023	Exercise price per share S\$	Exercise period	Remaining contractual life (years)
2012 Option Scheme 2013 Options	I	2,930,000	I	(1,500,000)	(1,430,000)	I	0.669	8 March 2014 to 7 March 2023	I
2016 Options	4	680,000	I	I	(250,000)	430,000	0.308	4 July 2017 to 3 July 2026	2.5
2017 Options	9	550,000	I	I	I	550,000	0.693	23 May 2018 to 22 May 2027	3.4
2018 Options	∞	3,650,000	I	I	(400,000)	3,250,000	0.679	16 March 2019 to 15 March 2028	4.3
2019 Options	16	4,090,000	I	I	(160,000)	3,930,000(1)	0.556	15 March 2020 to 14 March 2029	5.3
2020 Options	18	4,640,000	I	I	(000'09)	4,580,000(2)	0.667	6 March 2021 to 5 March 2030	6.3
		16,540,000	ı	(1,500,000)	(2,300,000)	12,740,000			
2022 Option Scheme 2022 Options	19	3,450,000	I	I	(80,000)	3,370,000(3)	0.536	1 June 2023 to	8.4
2023 Options	20	I	3,300,000	I	I	3,300,000 ⁽⁴⁾	1.004	31 May 2032 1 June 2024 to 31 May 2033	9.4
	. •	19,990,000	3,300,000	(1,500,000)	(2,380,000)	19,410,000		7 4000	
Weighted average exercise price per share (S\$)	ercise price	0.613	1.004	0.669	0.621	0.674			

Includes 100,000 outstanding options which are exercisable from 15 March 2020 to 14 March 2024.

⁽²⁾ Includes 200,000 outstanding options which are exercisable from 6 March 2021 to 5 March 2025.

⁽³⁾ Includes 200,000 outstanding options which are exercisable from 1 June 2023 to 31 May 2027.

⁽⁴⁾ Includes 200,000 outstanding options which are exercisable from 1 June 2024 to 31 May 2028.

NOTES TO THE FINANCIAL STATEMENTS For the financial year ended 31 December 2023

32. EMPLOYEE BENEFITS (cont'd)

Movements in the number of share options outstanding under the 2012 Option Scheme and 2022 Option Scheme as at 31 December 2022 and the details of the 2012 Option Scheme and 2022 Option Scheme are as follows:

	Number of holders at end of year	Number of options outstanding at 1.1.2022	Number of options granted during the financial year	Number of options lapsed during the financial year	Number of options exercised during the financial year	Number of options outstanding l at 31.12.2022	Exercise price per share S\$	Exercise period	Remaining contractual life (years)
2012 Option Scheme 2013 Options	12	3,430,000	I	(300,000)	(200,000)	2,930,000	0.669	8 March 2014 to 7 March 2023	0.2
2016 Options	10	3,085,000	I	(300,000)	(2,105,000)	000'089	0.308	4 July 2017 to	3.5
2017 Options	9	550,000	I	I	ı	250,000	0.693	2) July 2020 23 May 2018 to 22 May 2027	4.4
2018 Options	10	3,950,000	I	(300,000)	ı	3,650,000(1)	0.679	25 May 2027 16 March 2019 to 15 March 2028	5.3
2019 Options	18	4,590,000	I	(500,000)	I	4,090,000(2)	0.556	15 March 2020 to	6.3
2020 Options	19	5,140,000	I	(500,000)	I	4,640,000(3)	0.667	6 March 2021 to	7.3
		20,745,000	1	(1,900,000)	(2,305,000)	16,540,000		ט ועומי כון אסטס	
2022 Option Scheme 2022 Options	19	I	3,450,000	I	I	3,450,000(4)	0.536	1 June 2023 to	9.4
		20,745,000	3,450,000	(1,900,000)	(2,305,000)	19,990,000		J 1 1 1 1 2 2 2 2 2 2 2 2 2 2 2 2 2 2 2	
Weighted average exercise price per share (S\$)	ercise b)	0.592	0.536	0.583	0.339	0.613			

⁽i) Includes 100,000 outstanding options which are exercisable from 16 March 2019 to 15 March 2023.

⁽²⁾ Includes 130,000 outstanding options which are exercisable from 15 March 2020 to 14 March 2024.

⁽³⁾ Includes 260,000 outstanding options which are exercisable from 6 March 2021 to 5 March 2025.

⁽⁴⁾ Includes 200,000 outstanding options which are exercisable from 1 June 2023 to 31 May 2027.

For the financial year ended 31 December 2023

32. EMPLOYEE BENEFITS (cont'd)

Out of the 19,410,000 (2022: 19,990,000) outstanding options on 31 December 2023, 14,040,000 (2022: 15,100,000) share options are exercisable as at 31 December 2023.

The fair value of the share options as at the date of grant was estimated by an external valuer using Black Scholes Valuation Model and Trinomial Tree Model, taking into account the terms and conditions under which the options were granted. The inputs to the model used for the options granted are shown below:

(a) 2016 Options

	Group Grant – 10 years
Average dividend per share (S\$)	0.00975
Expected volatility (%)	45.921
Risk-free rate (%)	1.474
Expected life of option (years)	5.6
Weighted average share price (S\$)	0.308

(b) 2017 Options

	Group Grant – 10 years
Average dividend per share (S\$)	0.0065
Expected volatility (%)	49.123
Risk-free rate (%)	1.654
Expected life of option (years)	5.78
Weighted average share price (S\$)	0.693

(c) 2018 Options

	Group
	Grant – 10 years
Average dividend per share (S\$)	0.00643
Expected volatility (%)	46.206
Risk-free rate (%)	2.163
Expected life of option (years)	5.89
Weighted average share price (S\$)	0.679

(d) 2019 Options

	Group Grant – 10 years
Average dividend per share (S\$)	0.00637
Expected volatility (%)	44.859
Risk-free rate (%)	2.080
Expected life of option (years)	6.05
Weighted average share price (S\$)	0.556

For the financial year ended 31 December 2023

32. EMPLOYEE BENEFITS (cont'd)

(e) 2020 Options

	Group Grant – 10 years
Average dividend per share (S\$)	0.00642
Expected volatility (%)	43.268
Risk-free rate (%)	1.120
Expected life of option (years)	6.25
Weighted average share price (S\$)	0.667
2022 Options	

(f)

	Grant – 10 years
Average dividend per share (S\$)	0.00816
Expected volatility (%)	43.530
Risk-free rate (%)	2.630
Expected life of option (years)	6.88
Weighted average share price (S\$)	0.536

Group

2023 Options

	Group
	Grant – 10 years
Average dividend per share (S\$)	0.02997
Expected volatility (%)	35.500
Risk-free rate (%)	2.900
Expected life of option (years)	5.95
Weighted average share price (S\$)	1.004_

The expected life of the options is based on historical data and is not necessarily indicative of exercise patterns that may occur. The expected volatility reflects the assumption that the historical volatility is indicative of future trends, which may not necessarily be the actual outcome.

The Food Empire Holdings Limited Performance Share Plan ("2022 Award Plan") was approved and adopted at the Company's Extraordinary General Meeting held on 22 April 2022.

The 2022 Award Plan applies to eligible employees and Directors of the Group, other than the Group Non-Executive Directors (including independent Directors). Controlling Shareholders and their Associates are not eligible to participate in the 2022 Award Plan.

The total number of shares in respect of which options may be offered shall not exceed 15% of the Company's total issued share capital (excluding Shares held by the Company as treasury shares and subsidiary holdings, if any) on the day immediately preceding the offer date.

The participants of the 2022 Award Plan will receive shares provided that certain prescribed performance targets or vesting conditions are met within a prescribed performance period. The performance period for the awards granted is three years. The number of shares that will vest for each participant will be determined at the end of the performance period based on the level of attainment of the performance targets.

For the financial year ended 31 December 2023

32. EMPLOYEE BENEFITS (cont'd)

The 2022 Award Plan is administered by the RC.

		Number of share awards outstanding at 1.1.2023	Number of share awards granted during the financial year	Number of share awards lapsed during the financial year		Performance condition period
2022 Award Plan						
2022 Share Awards	1	657,211	-	-	657,211	1 June 2022 to 31 December 2024
2023 Share Awards	1	-	632,771	-	632,771	1 January 2023 to 31 December 2025
	_	657,211	632,771	_	1,289,982	

The fair value of the share awards as at the date of grant was estimated by an external valuer using Monte Carlo Simulation Model, taking into account the terms and conditions under which the awards were granted. The inputs to the model used for the awards granted are shown below:

(a) 2022 Share Awards

	Group
	Grant
Average dividend per share (S\$)	0.01075
Expected volatility (%)	39.4
Risk-free rate (%)	2.32
Weighted average share price (S\$)	0.54

(b) 2023 Share Awards

	Grant
Average dividend per share (S\$)	0.01058
Expected volatility (%)	38.7
Risk-free rate (%)	2.88
Weighted average share price (S\$)	0.65

Group

For the financial year ended 31 December 2023

33. SEGMENT INFORMATION

For management purposes, the Group is organised into five reportable segments based on geographical locations. The five main segments are:

- (i) Russia
- Ukraine, Kazakhstan and CIS markets
- South-East Asia
- (iv) South Asia
- Others (v)

In presenting information on the basis of geographical segments, the segment revenue and results for sale of ingredients are based on the physical location of the factories.

For all other sales, the segment revenue and results are based on the geographical locations of the customers. This is consistent with the manner which the Group's chief operating decision makers review the segment results of the Group.

The Group regularly reviews each reportable segment results for the purpose of making decisions about resource allocation and performance assessment. Segment performance is evaluated based on operating profit or loss which in certain respects, as explained in the table below, is measured differently from the operating profit or loss in the consolidated financial statements.

Transfer pricing between operating parties, are on arm's length basis in a manner similar to transactions with third parties.

For the financial year ended 31 December 2023

33. SEGMENT INFORMATION (cont'd)

	Russia		Ukraine, Kazakhstan and CIS markets	ızakhstan narkets	South-East Asia	ıst Asia	South Asia	Asia	Others	ers	Per consolidated financial statements	lidated atements
I	2023 US\$'000	2022 US\$'000	2023 US\$'000	2022 US\$'000	2023 US\$'000	2022 US\$'000	2023 US\$'000	2022 US\$'000	2023 US\$'000	2022 US\$'000	2023 US\$'000	2022 US\$'000
Revenue												
Total segment sales	152,417	159,932	110,737	91,480	239,738	199,291	68,357	55,944	20,956	26,180	592,205	532,827
Inter-segment sales (a)	(9,157)	(11,548)	ı	ı	(138,104)	(106,573)	(19,229)	(16,344)	1	1	(166,490)	(134,465)
Segment sales to external customers	143,260	148,384	110,737	91,480	101,634	92,718	49,128	39,600	20,956	26,180	425,715	398,362
Results												
Segment results	27,121	34,348	25,074	12,946	15,872	12,638	13,197	7,051	291	584	81,555	67,567
Interest income	1,661	409	1,237	193	842	167	382	115	213	49	4,335	933
Interest expenses	(828)	(380)	(20)	(41)	(116)	(177)	(2,509)	(1,552)	(9)	(6)	(3,539)	(2,159)
Share of profits/(losses) of associates and												
joint venture	179	620	1,354	(185)	ı	I	I	I	(192)	2,217	1,341	2,652
Income tax (expense)/credit	(4,648)	(4,968)	(2,444)	(1,449)	(6,198)	(4,046)	(2,656)	(229)	(88)	54	(16,035)	(10,638)
Non-controlling interest	_	4	ı	ı	1	ı	ı	(2)	43	27	44	29
Depreciation of property, plant and equipment	(653)	(269)	(445)	(473)	(2,701)	(2,943)	(4,530)	(4,526)	(33)	(38)	(8,362)	(8,549)
Depreciation of						;						;
investment properties	ı	ı	ı	ı	ı	(74)	ı	ı	ı	ı	ı	(74)
Depreciation of right-of-use assets	(1,574)	(1,323)	(300)	(141)	(403)	(268)	(138)	(74)	(38)	(80)	(2,453)	(1,886)
Gain/(loss) on disposal of subsidiaries	ı	ı	1	1	ı	15,013	1	284	I	(10)	I	15,287
Impairment loss on investment in												
an associate	ı	ı	ı	ı	ı	ı	ı	ı	ı	(1,000)	ı	(1,000)
Write-back of impairment loss/(impairment loss)												
on brand	296	(1,275)	202	(296)	ı	ı	ı	ı	ı	ı	498	(2,041)
Other non-cash expenses ^(b)	(319)	321	(76)	(194)	(362)	(32)	(103)	(53)	(16)	(63)	(876)	(24)
Profit attributable to equity shareholders of the Company	21,206	27,187	24,552	068'6	6,934	20,275	3,643	1,014	173	1,731	26,508	260,09

⁽a) Inter-segment revenues are eliminated on consolidation.

Other non-cash expenses consist of allowance for doubtful debts, bad debts written off, inventories written down and value of employee services received from the issuance of share options and share awards as presented in the respective notes to the financial statements. (Q

NOTES TO THE FINANCIAL STATEMENTS For the financial year ended 31 December 2023

33. SEGMENT INFORMATION (cont'd)

	Russia	sia	Ukraine, Kazakhstan and CIS markets	aine, Kazakhstan nd CIS markets	South-East Asia	ast Asia	South Asia	Asia	Others	ers	Per consolidated financial statements	lidated atements
	2023 US\$'000	2022 US\$'000	2023 US\$'000	2022 US\$'000	2023 US\$'000	2022 US\$'000	2023 US\$'000	2022 US\$'000	2023 US\$'000	2022 US\$'000	2023 US\$'000	2022 US\$'000
Assets Segment assets	99,558	62,453	36,352	25,808	217,088	210,615	75,792	76,301	7,115	6,318	402,905	381,495
Liabilities Segment liabilities	(16,637)	(16,637) (18,275)	(4,188)	(4,295)	(51,129)	(41,210)	(35,594)	(41,300)	(864)	(816)	(816) (108,412)	(105,896)
Other Information Investment in associates and joint venture	3,588	4,472	3,714	2,299	'	ı	ı	'	5,323	5,059	12,625	11,830
Additions to non-current assets	654	6,138	321	569	10,822	11,310	1,555	2,164	2	∞	13,354	20,189

For the financial year ended 31 December 2023

33. SEGMENT INFORMATION (cont'd)

Segment revenue information based on the product segment of external customers are as follows:

	Gro	oup
	2023	2022
	US\$'000	US\$'000
Beverages	324,366	299,315
Ingredients	71,294	63,124
Others	30,055	35,923
	425,715	398,362

Non-current assets information based on the geographical location of the assets are as follows:

	Gro	up
	2023	2022
	US\$'000	US\$'000
Russia	12,359	14,965
Ukraine, Kazakhstan and CIS markets	1,314	1,586
South-East Asia	50,709	43,657
South Asia	59,343	62,428
Others	8	11
	123,733	122,647

Non-current assets information presented above consist of property, plant and equipment, right-of-use assets, and intangible assets as presented in the consolidated balance sheet.

Information about major customers

Revenue from six major customers amounted to US\$85,964,000 (2022: US\$80,203,000), arising from sale of goods in the Russia, Ukraine, Kazakhstan and CIS markets segments.

34. COMMITMENTS AND CONTINGENCIES

Capital commitments

Capital expenditure contracted for as at the end of the reporting period but not recognised in the financial statements are as follows:

	Gro	up
	2023	2022
	US\$'000	US\$'000
Capital commitments in respect of property, plant and equipment	6,589	9,321

For the financial year ended 31 December 2023

34. COMMITMENTS AND CONTINGENCIES (cont'd)

Guarantees

The Company has given corporate guarantees to banks amounting to US\$142,440,000 (2022: US\$142,658,000) to secure banking facilities granted to its subsidiaries.

Financial support

The Company has agreed to provide financial support to certain subsidiaries to meet their liabilities as and when they fall due and to subordinate the amounts due from them subject to the settlement of other liabilities.

RELATED PARTY TRANSACTIONS

(a) Sale and purchase of goods and services and other transactions

In addition to the related party information disclosed elsewhere in the financial statements, the following significant transactions between the Group and related parties took place at terms agreed between the parties during the financial year:

	2023 US\$'000	2022 US\$'000
Group Triple Ass Ventures Limited and its subsidiaries (2)		
Triple Ace Ventures Limited and its subsidiaries - Lease payments made to Triple Ace Ventures Limited and its subsidiaries	1,479	2,047
UDI Marketing Sdn Bhd (b) - Sale of goods	621	952
PT Indokemika Jayatama ^(b) - Sale of goods	1,100	784
Ever Resources International (Hong Kong) Limited - Purchase of goods	5,518	3,343
Company Subsidiaries Management feet received	2.055	2 207
 Management fees received 	2,055	2,287

⁽a) Companies associated to one of the directors and substantial shareholders, Mr Sudeep Nair.

⁽b) Companies associated to Universal Integrated Corporation Consumer Products Pte Ltd., a substantial shareholder of the Group.

For the financial year ended 31 December 2023

35. RELATED PARTY TRANSACTIONS (cont'd)

(b) Compensation of key management personnel

	Gro	up
	2023	2022
	US\$'000	US\$'000
Salaries, wages and other staff benefits	9,109	8,910
Central Provident Fund contributions	37	35
Value of employee services received from the issuance of share options and share awards	438	220
Total compensation paid to key management personnel	9,584	9,165
Comprise amounts paid to:		
Directors of the Group	5,496	5,633
Other key management personnel	4,088	3,532
Total compensation paid to key management personnel	9,584	9,165

The remuneration of key management personnel is determined by the Remuneration Committee having regard to the performance of individuals and market trends.

In addition to their salaries, certain Directors also participate in the 2012 Option Scheme, 2022 Option Scheme and 2022 Award Plan granted under the Food Empire Holdings Limited Share Option Scheme and Food Empire Holdings Limited Performance Share Plan. For the exercise period, the terms and conditions of the share options granted to the Directors were the same as those granted to other employees of the Company as described in Note 32.

As at 31 December, share options outstanding to the Directors and key management personnel of the Company are as follows:

	Outstai share op	
	2023	2022
	′000	′000
Directors	5,200	6,600
Key management personnel	7,370	5,270
	12,570	11,870

For the financial year ended 31 December 2023

36. FAIR VALUE OF ASSETS AND LIABILITIES

(a) Fair value hierarchy

The Group categorises fair value measurement using a fair value hierarchy that is dependent on the valuation input used as follows:

- Level 1 Quoted prices (unadjusted) in active markets for identical assets or liabilities that the Group can access at the measurement date:
- (ii) Level 2 Inputs other than quoted prices included within Level 1 that are observable for the asset or liability, either directly (i.e. as prices) or indirectly (i.e. derived from prices); and
- (iii) Level 3 Unobservable inputs for the asset or liability.

Fair value measurements that use inputs at different hierarchy levels are categorised in its entirety in the same level of the fair value hierarchy as the lowest level input that is significant to the entire measurement.

There have been no transfers between Level 1, Level 2 and Level 3 fair value measurements during the financial years ended 2023 and 2022.

(b) Fair value of financial instruments by classes that are not carried at fair value and whose carrying amounts are reasonable approximation of fair value

The carrying amounts of trade and other receivables, cash and cash equivalents, amounts due from subsidiaries (non-trade), current amounts due from associates and joint venture (non-trade), amount due from a related party (trade), trade and other payables, current lease liabilities, and current interest-bearing loans and borrowings, amount due to a subsidiary (non-trade), amount due to a related party (non-trade) and amounts due to associates and joint venture (trade and non-trade) are reasonable approximation of fair values due to their short-term nature.

The carrying amounts of non-current lease liabilities and interest-bearing loans and borrowings are reasonable approximation of fair values as their interest rate approximate the market lending rate.

The carrying amount of non-current amount due from joint venture reasonably approximates fair value as the effect of discounting these cash flows based on the expected receipt dates is not significant.

For the financial year ended 31 December 2023

36. FAIR VALUE OF ASSETS AND LIABILITIES (cont'd)

(c) Classification of assets and liabilities

Group 2023	Financial assets/ (liabilities) at amortised cost US\$'000	Non- financial assets/ (liabilities) US\$'000	Total US\$'000
Assets			
Property, plant and equipment	_	103,341	103,341
Right-of-use assets	_	11,592	11,592
Investments in associates and joint venture	_	12,625	12,625
Intangible assets	_	8,800	8,800
Deferred tax assets	-	3,861	3,861
Inventories	-	76,720	76,720
Prepaid operating expenses	_	5,872	5,872
Deposits	654	-	654
Amounts due from associates and joint venture (non-trade)	5,173	-	5,173
Amounts due from related parties (trade)	191	-	191
Trade receivables	38,161	-	38,161
Other receivables	1,224	3,405	4,629
Cash and cash equivalents	131,286	-	131,286
	176,689	226,216	402,905
Liabilities			
Trade payables and accruals	(49,770)	_	(49,770)
Other payables	(2,067)	(1,616)	(3,683)
Lease liabilities	(4,677)	(1,010)	(4,677)
Interest-bearing loans and borrowings	(36,420)	_	(36,420)
Amounts due to associates (trade)	(188)	_	(188)
Amount due to joint venture (non-trade)	(178)	_	(178)
Amount due to a related party (non-trade)	(792)	_	(792)
Income tax payable	. ,	(5,009)	(5,009)
Deferred tax liabilities	_	(7,695)	(7,695)
	(94,092)	(14,320)	(108,412)

For the financial year ended 31 December 2023

36. FAIR VALUE OF ASSETS AND LIABILITIES (cont'd)

(c) Classification of assets and liabilities (cont'd)

Group 2022	Financial assets/ (liabilities) at amortised cost US\$'000	Non- financial assets/ (liabilities) US\$'000	Total US\$'000
Assets			
Property, plant and equipment	_	101,251	101,251
Right-of-use assets	_	13,094	13,094
Investments in associates and joint venture	_	11,830	11,830
Intangible assets	_	8,302	8,302
Deferred tax assets	_	3,675	3,675
Inventories	-	74,030	74,030
Prepaid operating expenses	-	5,605	5,605
Deposits	480	-	480
Amounts due from associates and joint venture (non-trade)	2,713	-	2,713
Amount due from a related party (trade)	274	-	274
Trade receivables	31,477	-	31,477
Other receivables	1,841	1,327	3,168
Cash and cash equivalents	125,596	_	125,596
	162,381	219,114	381,495
Liabilities			
Trade payables and accruals	(48,358)	_	(48,358)
Other payables	(3,747)	(665)	(4,412)
Lease liabilities	(6,362)	_	(6,362)
Interest-bearing loans and borrowings	(38,254)	-	(38,254)
Amount due to an associate (trade)	(213)	_	(213)
Amount due to a related party (non-trade)	(754)	_	(754)
Income tax payable	-	(2,368)	(2,368)
Deferred tax liabilities		(5,175)	(5,175)
	(97,688)	(8,208)	(105,896)

For the financial year ended 31 December 2023

36. FAIR VALUE OF ASSETS AND LIABILITIES (cont'd)

(c) Classification of assets and liabilities (cont'd)

Company 2023	Financial assets/ (liabilities) at amortised cost US\$′000	Non- financial assets/ (liabilities) US\$'000	Total US\$'000
		·	<u> </u>
Assets			
Right-of-use assets	-	215	215
Investments in subsidiaries	-	44,485	44,485
Prepaid operating expenses	_	24	24
Amounts due from subsidiaries (non-trade)	14,331	-	14,331
Other receivables	10	-	10
Cash and cash equivalents	37,649	44724	37,649
	51,990	44,724	96,714
Liabilities			
Trade payables and accruals	(6,097)	_	(6,097)
Lease liabilities	(116)	_	(116)
Amounts due to subsidiaries (non-trade)	(21)	_	(21)
Other payables	(281)	_	(281)
Income tax payable		(103)	(103)
	(6,515)	(103)	(6,618)
Company 2022	Financial assets/ (liabilities) at amortised cost US\$'000	Non- financial assets/ (liabilities) US\$'000	Total US\$'000
		034 000	034 000
Assets			
Right-of-use assets	-	284	284
Investments in subsidiaries	-	44,485	44,485
Prepaid operating expenses	_	17	17
Amounts due from subsidiaries (non-trade)	31,433	-	31,433
Cash and cash equivalents	1,070	- 44.706	1,070
	32,503	44,786	77,289
Liabilities			
Trade payables and accruals	(5,901)	_	(5,901)
Lease liabilities	(150)	_	(150)
Amounts due to subsidiaries (non-trade)	(53)	_	(53)
Income tax payable	_	(50)	(50)
	(6,104)	(50)	(6,154)

For the financial year ended 31 December 2023

37. FINANCIAL RISK MANAGEMENT OBJECTIVES AND POLICIES

The Group and the Company are exposed to financial risks arising from its operations and the use of financial instruments. The key financial risks include credit risk, liquidity risk, interest rate risk and foreign currency risk. The Board of Directors reviews and agrees policies and procedures for the management of these risks.

The Group and the Company does not apply hedge accounting.

The following sections provide details regarding the Group's and the Company's exposure to the above-mentioned financial risks and the objectives, policies and processes for the management of these risks.

Credit risk (a)

Credit risk is the risk of loss that may arise on outstanding financial instruments should a counterparty default on its obligations. The Group's and the Company's exposure to credit risk arises primarily from trade and other receivables. For other financial assets (including cash and cash equivalents), the Group and the Company minimise credit risk by dealing with high credit rating counterparties.

The Group's objective is to seek continual revenue growth while minimising losses incurred due to increased credit risk exposure. The Group trades only with recognised and creditworthy third parties. It is the Group's policy that all customers who wish to trade on credit terms are subject to credit verification procedures. In addition, receivable balances are monitored on an ongoing basis with the result that the Group's exposure to bad debts is not significant.

The Group sells mainly to Russia, South-East Asia, Ukraine, Kazakhstan and CIS markets. Hence, risk is concentrated on the trade receivables in these countries.

The Group considers the probability of default upon initial recognition of asset and whether there has been a significant increase in credit risk on an ongoing basis throughout each reporting period.

The Group has determined the default event on a financial asset to be when the counterparty fails to make contractual payments, within 90 days when they fall due, which are derived based on the Group's historical information.

The Group considers "low risk" to be an investment grade credit rating with at least one major rating agency for those investments with credit rating. To assess whether there is a significant increase in credit risk, the Company compares the risk of a default occurring on the asset as at reporting date with the risk of default as at the date of initial recognition. The Group considers available reasonable and supportive forward-looking information which includes the following indicators:

- Internal credit rating
- External credit rating
- Actual or expected significant adverse changes in business, financial or economic conditions that are expected to cause a significant change to the borrower's ability to meet its obligations
- Actual or expected significant changes in the operating results of the borrower
- Significant increases in credit risk on other financial instruments of the same borrower
- Significant changes in the value of the collateral supporting the obligation or in the quality of third-party guarantees or credit enhancements
- Significant changes in the expected performance and behaviour of the borrower, including changes in the payment status of borrowers in the Group and changes in the operating results of the borrower.

For the financial year ended 31 December 2023

37. FINANCIAL RISK MANAGEMENT OBJECTIVES AND POLICIES (cont'd)

(a) Credit risk (cont'd)

Regardless of the analysis above, a significant increase in credit risk is presumed if a debtor is more than 30 days past due in making contractual payment.

The Group determined that its financial assets are credit-impaired when:

- There is significant difficulty of the issuer or the borrower
- A breach of contract, such as a default or past due event
- It is becoming probable that the borrower will enter bankruptcy or other financial reorganisation
- There is a disappearance of an active market for that financial asset because of financial difficulty.

The Group categorises a loan or receivable for potential write-off when a debtor fails to make contractual payments more than 150 days past due. Financial assets are written off when there is no reasonable expectation of recovery, such as a debtor failing to engage in a repayment plan with the Group. Where loans and receivables have been written off, the Company continues to engage enforcement activity to attempt to recover the receivable due. Where recoveries are made, these are recognised in profit or loss.

The following are credit risk management practices and quantitative and qualitative information about amounts arising from expected credit losses for each class of financial assets.

Trade receivables

The Group provides for lifetime expected credit losses for all trade receivables, and contract assets using a provision matrix. The provision rates are determined based on the Group's historical observed default rates analysed in accordance to days past due by grouping of customers based on geographical region. The loss allowance provision as at 31 December 2023 and 2022 incorporates forward-looking information such as forecast of economic conditions where the gross domestic product may change significantly over the next year.

For the financial year ended 31 December 2023

37. FINANCIAL RISK MANAGEMENT OBJECTIVES AND POLICIES (cont'd)

(a) Credit risk (cont'd)

Trade receivables (cont'd)

Summarised below is the information about the credit risk exposure on the Group's trade receivables using the provision matrix:

	Current	1–30 days past due	31–60 days past due	61–90 days past due	91–120 days past due	121–150 days past due	More than 150 days	Total
2023	US\$'000	US\$'000	US\$'000	US\$'000	US\$'000	US\$'000	US\$'000	US\$'000
Gross carrying amount Loss allowance provision	34,156 -	3,467 -	492 -	44	1 -	1 -	1,257 (1,257)	39,418 (1,257)
·	34,156	3,467	492	44	1	1	_	38,161
		1–30 days	31–60 days	61–90 days	91–120 days	121–150 days	More than	
2022	Current	days past due	days past due	days past due	days past due	days past due	than 150 days	Total
2022	Current US\$'000	days	days	days	days	days	than	Total US\$'000
2022 Gross carrying amount		days past due	days past due	days past due	days past due	days past due	than 150 days	
	US\$'000	days past due US\$'000	days past due US\$'000	days past due	days past due US\$'000	days past due US\$'000	than 150 days US\$'000	US\$'000

Information regarding loss allowance movement of trade receivables are disclosed in Note 23.

Exposure to credit risk

At the end of the reporting period, the Group's and the Company's maximum exposure to credit risk is represented by the carrying amount of each financial assets in the balance sheets.

For the financial year ended 31 December 2023

37. FINANCIAL RISK MANAGEMENT OBJECTIVES AND POLICIES (cont'd)

(a) Credit risk (cont'd)

Credit risk concentration profile

The Group determines concentrations of credit risk by monitoring the country and industry sector profile of its trade receivables on an ongoing basis. The credit risk concentration profile of the Group's trade receivables at the end of the reporting period is as follows:

	Group		
	2023	2022	
	US\$'000	US\$'000	
Russia	7,848	7,048	
Ukraine, Kazakhstan and CIS markets	11,126	8,505	
South-East Asia	13,165	11,462	
South Asia	5,737	4,176	
Others	285	286	
	38,161	31,477	

Financial assets that are neither past due nor impaired

Trade and other receivables that are neither past due nor impaired are creditworthy debtors with good payment record with the Group. Cash and cash equivalents that are neither past due nor impaired are placed with or entered into with reputable financial institutions or companies with high credit ratings and no history of default.

Financial assets that are either past due or impaired

Information regarding financial assets that are either past due or impaired is disclosed in Notes 21, 23 and 24.

(b) Liquidity risk

Liquidity risk is the risk that the Group or the Company will encounter difficulty in meeting financial obligations due to shortage of funds. The Group's and the Company's exposure to liquidity risk arises primarily from mismatches of the maturities of financial assets and liabilities.

At the end of reporting period, approximately 41% (2022: 35%) of the Group's loans and borrowings will mature in less than one year based on the carrying amount reflected in the financial statements.

The Group monitors its liquidity risk and maintains a level of cash and cash equivalents deemed adequate by Management to finance the Group's operation and to mitigate the effects of fluctuations in cash flows.

For the financial year ended 31 December 2023

37. FINANCIAL RISK MANAGEMENT OBJECTIVES AND POLICIES (cont'd)

(b) Liquidity risk (cont'd)

Analysis of financial instruments by remaining contractual maturities

The tables below summarise the maturity profile of the Group's and the Company's financial assets and liabilities at the end of the reporting period based on contractual undiscounted repayment obligations.

Group 2023	Within 1 year US\$'000	Within 1 to 5 years US\$'000	More than 5 years US\$'000	Total US\$'000
Financial assets:				
Trade and other receivables	39,385	_	_	39,385
Deposits	654	_	_	654
Amounts due from associates and joint venture (non-trade)	1,487	4,133	1,095	6,715
Amounts due from related parties (trade)	191	_	-	191
Cash and cash equivalents	131,286			131,286
Total undiscounted financial assets	173,003	4,133	1,095	178,231
Financial liabilities:				
Amounts due to associates (trade)	(188)	_	_	(188)
Amount due to joint venture (non-trade)	(178)	_	_	(178)
Amount due to a related party (non-trade)	(792)	_	-	(792)
Interest-bearing loans and borrowings	(17,087)	(22,821)	(52)	(39,960)
Lease liabilities	(2,485)	(2,161)	(2,089)	(6,735)
Trade and other payables	(51,836)	_	_	(51,836)
Total undiscounted financial liabilities	(72,566)	(24,982)	(2,141)	(99,689)
Total net undiscounted financial assets/(liabilities)	100,437	(20,849)	(1,046)	78,542
Group	Within	Within	More than	Total
Group 2022	1 year	1 to 5 years	5 years	Total
Group 2022				Total US\$'000
-	1 year	1 to 5 years	5 years	
2022	1 year	1 to 5 years	5 years	
2022	1 year US\$'000	1 to 5 years	5 years	US\$'000
Financial assets: Trade and other receivables	1 year US\$'000	1 to 5 years	5 years	US\$'000 33,318
Financial assets: Trade and other receivables Deposits	1 year US\$'000 33,318 480	1 to 5 years US\$'000	5 years	US\$'000 33,318 480
Financial assets: Trade and other receivables Deposits Amounts due from associates and joint venture (non-trade) Amount due from a related party (trade) Cash and cash equivalents	1 year US\$'000 33,318 480 1,713 274 125,596	1 to 5 years US\$'000 - 1,000 -	5 years	US\$'000 33,318 480 2,713 274 125,596
Financial assets: Trade and other receivables Deposits Amounts due from associates and joint venture (non-trade) Amount due from a related party (trade)	1 year US\$'000 33,318 480 1,713 274	1 to 5 years US\$'000	5 years US\$'000 - - -	US\$'000 33,318 480 2,713 274
Financial assets: Trade and other receivables Deposits Amounts due from associates and joint venture (non-trade) Amount due from a related party (trade) Cash and cash equivalents	1 year US\$'000 33,318 480 1,713 274 125,596	1 to 5 years US\$'000 - 1,000 -	5 years US\$'000 - - - -	US\$'000 33,318 480 2,713 274 125,596
Financial assets: Trade and other receivables Deposits Amounts due from associates and joint venture (non-trade) Amount due from a related party (trade) Cash and cash equivalents Total undiscounted financial assets Financial liabilities:	1 year US\$'000 33,318 480 1,713 274 125,596 161,381	1 to 5 years US\$'000 - 1,000 -	5 years US\$'000 - - - -	US\$'000 33,318 480 2,713 274 125,596 162,381
Financial assets: Trade and other receivables Deposits Amounts due from associates and joint venture (non-trade) Amount due from a related party (trade) Cash and cash equivalents Total undiscounted financial assets Financial liabilities: Amount due to an associate (trade)	1 year US\$'000 33,318 480 1,713 274 125,596	1 to 5 years US\$'000 - 1,000 -	5 years US\$'000 - - - -	US\$'000 33,318 480 2,713 274 125,596
Financial assets: Trade and other receivables Deposits Amounts due from associates and joint venture (non-trade) Amount due from a related party (trade) Cash and cash equivalents Total undiscounted financial assets Financial liabilities:	1 year US\$'000 33,318 480 1,713 274 125,596 161,381	1 to 5 years US\$'000 - 1,000 -	5 years US\$'000 - - - -	US\$'000 33,318 480 2,713 274 125,596 162,381 (213)
Financial assets: Trade and other receivables Deposits Amounts due from associates and joint venture (non-trade) Amount due from a related party (trade) Cash and cash equivalents Total undiscounted financial assets Financial liabilities: Amount due to an associate (trade) Amount due to a related party (non-trade)	1 year US\$'000 33,318 480 1,713 274 125,596 161,381 (213) (754)	1 to 5 years US\$'000 - 1,000 - 1,000	5 years US\$'000	US\$'000 33,318 480 2,713 274 125,596 162,381 (213) (754)
Financial assets: Trade and other receivables Deposits Amounts due from associates and joint venture (non-trade) Amount due from a related party (trade) Cash and cash equivalents Total undiscounted financial assets Financial liabilities: Amount due to an associate (trade) Amount due to a related party (non-trade) Interest-bearing loans and borrowings	1 year US\$'000 33,318 480 1,713 274 125,596 161,381 (213) (754) (13,826)	1 to 5 years US\$'000 - 1,000 - 1,000 (24,890)	5 years US\$'000 - - - - - - (535)	US\$'000 33,318 480 2,713 274 125,596 162,381 (213) (754) (39,251)
Financial assets: Trade and other receivables Deposits Amounts due from associates and joint venture (non-trade) Amount due from a related party (trade) Cash and cash equivalents Total undiscounted financial assets Financial liabilities: Amount due to an associate (trade) Amount due to a related party (non-trade) Interest-bearing loans and borrowings Lease liabilities	1 year US\$'000 33,318 480 1,713 274 125,596 161,381 (213) (754) (13,826) (2,181)	1 to 5 years US\$'000 - 1,000 - 1,000 (24,890)	5 years US\$'000 - - - - - - (535)	US\$'000 33,318 480 2,713 274 125,596 162,381 (213) (754) (39,251) (8,809)

For the financial year ended 31 December 2023

37. FINANCIAL RISK MANAGEMENT OBJECTIVES AND POLICIES (cont'd)

(b) Liquidity risk (cont'd)

Analysis of financial instruments by remaining contractual maturities (cont'd)

Company 2023	Within 1 year US\$'000	Within 1 to 5 years US\$'000	More than 5 years US\$'000	Total US\$'000
Financial assets:				
Amounts due from subsidiaries (non-trade)	14,331	_	_	14,331
Other receivables	10	_	_	10
Cash and cash equivalents	37,649	_	_	37,649
Total undiscounted financial assets	51,990	_	_	51,990
Financial liabilities: Trade payables and accruals	(6,097)	_	_	(6,097)
Other payables	(281)	_	_	(281)
Lease liabilities	(41)	(78)	_	(119)
Amounts due to subsidiaries (non-trade)	(21)	_	_	(21)
Total undiscounted financial liabilities	(6,440)	(78)	-	(6,518)
Total net undiscounted financial assets/(liabilities)	45,550	(78)	_	45,472
	Within	Within	More than	

Company 2022	Within 1 year US\$'000	Within 1 to 5 years US\$'000	More than 5 years US\$'000	Total US\$'000
Financial assets:				
Amounts due from subsidiaries (non-trade)	31,433	_	_	31,433
Cash and cash equivalents	1,070	_	_	1,070
Total undiscounted financial assets	32,503	_	_	32,503
Financial liabilities:				
Trade payables and accruals	(5,901)	_	-	(5,901)
Lease liabilities	(39)	(116)	-	(155)
Amounts due to subsidiaries (non-trade)	(53)	_	_	(53)
Total undiscounted financial liabilities	(5,993)	(116)	_	(6,109)
Total net undiscounted financial assets/(liabilities)	26,510	(116)		26,394

The table below shows the contractual expiry by maturity of the Company's contingent liabilities and commitments. Financial guarantee contracts are recorded in the contractual maturity analysis based on the maximum amount guaranteed. They are allocated to the earliest date they can be drawn.

		2023			2022	
Company	1 year or less	Over 1 year	Total	1 year or less	Over 1 year	Total
	US\$'000	US\$'000	US\$'000	US\$'000	US\$'000	US\$'000
Financial guarantees	142,440		142,440	142,658		142,658

For the financial year ended 31 December 2023

37. FINANCIAL RISK MANAGEMENT OBJECTIVES AND POLICIES (cont'd)

(c) Interest rate risk

Interest rate risk is the risk that the fair value or future cash flows of the Group's and the Company's financial instruments will fluctuate because of changes in market interest rates. The Group's exposure to interest rate risk arises primarily from interest-bearing loans and borrowings with floating interest rates. The Group monitors the interest rate on loans and borrowings closely to ensure that the loans and borrowings are maintained at favourable rates. At the end of the reporting period, the Group manages its interest risk by having a balanced portfolio of fixed and variable rate loans and borrowings.

Sensitivity analysis for interest rate risk

The following table demonstrates the sensitivity of the Group's profit net of tax to a reasonably possible change in interest rate, with all other variables held constant.

	Gro	up
	Increase/ decrease in basis points	Effect on profit, net of tax US\$'000
2023		
Cash and cash equivalents	+10	131
Interest-bearing loans and borrowings	+100	(262)
2022		
Cash and cash equivalents	+10	126
Interest-bearing loans and borrowings	+100	(272)

For the financial year ended 31 December 2023

37. FINANCIAL RISK MANAGEMENT OBJECTIVES AND POLICIES (contd)

(c) Interest rate risk (cont'd)

The following tables set out the carrying amount, by maturity, of the Group's and the Company's financial instruments that are exposed to interest rate risk:

Group	Within 1 year US\$'000	1–2 years US\$'000	2–3 years US\$'000	3–4 years US\$'000	4–5 years US\$'000	More than 5 years US\$'000	Total US\$'000
2023							
Floating rate							
Cash and cash equivalents Interest-bearing loans	131,286	-	-	-	-	-	131,286
and borrowings	15,033	14,031	4,792	1,230	1,282	52	36,420
2022							
Floating rate Cash and cash equivalents Interest-bearing loans	125,596	-	-	-	-	-	125,596
and borrowings	13,478	10,141	11,530	2,292	280	533	38,254
Company							
2023 <i>Floating rate</i>							
Cash and cash equivalents	37,649	_			_		37,649
2022 Floating rate							
Cash and cash equivalents	1,070	_	_	_	_	_	1,070

For the financial year ended 31 December 2023

37. FINANCIAL RISK MANAGEMENT OBJECTIVES AND POLICIES (cont'd)

(d) Foreign currency risk

The Group has transactional currency exposures arising from sales, purchases or operating costs by operating units in currencies other than the unit's functional currency.

The Management ensures that the net exposure is maintained at an acceptable level by buying and selling foreign currencies at spot rates where necessary to address short-term fluctuations.

Sensitivity analysis for foreign currency risk

The following table demonstrates the sensitivity of the Group's profit before tax to a reasonably possible change in the Euro, Malaysia Ringgit (RM), Ukrainian Hryvnia (UAH), Russian Ruble (RUB), Indian Rupee (INR), Singapore Dollar (SGD) and Kazakhstan Tenge (KZT) against the respective functional currencies of the Group entities, with all variables held constant.

		Group	
		Profit before tax	
		2023 2022	
		US\$'000)
Euro/USD	- strengthened 5% (2022: 5%)	(7) (2	24)
	- weakened 5% (2022: 5%)	7 2	24
RM/USD	- strengthened 5% (2022: 5%)	(209) (20	09)
	- weakened 5% (2022: 5%)	209 20)9
UAH/USD	- strengthened 5% (2022: 5%)	95	99
	- weakened 5% (2022: 5%)	(95)	99)
RUB/USD	- strengthened 10% (2022: 10%)	(902) (1,60	03)
	- weakened 10% (2022: 10%)	902 1,60)3
INR/USD	- strengthened 5% (2022: 5%)	1,308 1,72	22
	- weakened 5% (2022: 5%)	(1,308) (1,72	22)
SGD/USD	- strengthened 5% (2022: 5%)	675 (1,26	58)
	- weakened 5% (2022: 5%)	(675) 1,26	58
KZT/USD	- strengthened 5% (2022: 5%)	64	6
	- weakened 5% (2022: 5%)	(64)	(6)

For the financial year ended 31 December 2023

38. CAPITAL MANAGEMENT

The primary objective of the Group's capital management is to ensure that it maintains a strong credit rating and healthy capital ratios in order to support its business and maximise shareholder value.

The Group manages its capital structure and makes adjustments to it, in light of changes in economic conditions. To maintain or adjust the capital structure, the Group may adjust the dividend payment to shareholders, return capital to shareholders or issue new shares. No changes were made in the objectives, policies or processes during the years ended 31 December 2023 and 2022.

A gearing ratio with a specific measurement basis has been disclosed as this is the measure used to monitor capital. The Group considers both capital and net debt as relevant components of funding, hence part of its capital management.

The Group monitors its capital structure as follows:

	2023	2022
	US\$'000	US\$'000
Interest-bearing loans and borrowings (Note 28)	36,420	38,254
Lease liabilities (Note 13)	4,677	6,362
Trade payables and accruals (Note 26)	49,770	48,358
Other payables (Note 29)	3,683	4,412
Less: Cash and cash equivalents (Note 25)	(131,286)	(125,596)
Net cash	(36,736)	(28,210)
Equity attributable to the equity shareholders of the Company	295,642	276,704
Capital and net debt	258,906	248,494
Gearing Ratio	-14%	-11%

39. AUTHORISATION OF FINANCIAL STATEMENTS

The financial statements for the year ended 31 December 2023 were authorised for issue in accordance with a resolution of the Directors on 20 March 2024.

SHAREHOLDERS' INFORMATION

As at 11 March 2024

Class of equity securities : Ordinary share

No. of equity securities

(excluding treasury shares) : 527,979,799

Voting rights : One vote per share

As at 11 March 2024, the total number of treasury shares held is 22,163,200. The treasury shares as a percentage of the total number of issued shares excluding treasury shares is 4.20%.

DIRECTORS' SHAREHOLDINGS AS AT 11 MARCH 2024

(As recorded in the Register of Directors' Shareholdings)

	Direct Interest	%	Deemed Interest	%
Tan Wang Cheow	-	-	115,814,600	21.94
Tan Guek Ming	27,547,400	5.22	88,267,200	16.72
Sudeep Nair	5,700,000	1.08	60,076,399	11.38
Ong Kian Min	1,020,000	0.19	-	-

SUBSTANTIAL SHAREHOLDERS AS AT 11 MARCH 2024

(As recorded in the Register of Substantial Shareholders)

	Direct Interest	%	Deemed Interest	%
Tan Wang Cheow (1)	-	_	115,814,600	21.94
Tan Guek Ming ⁽²⁾	27,547,400	5.22	88,267,200	16.72
Sudeep Nair (3)	5,700,000	1.08	60,076,399	11.38
FMR LLC on behalf of the managed accounts of its direct and indirect subsidiaries & FIL Ltd. on behalf of the managed accounts of its direct and indirect subsidiaries	-	-	42,525,000	8.05
Anthoni Salim (4)	-	-	132,079,200	25.02
Trevose International Pte Ltd (5)	-	_	132,079,200	25.02
Universal Integrated Corporation Consumer Products Pte. Ltd.	132,079,200	25.02	_	_

Notes:

PUBLIC FLOAT

As at 11 March 2024, 31.87% of the Company's shares are held in the hands of public. Accordingly, the Company has complied with Rule 723 of the Listing Manual of SGX-ST.

⁽¹⁾ Mr Tan Wang Cheow is deemed to have an interest in the 52,440,000 shares held by United Overseas Bank Nominees (Private) Limited. Mr Tan Wang Cheow is the spouse of Mdm Tan Guek Ming, and is deemed to have an interest in the 63,374,600 shares which Mdm Tan Guek Ming has an interest in.

⁽²⁾ Mdm Tan Guek Ming is deemed to have an interest in the 35,827,200 shares held by DBS Nominees (Private) Limited. Mdm Tan Guek Ming is spouse of Mr Tan Wang Cheow, and is deemed to have an interest in the 52,440,000 shares which Mr Tan Wang Cheow has an interest in.

⁽³⁾ Mr Sudeep Nair is deemed to have an interest in the 60,076,399 shares held by DBSN Services Pte Ltd, DBS Nominees (Private) Limited and Raffles Nominees (Pte.) Limited.

⁽⁴⁾ Mr Anthoni Salim is the controlling shareholder of Trevose International Pte Ltd, which is the sole shareholder of Universal Integrated Corporation Consumer Products Pte Ltd. Accordingly, Mr Anthoni Salim is deemed to have an interest in the shares held by Universal Integrated Corporation Consumer Products Pte Ltd.

⁽⁵⁾ Trevose International Pte Ltd is the sole shareholder of Universal Integrated Corporation Consumer Products Pte Ltd. Accordingly, Trevose International Pte Ltd is deemed to have an interest in the shares held by Universal Integrated Corporation Consumer Products Pte Ltd.

STATISTICS OF SHAREHOLDINGS

DISTRIBUTION OF SHAREHOLDINGS

Size of Shareholdings	No. of Shareholders	%	No. of Shares	%
1 - 99	8	0.46	321	0.00
100 - 1,000	159	9.02	89,900	0.02
1,001 - 10,000	936	53.12	4,694,601	0.89
10,001 - 1,000,000	629	35.70	40,537,049	7.67
1,000,001 and above	30	1.70	482,757,928	91.42
Total	1,762	100.00	528,079,799	100.00

TWENTY LARGEST SHAREHOLDERS

No.	Name	No. of Shares	%
1	DBS NOMINEES (PRIVATE) LIMITED	188,356,843	35.67
2	UNITED OVERSEAS BANK NOMINEES (PRIVATE) LIMITED	56,071,000	10.62
3	DBSN SERVICES PTE. LTD.	45,329,599	8.58
4	RAFFLES NOMINEES (PTE.) LIMITED	44,307,820	8.39
5	TAN GUEK MING	27,547,400	5.22
6	MAYBANK SECURITIES PTE. LTD.	26,249,400	4.97
7	CITIBANK NOMINEES SINGAPORE PTE LTD	12,042,895	2.28
8	OON PENG HENG	9,433,600	1.79
9	BNP PARIBAS NOMINEES SINGAPORE PTE. LTD.	8,061,800	1.53
10	ESTATE OF TAN BIAN CHYE, DECEASED	7,480,800	1.42
11	KOH PUAY LING	7,400,000	1.40
12	SUDEEP NAIR	5,700,000	1.08
13	PHILLIP SECURITIES PTE LTD	5,259,471	1.00
14	HSBC (SINGAPORE) NOMINEES PTE LTD	4,420,500	0.84
15	LIM SIEW KHENG	4,260,000	0.81
16	OON PENG LIM	4,163,300	0.79
17	OON PENG LAM	3,350,000	0.63
18	TAN SIOK CHER	2,810,000	0.53
19	ESTATE OF TAN SEOK WAH, DECEASED	2,580,000	0.49
20	OON PENG WAH	2,333,500	0.44
	Total	467,157,928	88.48

FOOD EMPIRE HOLDINGS LIMITED

(Company Registration No. 200001282G) (Incorporated In the Republic of Singapore)

NOTICE OF ANNUAL GENERAL MEETING

NOTICE IS HEREBY GIVEN that the Annual General Meeting ("**AGM**") of Food Empire Holdings Limited (the "**Company**") will be convened and held at ParkRoyal Collection Marina Bay, Atrium Ballroom, Level 5, 6 Raffles Boulevard, Singapore 039594 on Friday, 19 April 2024 at 3.00 p.m. for the purpose of considering and, if thought fit, passing with or without amendments, the following resolutions:

AS ORDINARY BUSINESS

1. To receive and adopt the Directors' Statement and the Audited Financial Statements of the Company for the year ended 31 December 2023 together with the Auditor's Report thereon.

(Resolution 1)

2. To declare a first and final dividend of \$\$0.05 per ordinary share (one-tier tax exempt) and a special dividend of \$\$0.05 per ordinary share (one-tier tax exempt) for the financial year ended 31 December 2023.

(Resolution 2)

3. To re-elect the following Directors of the Company retiring pursuant to Article 115 of the Constitution of the Company:

Mr. Tan Cher Liang
Mr. Ong Kian Min
Mr. Adrian Chan Pengee

(Resolution 4)
(Resolution 5)

Mr. Tan Cher Liang will, upon re-election as a Director of the Company, remain as Chairman of Nominating Committee and member of Audit Committee and Remuneration Committee and will be considered independent pursuant to Rule 704(8) of the Main Board Listing Rules of Singapore Exchange Securities Trading Limited ("SGX-ST").

Mr. Ong Kian Min will, upon re-election as a Director of the Company, remain as a member of the Nominating Committee and will be considered non-independent.

Mr. Adrian Chan Pengee will, upon re-election as a Director of the Company, remain as Chairman of Remuneration Committee and member of Audit Committee and Nominating Committee and will be considered independent pursuant to Rule 704(8) of the Main Board Listing Rules of SGX-ST.

4. To approve the payment of Directors' fees of S\$471,271.00 for the year ended 31 December 2023 (2022: S\$448,832.00).

(Resolution 6)

5. To re-appoint Ernst & Young LLP as the Auditors of the Company and to authorise the Directors of the Company to fix their remuneration.

(Resolution 7)

6. To transact any other ordinary business which may properly be transacted at an Annual General Meeting.

AS SPECIAL BUSINESS

To consider and if thought fit, to pass the following resolutions as Ordinary Resolutions, with or without any modifications:

7. Authority to issue shares

That pursuant to Section 161 of the Companies Act 1967 of Singapore (the "Companies Act") and Rule 806 of the Main Board Listing Rules of SGX-ST, the Directors of the Company be authorised and empowered to:

- issue shares in the Company ("Shares") whether by way of rights, bonus or otherwise; and/or (a) (i)
 - make or grant offers, agreements or options (collectively, "Instruments") that might or would require shares (ii) to be issued, including but not limited to the creation and issue of (as well as adjustments to) options, warrants, debentures or other Instruments convertible into shares,

at any time and upon such terms and conditions and for such purposes and to such persons as the Directors of the Company may in their absolute discretion deem fit; and

(notwithstanding the authority conferred by this Resolution may have ceased to be in force) issue shares in pursuance of any Instruments made or granted by the Directors of the Company while this Resolution was in force,

provided that:

- the aggregate number of shares (including shares to be issued in pursuance of the Instruments, made or granted pursuant to this Resolution) to be issued pursuant to this Resolution shall not exceed fifty per centum (50%) of the total number of issued shares (excluding treasury shares and subsidiary holdings, if any) in the capital of the Company (as calculated in accordance with sub-paragraph (2) below), of which the aggregate number of shares to be issued other than on a pro rata basis to shareholders of the Company shall not exceed twenty per centum (20%) of the total number of issued shares (excluding treasury shares and subsidiary holdings, if any) in the capital of the Company (as calculated in accordance with sub-paragraph (2) below);
- (subject to such manner of calculation as may be prescribed by the SGX-ST) for the purpose of determining the aggregate number of shares that may be issued under sub-paragraph (1) above, the total number of issued shares (excluding treasury shares and subsidiary holdings, if any) shall be based on the total number of issued shares (excluding treasury shares and subsidiary holdings, if any) in the capital of the Company at the time of the passing of this Resolution, after adjusting for:
 - new shares arising from the conversion or exercise of any convertible securities;
 - new shares arising from the exercise of share options or vesting of share awards; and
 - any subsequent bonus issue, consolidation or subdivision of shares; (c)

provided that adjustments in accordance with (2)(a) or (2)(b) above is only to be made in respect of new shares arising from convertible securities, share options or share awards which were issued and outstanding or subsisting at the time this Resolution is passed.

- in exercising the authority conferred by this Resolution, the Company shall comply with the provisions of the Listing Manual of the SGX-ST for the time being in force (unless such compliance has been waived by the SGX-ST) and the Constitution of the Company; and
- unless revoked or varied by the Company in a general meeting, such authority shall continue in force until the conclusion of the next Annual General Meeting of the Company or the date by which the next Annual General Meeting of the Company is required by law to be held, whichever is earlier. [See Explanatory Note (i)]

(Resolution 8)

Authority to issue shares under the Food Empire Holdings Limited Employees' Share Option Scheme ("2012 Option Scheme")

That pursuant to Section 161 of the Companies Act, the Directors of the Company be authorised and empowered under the 2012 Option Scheme to issue from time to time such number of shares in the capital of the Company as may be required to be issued pursuant to the exercise of options granted by the Company under the 2012 Option Scheme approved by shareholders on 27 April 2012, provided always that the aggregate number of additional ordinary shares to be issued pursuant to the 2012 Option Scheme and all other share-based incentive schemes of the Company shall not exceed fifteen per centum (15%) of the total number of issued shares (excluding treasury shares and subsidiary holdings, if any) in the capital of the Company from time to time and that such authority shall, unless revoked or varied by the Company in a general meeting, continue in force until the conclusion of the next Annual General Meeting of the Company or the date by which the next Annual General Meeting of the Company is required by law to be held, whichever is earlier. [See Explanatory Note (ii)]

(Resolution 9)

Authority to grant options and to issue shares under the Food Empire Holdings Limited Employees' Share Option Scheme 2022 ("2022 Option Scheme")

That pursuant to Section 161 of the Companies Act, the Directors of the Company be authorised and empowered to offer and grant options under the 2022 Option Scheme and to issue from time to time such number of shares in the capital of the Company as may be required to be issued pursuant to the exercise of options granted or to be granted by the Company under the 2022 Option Scheme approved by shareholders on 22 April 2022, provided always that the aggregate number of additional ordinary shares to be issued pursuant to the 2022 Option Scheme and all other share-based incentive schemes of the Company shall not exceed fifteen per centum (15%) of the total number of issued shares (excluding treasury shares and subsidiary holdings, if any) in the capital of the Company from time to time and that such authority shall, unless revoked or varied by the Company in a general meeting, continue in force until the conclusion of the next Annual General Meeting of the Company or the date by which the next Annual General Meeting of the Company is required by law to be held, whichever is earlier. [See Explanatory Note (iii)]

(Resolution 10)

10. Authority to grant awards and to issue shares under the Food Empire Holdings Limited Performance Share Plan ("2022 Award Plan")

That pursuant to Section 161 of the Companies Act, the Directors of the Company be authorised and empowered to offer and grant awards under the 2022 Award Plan and to issue from time to time such number of shares in the capital of the Company as may be required to be issued pursuant to vesting of awards under the 2022 Award Plan approved by shareholders on 22 April 2022, provided always that the aggregate number of additional ordinary shares to be issued pursuant to the 2022 Award Plan and all other share-based incentive schemes of the Company shall not exceed fifteen per centum (15%) of the total number of issued shares (excluding treasury shares and subsidiary holdings, if any) in the capital of the Company from time to time and that such authority shall, unless revoked or varied by the Company in a general meeting, continue in force until the conclusion of the next Annual General Meeting of the Company or the date by which the next Annual General Meeting of the Company is required by law to be held, whichever is earlier. [See Explanatory Note (iv)]

(Resolution 11)

By Order of the Board

Kevin Cho **Company Secretary**

Singapore 3 April 2024

Explanatory Notes:

The Ordinary Resolution 8 above, if passed, will empower the Directors of the Company, effective until the conclusion of the next Annual General Meeting of the Company, or the date by which the next Annual General Meeting of the Company is required by law to be held or such authority is varied or revoked by the Company in a general meeting, whichever is the earlier, to issue shares, up to a number not exceeding, in total, fifty per centum (50%) of the total number of issued shares (excluding treasury shares and subsidiary holdings, if any) in the capital of the Company, of which up to twenty per centum (20%) may be issued other than on a pro rata basis to shareholders.

For determining the aggregate number of shares that may be issued, the total number of issued shares (excluding treasury shares and subsidiary holdings, if any) will be calculated based on the total number of issued shares (excluding treasury shares and subsidiary holdings, if any) in the capital of the Company at the time this Ordinary Resolution is passed after adjusting for new shares arising from the conversion or exercise of any convertible securities or share options or vesting of share awards which are outstanding or subsisting at the time when this Ordinary Resolution is passed and any subsequent bonus issue, consolidation or subdivision of shares.

Although the 2012 Option Scheme expired on 22 April 2022, outstanding options granted prior to that date subsist and remain exercisable in accordance with the rules of the 2012 Option Scheme.

The Ordinary Resolution 9 above, if passed, will empower the Directors of the Company, effective until the conclusion of the next Annual General Meeting of the Company, or the date by which the next Annual General Meeting of the Company is required by law to be held or such authority is varied or revoked by the Company in a general meeting, whichever is the earlier, to issue shares in the Company pursuant to the exercise of options granted under the 2012 Option Scheme and all other share-based incentive schemes of the Company up to a number not exceeding in aggregate (for the entire duration of the 2012 Option Scheme) fifteen per centum (15%) of the total number of issued shares (excluding treasury shares and subsidiary holdings, if any) in the capital of the Company from time to time.

- The Ordinary Resolution 10 above, if passed, will empower the Directors of the Company, effective until the conclusion of the next Annual General Meeting of the Company, or the date by which the next Annual General Meeting of the Company is required by law to be held or such authority is varied or revoked by the Company in a general meeting, whichever is the earlier, to issue shares in the Company pursuant to the exercise of options granted or to be granted under the 2022 Option Scheme and all other share-based incentive schemes of the Company up to a number not exceeding in aggregate (for the entire duration of the 2022 Option Scheme) fifteen per centum (15%) of the total number of issued shares (excluding treasury shares and subsidiary holdings, if any) in the capital of the Company from time to time.
- The Ordinary Resolution 11 above, if passed, will empower the Directors of the Company, effective until the conclusion of the next Annual General Meeting of the Company, or the date by which the next Annual General Meeting of the Company is required by law to be held or such authority is varied or revoked by the Company in a general meeting, whichever is the earlier, to issue shares in the Company pursuant to the awards granted or to be granted under the 2022 Award Plan and all other share-based incentive schemes of the Company up to a number not exceeding in aggregate (for the entire duration of the 2022 Award Plan) fifteen per centum (15%) of the total number of issued shares (excluding treasury shares and subsidiary holdings, if any) in the capital of the Company from time to time.

Notes:

General

This AGM will be held in a wholly physical format. There will be no option for the members to participate virtually.

Printed copies of the Annual Report, this Notice of AGM and attached Proxy Form will be sent by post to members. These documents have also been made available on the website of the Singapore Exchange Securities Trading Limited at (https://www.sgx.com/securities/company-announcements) ("SGXNet") and the Company's website at (www.foodempire.com).

- Arrangements relating to the conduct of the AGM, including: 2.
 - attendance at the AGM by the members, including the CPF/SRS investors, and where applicable, duly appointed proxies and representatives; and
 - voting at the AGM (i) by the members, including the CPF/SRS investors, themselves; or (ii) through their duly appointed proxy/proxies and representatives,

are set out in the Company's announcement dated 3 April 2024 titled "General Meetings to be held on 19 April 2024" which has been uploaded together with this Notice of AGM, the Annual Report and the attached Proxy Form on SGXNet on the same day. The same may also be accessed at the Company's website (www.foodempire.com).

- 3. Appointment of proxy/proxies
- 3.1. A member who is not a relevant intermediary is entitled to appoint one or two proxies to attend, speak and vote at the AGM. Where such member appoints two proxies, the appointments shall be invalid unless he/she/it specifies the proportion of his/her/its shareholding concerned to be represented by each proxy in the Proxy Form.

A member who is a relevant intermediary is entitled to appoint more than two proxies to attend, speak and vote at the AGM, but each proxy must be appointed to exercise the rights attached to a different Share or Shares held by such member. Where such member appoints more than two proxies, the appointments shall be invalid unless the member specifies the number and class of Shares in relation to which each proxy has been appointed in the Proxy Form.

"Relevant intermediary" has the meaning ascribed to it in Section 181 of the Companies Act 1967 of Singapore.

3.2. A member who wishes to appoint a proxy or proxies must complete the Proxy Form before submitting it in the manner set out below.

The Proxy Form may be accessed at SGXNet and will also be made available on the Company's website at (www.foodempire.com).

The Proxy Form must be submitted to the Company in the following manner:

- if submitted personally or by post, be lodged at the office of the Company's Share Registrar, Boardroom Corporate & Advisory Services Pte. Ltd., at 1 Harbourfront Avenue #14-07, Keppel Bay Tower, Singapore 098632; or
- if submitted electronically, be submitted via email to the Company's Share Registrar at foodempire-agmegm2024@ boardroomlimited.com,

and in each case, must be lodged or received not less than 48 hours before the time fixed for the AGM.

- 3.3. A member can choose to appoint the Chairman of the AGM as his/her/its proxy.
- 3.4. A proxy need not be a member of the Company.

- 3.5. The Proxy Form must be signed by the appointor or his attorney duly authorised in writing. Where the Proxy Form is executed by a corporation, it must be either under its common seal or signed on its behalf by a duly authorised officer or attorney. Where the Proxy Form is signed on behalf of the appointor by an attorney, the power of attorney (or other authority) or a duly certified copy thereof must (failing previous registration with the Company), if the Proxy Form is submitted by post or sent personally, be lodged with the Proxy Form or, if the Proxy Form is submitted electronically by email, be emailed with the Proxy Form, failing which the Proxy Form may be treated as invalid.
- 3.6. The Company shall be entitled to reject the Proxy Form if it is incomplete, improperly completed or illegible, or where the true intentions of the appointor are not ascertainable from the instructions of the appointor specified in the Proxy Form (including any related attachment).
- 3.7. In the case of a member whose Shares are entered against his/her/its name in the Depository Register, the Company may reject any Proxy Form lodged if such member, being the appointor, is not shown to have Shares entered against his/her/its name in the Depository Register as at 72 hours before the time appointed for holding the AGM, as certified by The Central Depository (Pte) Limited to the Company.
- 3.8. Completion and return of the Proxy Form does not preclude a member from attending, speaking and voting at the AGM. The appointment of a proxy/proxies shall be deemed to be revoked if a member attends the AGM in person, and in such event, the Company reserves the right to refuse to admit any person or persons appointed under the instrument of proxy to the AGM.
- 3.9. CPF/SRS investors may:
 - (a) vote at the AGM if they are appointed as proxies by their respective CPF Agent Banks or SRS Operators and are advised to consult their respective CPF Agent Banks or SRS Operators if they require further information regarding their appointment as proxies; or
 - appoint the Chairman of the AGM as proxy to vote on their behalf at the AGM, in which case they should approach their respective CPF Agent Banks or SRS Operators to submit their votes by 5.00 p.m. on 8 April 2024.
- A corporation which is a member may authorise by resolution of its directors or other governing body such person as it thinks fit to act as its representative at the AGM, in accordance with Section 179 of the Companies Act 1967 of Singapore.

Personal data privacy:

By submitting an instrument appointing a proxy(ies) and/or representative(s) to attend, speak and vote at the AGM and/or any adjournment thereof, a member (i) consents to the collection, use and disclosure of the member's personal data by the Company (or its agents or service providers) for the purpose of the processing and administration by the Company (or its agents or service providers) of proxies and representatives appointed for the AGM (including any adjournment thereof) and the preparation and compilation of the attendance lists, minutes and other documents relating to the AGM (including any adjournment thereof), and in order for the Company (or its agents or service providers) to comply with any applicable laws, listing rules, take-over rules, regulations and/or guidelines (collectively, the "Purposes"), (ii) warrants that where the member discloses the personal data of the member's proxy(ies) and/or representative(s) to the Company (or its agents or service providers), the member has obtained the prior consent of such proxy(ies) and/or representative(s) for the collection, use and disclosure by the Company (or its agents or service providers) of the personal data of such proxy(ies) and/or representative(s) for the Purposes, and (iii) agrees that the member will indemnify the Company in respect of any penalties, liabilities, claims, demands, losses and damages as a result of the member's breach of warranty.

FOOD EMPIRE HOLDINGS LIMITED

(Company Registration No. 200001282G) (Incorporated In the Republic of Singapore)

PROXY FORM

I/We*, _

Name

Address

*and/or

Annual General Meeting ("AGM")

(Please see notes overleaf before completing this Form)

NRIC/Passport/Company Registration No.

and on any other matter arising at the AGM and at any adjournment thereof.

Dated this _____ day of _____ 2024

Signature (s) of Member(s) or Common Seal of Corporate Member

* To delete as appropriate

being a member/members* of Food Empire Holdings Limited (the "Company"), hereby appoint:

IMPORTANT:

- This AGM will be held in a wholly physical format. There will be no option for the members to
 participate virtually. Printed copies of the Notice of AGM, the Annual Report and this Proxy Form
 will be sent by post to members. These documents will also be published on the Company's website
 at (www.foodempire.com) and will also be made available on SGXNet.
- 2. Arrangements relating to the conduct of the AGM, including (a) attendance at the AGM in person; (b) voting at the AGM by (i) the members, including the CPF/SRS investors, themselves; or (ii) their duly appointed proxy/proxies or representatives, are set out in the Company's announcement dated 3 April 2024 titled "General Meetings to be held on 19 April 2024". The announcement may be accessed on the SGXNet and at the Company's website at the URL above.
- 3. Members who wish to exercise their voting rights at the AGM may: (a) vote at the AGM themselves; or (b) appoint a proxy/proxies or representatives to vote at the AGM on their behalf.
- 4. This Proxy Form is not valid for use by CPF/SRS investors and shall be ineffective for all intents and purposes if used or purported to be used by them.

_ (Name)

(Address)

No. of Shares

Proportion of Shareholdings

No. of Shares

Name		NRIC/Passport No.		Proportion of Shareholdings	
				No. of Shares	%
Add	ress				
our*	no person is named in the above boxes, the Chair behalf at the AGM of the Company to be convene evard, Singapore 039594 on Friday, 19 April 2024 a	d and held at ParkRoyal Collec	tion Marina Bay,		
	f direct my/our* proxy/proxies* to vote for or agated hereunder.	ainst, or to abstain from votir	ng on the resoluti	ion to be propose	ed at the AGM a
No.	Resolutions		For ⁽¹⁾	Against ⁽¹⁾	Abstain ⁽¹⁾
1	Adoption of Directors' Statement and Audited Fir year ended 31 December 2023	nancial Statements for the			
2	Proposed first and final dividend and special divi	dend			
3	Re-election of Mr Tan Cher Liang as a Director				
4	Re-election of Mr Ong Kian Min as a Director				
5	Re-election of Mr Adrian Chan Pengee as a Direc	tor			
6	Approval of Directors' fees amounting to S\$471,2	271.00			
7	Re-appointment of Ernst & Young LLP as Auditor	S			
8	Authority to issue shares				
9	Authority to issue shares under the Food Empire Share Option Scheme ("2012 Option Scheme")	Holdings Limited Employees'			
10	Authority to grant options and to issue shares und Limited Employees' Share Option Scheme 2022 ("2				
11	Authority to grant awards and to issue shares un Holdings Limited Performance Share Plan ("2022				

Voting will be conducted by poll. If you wish your proxy/proxies to cast all your votes "For" or "Against" or "Abstain" on the resolution to be proposed at the AGM, please tick "\" or a " X" within the box provided. Alternatively, please indicate the number of Shares "For" or "Against" or "Abstain" in the "For" or "Against" or "Abstain" box. In any other case, the proxy/proxies may vote or abstain as the proxy/proxies deem fit on the resolution to be proposed at the AGM if no voting instruction is specified,

Total number of Shares in:

(b) Register of Members

(a) CDP Register

NRIC/Passport No.

NOTES:

- 1. A member should insert the total number of Shares. If a member has Shares entered against his/her/its name in the Depository Register (as defined in Section 81SF of the Securities and Futures Act 2001 of Singapore), he/she/it should insert that number of Shares. If a member has Shares registered in his/her/its name in the Register of Members, he/she/it should insert that number of Shares. If a member has Shares entered against his/her/its name in the Depository Register and Shares registered in his/her/its name in the Register of Members, he/she/it should insert the aggregate number of Shares entered against his/her/its name in the Depository Register and registered in his/her/its name in the Register of Members. If no number is inserted, this Proxy Form shall be deemed to relate to all the Shares held by the member.
- 2. A member who wishes to appoint a proxy or proxies must complete the Proxy Form before submitting it in the manner set out below. This Proxy Form may be accessed at the SGXNet and will also be made available on the Company's website (www.foodempire.com).
- 3. A member who is not a relevant intermediary is entitled to appoint one or two proxies to attend, speak and vote at the AGM. Where such member appoints two proxies, the appointments shall be invalid unless he/she/it specifies the proportion of his/her/its shareholding concerned to be represented by each proxy in the Proxy Form.

A member who is a relevant intermediary is entitled to appoint more than two proxies to attend, speak and vote at the AGM, but each proxy must be appointed to exercise the rights attached to a different Share or Shares held by such member. Where such member appoints more than two proxies, the appointments shall be invalid unless the member specifies the number of Shares in relation to which each proxy has been appointed in the Proxy Form.

"Relevant intermediary" has the meaning ascribed to it in Section 181 of the Companies Act 1967 of Singapore.

- 4. The Proxy Form must be submitted to the Company in the following manner:
 - (a) if submitted personally or by post, be lodged at the office of the Company's Share Registrar, Boardroom Corporate & Advisory Services Pte. Ltd., at 1 Harbourfront Avenue #14-07, Keppel Bay Tower, Singapore 098632; or
 - (b) if submitted electronically, be submitted via email to the Company's Share Registrar at foodempire-agmegm2024@ boardroomlimited.com,

and in each case, must be lodged or received not less than 48 hours before the time fixed for the AGM.

- 5. A member can choose to appoint the Chairman of the AGM as his/her/its proxy.
- 6. A proxy need not be a member of the Company.
- 7. This Proxy Form must be signed by the appointor or his attorney duly authorised in writing. Where this Proxy Form is executed by a corporation, it must be either under its common seal or signed on its behalf by a duly authorised officer or attorney. Where this Proxy Form is signed on behalf of the appointor by an attorney, the power of attorney (or other authority) or a duly certified copy thereof must (failing previous registration with the Company), if this Proxy Form is submitted by post or sent personally, be lodged with this Proxy Form or, if this Proxy Form is submitted electronically by email, be emailed with this Proxy Form, failing which this Proxy Form may be treated as invalid.
- 8. A corporation which is a member may authorise by resolution of its directors or other governing body such person as it thinks fit to act as its representative at the AGM, in accordance with Section 179 of the Companies Act 1967 of Singapore.
- 9. Completion and return of this Proxy Form does not preclude a member from attending, speaking and voting at the AGM. The appointment of a proxy/proxies shall be deemed to be revoked if a member attends the AGM in person, and in such event, the Company reserves the right to refuse to admit any person or persons appointed under the instrument of proxy to the AGM.

Personal Data Privacy:

By submitting the instrument appointing a proxy or proxies, the member accepts and agrees to the personal data privacy terms set out in the Notice of AGM dated 3 April 2024.

General:

The Company shall be entitled to reject this Proxy Form if it is incomplete, improperly completed or illegible, or where the true intentions of the appointor are not ascertainable from the instructions of the appointor specified in the Proxy Form (including any related attachment). In addition, in the case of Shares entered in the Depository Register, the Company may reject any Proxy Form lodged if the member, being the appointor, is not shown to have Shares entered against his/her/its name in the Depository Register as at 72 hours before the time appointed for holding the AGM, as certified by The Central Depository (Pte) Limited to the Company.

CORPORATE INFORMATION D



BOARD OF DIRECTORS

Executive

Tan Wang Cheow (Executive Chairman)

Sudeep Nair (Group CEO and Executive Director)

Non-Executive

Tan Guek Ming (Non-Independent) Koh Yew Hiap (Non-Independent) Ong Kian Min (Non-Independent) Saw Meng Tee (Lead Independent) Tan Cher Liang (Independent) Adrian Chan Pengee (Independent)

AUDIT COMMITTEE

Saw Meng Tee (Chairman) Tan Guek Ming Koh Yew Hiap Tan Cher Liang Adrian Chan Pengee

NOMINATING COMMITTEE

Tan Cher Liang (Chairman) Tan Wang Cheow Ong Kian Min Saw Meng Tee Adrian Chan Pengee

REMUNERATION COMMITTEE

Adrian Chan Pengee (Chairman) Tan Guek Ming Koh Yew Hiap Saw Meng Tee Tan Cher Liang

COMPANY SECRETARY

Kevin Cho

REGISTERED OFFICE

1 Harbourfront Avenue, #14-07 **Keppel Bay Tower** Singapore 098632 Telephone number: (65) 6536 5355 Fax number : (65) 6536 1360

BUSINESS OFFICE

31 Harrison Road, #08-01 Food Empire Building Singapore 369649 Telephone number: (65) 6622 6900

Fax number: (65) 6744 8977

SHARE REGISTRAR

Boardroom Corporate & Advisory Services Pte. Ltd. 1 Harbourfront Avenue, #14-07 **Keppel Bay Tower** Singapore 098632 Telephone number: (65) 6536 5355 Fax number: (65) 6536 1360

AUDITORS

Ernst & Young LLP One Raffles Quay North Tower, Level 18 Singapore 048583

AUDIT PARTNER-IN-CHARGE

Lim Tze Yuen (w.e.f. the financial year ended 31 December 2022)

PRINCIPAL BANKERS

DBS Bank Limited Overseas-Chinese Banking Corporation Limited United Overseas Bank Limited



FOOD EMPIRE HOLDINGS LIMITED

31 Harrison Road, #08-01 Food Empire Building, Singapore 369649 T (65) 6622 6900 F (65) 6744 8977 www.foodempire.com

Want to see more?

Get customised latest news and updates.

Enter your email

Create account

Sign in

By submitting my information, I agree to the Privacy Policy and Terms of Service.

Food Empire News Now

Listen to the latest news: Food Empire achieves "Best Under A Billion" Award for a total of 3 times.

6:58